

All Major League Baseball trademarks and copyrights are used with permission of MLB Advanced Media, L.P. All rights reserved.











CONNECT WITH THE D-BACKS

401 East Jefferson St. Phoenix, Ariz. 85004 | 602.462.6500 @dbacks | @losdbacks















TABLE OF CONTENTS		
OWNERSHIP AND LEADERSHIP2-3	TEAM HISTORY & RECORDS119-148	
ORGANIZATION4-9	BASEBALL OPERATIONS149-158	
COACHING STAFF & SUPPORT STAFF15-25	ORGANIZATIONAL PLAYERS159-163	
PLAYERS26-118	MEDIA164-172	





Clubs, and related entities. All rights reserved.

The 2024 Arizona Diamondbacks Media Guide is produced by the D-backs Content & Communications Department with information gathered through March 18, 2023. Statistical information sourced from MLB, Elias Sports Bureau, TruMedia Networks, STATS LLC, Sports Reference, Baseball Savant and FanGraphs.

Content created by Casey Wilcox, Shane Philipps, Alex Arpiza and Kathleen Ritter. Photographs courtesy of Kelsey Grant, Sarah Sachs, Brooke Sutton, Cat Wofford, Taylor Jackson, Jennica Maes, Jordan Megenhardt, Monica Bradburn, Ryan McCarble, Barry Gossage, Mariana Patraca, Kevin Abele and Jill Weisleder. Cover design courtesy of Tristan Goldhammer and Zachary Alvarez. © 2024 Arizona Diamondbacks. Major League Baseball trademarks, service marks, and copyrights are proprietary to MLB, its





BASEBALL OPERATIONS

OWNERSHIP



E.G. (KEN) KENDRICK
Managing General Partner



MIKE CHIPMAN General Partner



JEFF ROYER General Partner

EXECUTIVE LEADERSHIP



DERRICK HALL President, CEO & General Partner



TOM HARRIS
Executive Vice President &
Chief Financial Officer



MIKE HAZEN
Executive Vice President &
General Manager



CULLEN MAXEY
Executive Vice President,
Business Operations &
Chief Revenue Officer

SENIOR VICE PRESIDENTS



JACI BROWN
Senior Vice President,
Content & Communications



DEBBIE CASTALDO
Senior Vice President,
Corporate & Community Impact



KENNY FARRELL Senior Vice President, Marketing & Analytics



STEVE MULLINS
Senior Vice President &
Corporate Partnerships,
Media & Events



AMIEL SAWDAYE
Senior Vice President &
Assistant General Manager



JOE WALSH
Senior Vice President,
People & Culture



BOB ZWEIG Senior Vice President, Chief Technology Officer

PLAYERS

MEDIA

VICE PRESIDENTS



CRAIG BRADLEY Vice President, Finance



MIKE DELLOSA Vice President, **Ticket Sales & Services**



MIKE FITZGERALD Vice President & **Assistant General Manager**



CÉSAR GERÓNIMO Vice President, **Latin American Scouting** & Player Development



SCOTT GEYER Vice President, Broadcasting



MICHAEL HILBURN Vice President, **Event Development & Operations**



JEFF JACOBS Vice President,

Project Management



CALEB JAY Vice President, **General Counsel**



JUNIOR NOBOA Vice President, **Latin Operations**



AMILYN PIERCE Vice President, **Government Affairs**



MIKE ROCK Vice President, Ballpark Operations



JOSH SIMON Vice President, **Ticket Operations**



ROB WEINHEIMER Vice President, **DBTV Productions &** Game Operations



CASEY WILCOX Vice President, Communications

SPECIAL ADVISORS & ASSIST



LUIS GONZALEZ Senior Advisor to the President, CEO & General Partner



RANDY JOHNSON **Special Assistant** to the President, CEO & **General Partner**



J.J. PUTZ Special Assistant to the President, CEO & **General Partner**



ERUBIEL DURAZO Special Advisor on Mexico to the President, CEO & **General Partner**

SPECIAL ASSISTANTS - BASEBALL OPER



JASON MCLEOD Special Assistant to the General Manager



CRAIG SHIPLEY Special Assistant to the General Manager



Special Assistant, Pitching Performance



DAN HAREN Special Assistant, **Pitching Strategist**

ARIZONA DIAMONDBACKS



MISSION STATEMENT

The mission of the Arizona Diamondbacks is to provide industry-leading entertainment in a clean, safe and familyfriendly environment and to make a positive impact on its fans and civic partners by focusing on team performance, fan experience, financial efficiency, workplace culture, and community contribution.

In doing so, the organization will consistently compete for championships, treat its customers to quality service and entertainment, invest in its product, employees and fans, and establish and maintain a position of leadership in the community.

OWNERSHIP & EXECUTIVE LEADERSHIP

E.G. (KEN) KENDRICK | Managing General Partner

MIKE CHIPMAN | General Partner JEFF ROYER | General Partner

DERRICK HALL | President, CEO & General Partner

TOM HARRIS | EVP & Chief Financial Officer MIKE HAZEN | EVP & General Manager

CULLEN MAXEY | EVP, Business Ops & Chief Revenue Officer

CIRCLE OF SUCCESS & B.U.I.L.D.

D-backs President, CEO & General Partner Derrick Hall introduced the "Circle of Success" and "BUILD" to emphasize and support both a strong corporate culture as well as internal framework for effective workplace decisionmaking. The D-backs put a strong emphasis on employee culture to show appreciation to all team employees, which can be seen in first Friday Luncheons, quarterly employee outings, President Roundtable Meetings, Leadership Academy and much more.



Focuses on performance, community, culture, financial efficiency and fan experience.



Values framework for effective decision-making as we continue to BUILD in everything we do: Belonging, Unified, Integrity, Longevity and Development.

ESTABLISHED

ESTABLISHED: March 9, 1995

STADIUM GROUNDBREAKING: Nov. 16, 1995

INAUGURAL SEASON: 1998

INAUGURAL GAME: March 31, 1998 vs. Rockies

CHAMPIONSHIPS & POSTSEASON

POSTSEASON: 1999, 2001, 2002, 2007, 2011, 2017, 2023

WORLD SERIES CHAMPIONS: 2001 NL CHAMPIONS: 2001, 2023

NL WEST CHAMPIONS: 1999, 2001, 2002, 2007, 2011

NL WILD CARD: 2017, 2023





RETIRED NUMBERS



JACKIE ROBINSON Retired April 15, 1997

LUIS GONZALEZ Retired Aug. 7, 2010

RANDY JOHNSON Retired Aug. 8, 2015


AWARDS













The Arizona Diamondbacks and the Arizona Diamondbacks Foundation, since being established in 1997, have raised and donated more than \$85 million in charitable contributions to the Arizona community.

The mission of the Arizona Diamondbacks Foundation is to support three main areas of need: homelessness, indigent healthcare and children's programs of all types, including education and youth baseball and softball field building and renovation, outreach programs and equipment. In addition, the Foundation has created strategic programs that address the needs of our community including veterans, police,

teachers, firefighters and first responders - just to name a few.

The Arizona Diamondbacks Foundation distributes funds through Program Grants, Ken Kendrick Grand Slam Awards, 'Diamonds Back' Field Building, Education Initiatives, Youth Baseball and Outreach programs, and strategic partnerships with key community partners and non-profit organizations.

The organization coined the phrase "D-backs Give Back" in 2012, a simple and concise phrase to explain the dedication and combined giving of the Arizona Diamondbacks and the Arizona Diamondbacks Foundation.

Notable annual charitable programs/events include:

- ♦ Evening on the Diamond Gala
- ♦ 50/50 Raffle
- ♦ D-backs Celebrity Golf Classic
- ♦ D-backs Race Against Cancer
- ◆ "Diamonds Back" Youth Field Building Program
- ♦ D-backs Nike RBI

- ♦ D-backs Authentics
- ♦ Chase Field Tour Program
- ♦ Mystery Ball & Online Auctions
- ♦ "Chase Your Dreams" Baseball Classic
- ♦ D-backs Give Back Youth Jersey Program
- ♦ D-backs Girls Play Ball Program
- ♦ Inter-Tribal Youth Baseball & Softball Tournament

D-BACKS FOR CHANGE



D-backs for Change seeks to level the playing field for our Team Players and community members by making an unequivocal commitment to improving organizational diversity, equity, and inclusion, and seeking to improve the lives of those who have been and continue to be disadvantaged as a result of systemic social injustice. The organization offers a variety of Team Player Resource Groups.

"BEST PLACES TO WORK" IN PHOENIX

- ♦ AZCentral's 2023 Top Workplaces
- ♦ 15-time recipient since 2007 by Phoenix Business Journal and BestCompaniesAZ
- ♦ Front Office Sports "Best Employers in Sports" (2019)
- ◆ AZBusiness Magazine & BestCompaniesAZ Most Admired Companies 10th Anniversary Spotlight Award (2019)
 ◆ BestCompaniesAZ Top 100 Companies (2017)
- Ranking Arizona's "Best Places to Work" [Top 3 small category (2015, '16, '17); No. 1 recipient [small category] (2015)
 AZBusiness Magazine Most Admired Companies (2011, '13-16, '18-19); Most Admired Companies Workplace Culture (2013); Most Admired Companies Leadership Excellence (2011)
- ♦ PHOENIX Magazine (2008)

NOTABLE HONORS

- ♦Allan H. Selig Award for Philanthropic Excellence Finalist (2022 & 2023)
- ◆Team Marketing Report's lowest Fan Cost Index in MLB for 15 consecutive years (2009-23)
- ♦ PETA Top 10 Vegan-Friendly Ballparks (2019)
- ◆ Arizona Foothills Magazine Best of Our Valley Best Sports Venue: Chase Field (2014, '19)
- ◆ Arizona Hispanic Chamber of Commerce Million Dollar Circle of Excellence (2014-19) and Corporation of the Year (2017)
- ◆Team Marketing Report MLB Lowest Fan Cost Index (2009-21).
- American Association for Access, Equity & Diversity Champion of Diversity Award (2017)
- ♦ Dominican Republic Sports & Education Academy Making a Difference in the Dominican Republic (2016)
- ◆ Jackie Robinson Most Valuable Diverse Business Partner (2016)
- ◆ Baseball Assistance Team Bobby Murcer Award (2012, '16)
- ♦ ONE Community Spotlight on Success (2015)
- ♦ Budweiser MLB Partner of the Year (2015)
- ♦ Forbes Best Organizations to Work for in Sports (2015)
- Stadium Journey Magazine Top Stadium Experiences of the Year (2015)
- Arizona Hispanic Chamber of Commerce Million Dollar Circle of Excellence (2014, '15, '16)

- ♦ Make-A-Wish Foundation Chris Greicius Award (2014)
- ◆AZCentral's Best Reader's Choice Best Fan Experience (2014)
- Phoenix Indian Center Leon Grant Spirit of the Community Award (2014)
- ◆ ESPN The Magazine Ultimate Standings rankings: 2015 (9th overall, 2nd in MLB); 2014 (30th overall; 3rd in Bang-for-Buck
- in MLB); 2013 (6th overall, 1st in MLB); 2012 (2nd in MLB)

 ◆ City of Phoenix Equal Opportunity Department Excellence Award (2013)
- ♦ Donate Life Arizona Outstanding Workplace Partner (2013)
- ◆ Arizona's Corporate Excellence (ACE) Community Impact Award (2013)
- Greater Phoenix Chamber of Commerce IMPACT Award -Community Champion (2013)
- ♦ Yahoo! Best Workplace in Sports (2012)
- ◆ Arizona Business Leadership Leadership Award (2012)
- ♦ United Nations NGO Positive Peace Award (2010)
- ♦ New Times Best of Phoenix Sports Franchise (2001)
- ♦ New Times Best of Phoenix Professional Sports Team (1999, 2000, '03)
- ◆ DREAMR Outstanding Organization of the Year (1999, 2011)
- ◆Downtown Phoenix Partnership DREAMR Outstanding Project of the Year (1998)



STADIUM FACTS & FIGURES

NAME Bank One Ballpark

March 31, 1998-Sept. 22, 2005

Chase Field

Sept. 23, 2005-present

ARCHITECT Ellerbe Becket

MANAGING CONTRACTOR **Huber Hunt & Nichols** GROUNDBREAKING Nov. 16, 1995

FIRST OFFICIAL GAME March 31, 1998 vs. Rockies

CONSTRUCTION DURATION 28 months CONSTRUCTION COSTS \$354 million

> 401 E. Jefferson St., Phoenix, Ariz. 85004

MAJOR CROSS STREETS North/South: Jefferson St.,

> South: Lincoln St., East: 7th St.

West: 4th St. 48,330

CAPACITY

PHYSICAL ADDRESS

STADIUM LIGHTS (UPGRADED IN 2024)

During the 2023-24 offseason, all field lights were replaced by Musco Sports Lighting with 482 new energy-efficient LED lights (48 of which are colored lights):

- on/off lights and energy consumption is reduced by 50 percent.
- Improved Broadcast Quality as the system's superior light quality meets MLB standards and improves HD broadcast quality.
- Enhanced Stadium Entertainment Experience with custom-designed light shows and color-changing technology to deliver a cutting-edge experience.
- Minimized Glare and Spill Light due to patented fixture visoring.

STADIUM AUDIO (UPGRADED IN 2024)

During the 2023-24 offseason, Chase Field renovated the stadium audio system with 54 industry-leading loudspeakers, LIFEGUARDS: Staffed by 2 lifequards Integration (CGI):

- •18 full-range Cohesion CO12 speakers per side.
- 9 additional full-range Cohesion CO12 side array speakers per side.
- Microphones installed to collect the sounds of home plate.
- Significant upgrads to control system, switches and amplifiers.

DBTV, LED RIBBON DISPLAY & LINEUP BOARDS

DBTV: 136-feet-by-46-feet high-definition LED video board installed in 2008 by Daktronics (Brookings, S.D.).

- Capable of displaying 2 high-def 16:9 images side by side.
- Has 880 native lines of resolution.
- Provides video in up to 4.4 trillion colors.
- 8 times bigger than previous JumboTron.

LED RIBBON DISPLAY: 1,119-feet long LED ribbon display on second deck facade...installed in 2006 by Daktronics (Brookings, S.D.).

LINEUP BOARDS: 720x480 lineup boards installed in 2011.

HEIGHT: 255-feet at highest point, 185-feet at lowest point. WEIGHT: 9-million lbs. of structural steel.

CABLE: Has 4 miles of cable strung through a pulley system.

SPECIFICATIONS: Operates with similar technology as draw LOCATIONS: Encompasses Talking Stick Resort Arena, Chase bridges and overhead traveling cranes...opens from the Field and the Phoenix Convention Center, from 1st Avenue middle so the 2 segments of the roof open or close either in to 7th Street and Washington to Jackson Street. unison or independently.

OWNERSHIP & OPERATIONS

OWNER: Maricopa County Stadium District

OPERATION OF BASEBALL EVENTS: Arizona Diamondbacks

OPERATION OF NON-BASEBALL EVENTS: Arizona Diamondbacks Events & Entertainment (ADEE)

FIELD SURFACE & DIMENSIONS

PLAYING SURFACE Shaw Sports Turf B1K

In 2019, the D-backs transitioned from natural grass to Shaw Sports Turf B1K, featuring a hybrid polyethylene fiber system comprised of Shaw's high performance slit film and a Geofill infill made from highly renewable, environmentally-friendly, natural materials.

FIELD DIMENSIONS

LF: 330' CF: 407' RF: 335' L-CF: 368' R-CF: 376'

OUTFIELD WALL HEIGHT LF: 7'6" CF: 25'

RF: 7'6" 66' wide by 27'6" tall

BATTERS EYE

AIR CONDITIONING **DISTRICT COOLING SYSTEM:** Air conditioned using the Northwinds

"district cooling system," which was designed to cool down the highly populated facilities in Downtown Phoenix in 2001. • Reduced energy consumption and environmental impact with instant **COOLING TIME**: System cools the ballpark in less time than the prior air conditioning system did, which allows for the roof to remain open longer during the day time.

FIRST IN MLB: First MLB stadium with a pool, features hot tub.

POOL DECK: 1,288 sq. ft. POOL/SPA: 460 sq. ft.

CAPACITY: 8,500 gallons of water

DEPTH: 3-to-5 feet

DISTANCE FROM HOME PLATE: 415 feet from home plate

manufactured in Pennsylvania and installed by Clair Global FIRST HOME RUN BALL TO LAND IN POOL (ON THE FLY): Cubs' Mark Grace on May 12, 1998.

COMMONWEALTH INSURANCE TERRACE PREMIUM SEATING

Premium seating in sections 126-127 puts fans in a perfect spot to take in all the action. The section includes 14 fourtops and 2 two-tops with luxury black mesh rolling chairs, in-seat services, personal televisions at each table and access to the BMW Lounge behind home plate.

LEGENDS ENTERTAINMENT DISTRICT

FIRST-OF-ITS-KIND: Established in 2010, this joint venture between the D-backs and Phoenix Suns was a first-of-itskind marketing opportunity between 2 professional sports organizations aimed at revitalizing downtown Phoenix, creating an energetic backdrop and connecting an area that hosts more than 8-million visitors at more than 700 events

DIMENSIONS & FORMATS: 50,000 plus square foot blend of digital signage, custom large format signs and super graphic static signage...includes more than 6,100 square feet of full-motion LED digital technology, provided by Panasonic...runs 18 hours a day, 365 days a year.

BASEBALL OPERATIONS

SALT RIVER FIELDS AT TALKING STICK

"TWO TRIBES, TWO TEAMS, ONE HOME" The Arizona Diamondbacks, Colorado Rockies and the Salt River Pima-Maricopa Indian Community's awardwinning Salt River Fields at Talking Stick is the first professional sports facility built on Indian land and has



earned a plethora of certifications and honors, most notably: ◆ Certificate of Excellence by TripAdvisor

◆ LEED Gold Certified — US Green Building Council

- "Best Place to See a Spring Training Game" by Phoenix New \(\Delta ''No. 1 Spring Training Facility" by Concierges Magazine
- ♦ "Best Spring Training Facility" by Arizona Foothills Magazine
- ◆ "Most Challenging Project" by AZRE Red Awards
- ♦ "Sports Facility of the Year" finalist by Sports Business Journal
- ◆ "Best Live Music Venue" by AZCentral's Best
- ◆ "Spring Training Ballpark of the Decade" by Baseball Digest ('19)

STADIUM FACTS & FIGURES

GROUNDBREAKING: Nov. 16, 2009

Feb. 26, 2011 vs. Rockies FIRST OFFICIAL GAME: ARCHITECT: **HKS Sports & Entertainment** GENERAL CONTRACTOR: M.A. Mortenson Construction

PHYSICAL ADDRESS: 7555 N. Pima Rd., Scottsdale, AZ 85258 7,000-11,000 bowl; 4,000 lawn CAPACITY: FACILITY: Main Stadium, 12 practice fields

GENERAL CONTRACTOR: M.A. Mortenson Construction (Truist Park/Atlanta, Target Field/Minneapolis, Coors Field/Denver). HOURS: 2+ million staff hours from Nov. 2009-Feb. 2011, the largest sports project in the Southwest during that period. COMMUNITY VENDORS: Many community members were employed as 15 American Indian-owned construction vendors were used.

STADIUM NAME

SALT RIVER: Refers to the Salt River Indian Community.

FIELDS: Refers to the 12 practice fields and Community's rich agricultural history.

TALKING STICK: Refers to the traditional Pima calendar on which carvers recorded historical events/milestones.

CULTURES: Pima and Maricopa cultures are featured through language, story and architectural design at facility.

MOUNTAIN VIEWS

NORTH: McDowell Mountains

EAST: Red Mountain...beyond Red Mountain rise the sacred Four Peaks and Superstition Mountains.

WEST: Camelback Mountain

LOGO

DESIGNER: Royce Manuel, a Pima artist and calendar stick carver.

CONCEPT: Incorporates a rattlesnake (D-backs) and a mountain (Rockies)...emphasizes the surrounding scenic mountain ranges and illustrates the role of the rattlesnake in southwestern Native American legends.

FINAL GRAPHIC: Manuel's concept was refined by FocusEGd, which developed the final graphic image.

BANNER SPORTS MEDICINE PERFORMANCE CENTER

PARTNERSHIP: In 2020, in conjunction with a partnership with Banner Health, Arizona's largest employer and health system, the D-backs' team-specific facilities were renamed the Banner Sports Medicine Performance Center.

STADIUM FEATURES

SHADING: Approximately 85 percent of the 7,000 available bowl seats will be shaded as games progress.

SCOREBOARD: 1,150-square foot, 24 x 48-foot high-definition video scoreboard that features LED technology.

FIELD SURFACE, DIMENSIONS & IRRIGATION

PLAYING SURFACE (GRASS): Natural (Tifway 419 Bermuda) FIELD DIMENSIONS: LF: 345' CF: 410' RF: 345' LCF: 390' RCF: 390'

INSTALLATION: 2-million square feet of Tifway 419 sod was planted offsite at a sod farm in Eloy, Ariz., during summer 2009 then installed on the practice fields in June 2010 LAKE: 3-acre man-made lake at the facility is used for irriga-

B1K: Shaw Sports Turf "B1K" synthetic grass was installed on 2 D-backs fields prior to 2019 Spring Training.

DESIGN & CONSTRUCTION

tion of all of the practice fields.

DESIGN/CONSTRUCTION: HKS Sports & Entertainment (SoFi Stadium in Los Angeles, AT&T Stadium in Dallas, Lucas Oil Stadium in Indianapolis and Miller Park in Milwaukee).

LEED GOLD CERTIFICATION FOR NEW CONSTRUCTION

LEED GOLD-CERTIFIED: Was the first LEED Gold-certified sports venue of its kind in the country.

SUSTAINABLE ELEMENTS: Sustainable project elements include: stadium positioned to provide maximum shade; using native vegetation; minimizing stormwater runoff; maximizing the amount of fresh air brought in through its HVAC systems; grass-covered parking lots, rather than asphalt, double as playing fields for the community when not in use.

IN MLB: No. 1 in Spring Training total attendance since 2011 **SELLOUTS:** Sold out 161 games in 13 seasons through 2023 RECORD GAME ATTENDANCE: 14.035 on March 16, 2019 vs. Cubs **RECORD SPRING TRAINING COMPLEX ATTENDANCE:** 369,393 in 2012


NOTABLE EVENTS

ATTENDANCE

- ♦ Home to Arizona Fall League's Salt River Rafters...AFL Rising Stars Game (2012) & Fall Stars Game (2012, '14-'15, '17, '19, '21).
- ♦ 2023 and 2024 MLB Desert Invitational Tournament: Has hosted teams including Grand Canyon, Arizona, USC, Ohio State, Tennessee, Michigan, UCSD, BYU and Fresno State.
- ♦ "Enchant Holiday Experience at SRF", with over 180,000 attendees during the 2022-'23 holiday seasons.
- ♦ MLB4 College Baseball Tournament: 2022 (UC Berkeley, San Diego State, TCU and University of Houston); 2020 (Vanderbilt, Michigan, UConn and Cal Poly San Luis Obispo); 2019 (Vanderbilt, Virginia, Cal St. Fullerton and
- ♦ International Spring Trainings: 2018-19 (Hokkaido Nippon-Ham Fighters - NPB); 2016 (Kia Tigers - KBO)
- ♦ Evening on the Diamond (2017).
- ♦ Annual Native American Baseball Invitational Tournament & Nike N7 Clinic.
- ◆ Jr. RBI Classic & MLB All-Star Game Fantasy Camp (2011)
- ♦ World Baseball Classic: Team USA's workouts (2013, '17), Team Mexico workouts (2023)
- ◆Concerts: Wilco, Tim McGraw, Blake Shelton, Miranda Lambert, Darius Rucker, Roger Clyne, Brantley Gilbert, Dustin Lynch, Wilco and Phillip Phillips.
- ♦ Featured in HBO's "Ferrell Takes the Field" (2015), and Travel Channel's "xyz" and "Time Traveling with Brian Unger" (2015).

USS ARIZONA MEMORIAL

- ♦ The USS Arizona Memorial Gardens honors the brave US forces who were aboard the USS Arizona during the attack on Pearl Harbor, December 7, 1941.
- ♦ The memorial is a to-scale outline of the USS Arizona ship that jets out into the lake and features more than 1,500 columns representing members who served on the ship at the time of the attack.





ARIZONA DIAMONDBACKS EVENTS & ENTERTAINMENT (ADEE)



Arizona Diamondbacks Events & Entertainment (ADEE), formed in 2018, is a full-service entity that books all non-baseball events at Chase Field, allowing the venue to host unique events 365 days a year.

NOTABLE EVENTS HOSTED

- ♦ Make-A-Wish Arizona Wish Ball (2024)
- ♦2023 Concerts: Billy Joel and Stevie Nicks on Dec. 8, P!NK on Oct. 9, Morgan Wallen One Night At A Time, July 19-20
- ♦2023 MLB Draft Combine
- ♦ Perfect Game All-American Classic (2022, '23)
- ◆2022 Concerts: Zac Brown Band on Nov. 19, Elton John "Farewell Tour" on Nov. 11 & 12, Bad Bunny on Sept. 28
- ♦ World Baseball Classic Opening Rounds (2006, '13, '22)
- ♦Sun Devil Duals wrestling event on Jan. 11, 2020
- ♦Topgolf Live! on Dec. 12-15, 2019
- ♦Drone Racing League on Sept. 8, 2019
- ♦Billy Joel on March 9, 2019
- ♦WWE Royal Rumble on Jan. 27, 2019
- ♦ Major League Baseball All-Star Game (2011)
- ♦ Major League Baseball Diversity Summit (2016)
- ♦ NCAA College Football Bowl Games: Guaranteed Rate Bowl (2021-23), Cheez-It Bowl (2018-19); Cactus Bowl (2016-17); Insight Bowl (2000-05)
- ♦ College Graduations: ASU (2016, '18), GCU (2010, '11, '22), University of Phoenix (2021-24)
- ♦International soccer matches (2000, '02, '03, '05, '12, '16)
- ◆Professional Bull Riders Built Ford Tough Series (2006)
- ♦ First-ever outdoor college basketball game (Dec. 27, 2000; between Arizona State and the University of Tennessee women's teams)





CLASSIC OFF-WHITE UNIFORM

REMINISCENT OF THE TEAM'S ORIGINAL 1998 UNIFORM.



TEAL

FAN-FAVORITE TEAL RETURNS PROVIDING A UNIQUE AND VIBRANT POP ON THIS YEAR'S UNIFORMS.




"DIAMONDBACKS" WORDMARK

THE "DIAMONDBACKS" WORDMARK RETURNS IN ITS FULL FORM ON THE SEDONA RED ALTERNATE UNIFORM.



"D-SNAKE" LOGO CAP

THE RETURN OF THE BOLD AND EDGY THROWBACK "D-SNAKE" LOGO, A FAMILIAR MARK FROM OUR RICH HISTORY.



BASEBALL OPERATIONS

A NEW AGE OF DIAMONDBACKS BASEBALL

A new age of Diamondbacks Baseball was introduced for the 2024 season with 4 fresh uniform designs, featuring Sedona Red and fan favorite, Teal, as primary colors, the return of the Off-White color scheme for the Home Uniform, the original "D" logo and the "Diamondbacks" wordmark.



HOME WHITE

The Home Uniforms are adorned in a traditional, classic Off-White color, reminiscent of the team's original 1998 uniform, and featuring baseball piping. It features the return of the "A" logo in Sedona Red with a Teal outline and a snakehead on the sleeve. The off-white jersey will be worn with off-white pants. A Sedona Red cap with a Black brim featuring the Sedona Red "A" logo with Teal outline or a Black cap with a Black brim featuring the Sedona Red "A" logo with Teal outline will be paired with this uniform.




BLACK ALTERNATE

A mainstay since day one, this new Black Alternate uniform features unique and vibrant Teal piping and a Sedona Red "A" logo outlined in Teal on the left side of the chest. The snakehead is featured on the sleeve. This uniform is worn with Off-White or Road Gray pants and a Black cap with the "A" logo.



ROAD GRAY

The Road Gray uniform displays the arched Sedona Red "Arizona" wordmark with Teal outline front and center, and the snakehead on the sleeve. This uniform is worn with Gray pants. A Black cap with Sedona Red brim features the return of the bold and edgy throwback "D" logo, a familiar mark from our rich history.



SEDONA RED ALTERNATE

The "Diamondbacks" wordmark returns on the Sedona Red Alternate Uniform. The Black wordmark is outlined in Teal, with the snakehead featured on the sleeve. The sleeves and neckline feature Teal and Black braiding and each player's number is featured in Teal on the front. This jersey is worn with Gray or Off-White pants and the Black "D" logo cap or an All-Sedona Red cap with the throwback "D" logo.

AVNET JERSEY PATCH



In February 2023, the Arizona Diamondbacks entered a multi-year partnership with Avnet to include the company's "A" and name on the sleeve of the D-backs' jerseys as well as a strong community partnership element, becoming the third MLB team to secure a jersey patch partner since the program started on April 1, 2022.

This collaboration brings together two Arizona-based organizations that share a commitment to creating a best-in-class experience for customers, partners, fans, and their employees as well as an equal dedication to the communities they serve. A significant part of the relationship brings together two organizations committed to making investments in Arizona's youth through STEM education programs throughout the state.

"It was natural for us to partner with the Arizona Diamondbacks, a home-grown team that is as dedicated to Arizona and its communities as we are," said Avnet CEO Phil Gallagher. "As a global company, we're dedicated to serving the communities in which our employees live, work and play, and we are excited to support the team's work on and off the field while collaborating to make a difference in our community."

"We are excited to partner with locally-based Avnet primarily because of our aligned values that include a real commitment to our employees and our fans as well as a dedication to making a difference in the great state of Arizona through our community support and investments," said D-backs President & CEO Derrick Hall. "For more than a century, Avnet has been a home to good people who show up to make a difference in people's lives through their products and services and community commitment. I look forward to making a larger impact in this state now that we are partnering with one of Arizona's hidden treasures, Avnet."















Derrick Hall and Oscar Soria presenting the 2023 class of D-backs Avnet STEM scholarships, in partnership with St. Vincent de Paul.

ABOUT AVNET

Avnet, a leading global technology distributor and solutions provider headquartered in Arizona, serves as an exclusive partner of the Arizona Diamondbacks. Avnet prides itself on being an Arizona-based company that serves +1 million customers in over 140 countries through its more than 15,000 employees across the globe—1,300 of which call the Grand Canyon State home.

NL WILD CARD CHAMPIONS

1998-2022: 25 YEARS OF DIAMONDBACKS BASEBALL





MOST POSITIVE TEAM IN THE WORLD (First professional team to win the award for community impact.)



FAWTSY



from the team's first-of-its-kind Dominican Republic Academy educational program since 2015





PERFECT GAME MAY 18, 2004 **EDWIN JACKSON** NO-HITTER

JUNE 25, 2010 TYLER GILBERT NO-HITTER AUGUST 14, 2021

FOUNDING PARTNERS





CHASE 6















On Aug. 12, 2023, nearly 60 D-backs alumni returned for the weekend-long 25th Anniversary Celebration including Jay Bell, Josh Collmenter, David Dellucci, Erubiel Durazo, Luis Gonzalez, Mark Grace, Dan Haren, David Hernandez, Randy Johnson, Miguel Montero, Gerardo Parra, JJ Putz, Ryan Roberts, Curt Schilling, Greg Swindell, Chad Tracy, Tony Womack and Brad Ziegler.





Greg Schulte (the Gub-nuh), who retired following the 2023 season after 26 years with the team, threw out the ceremonial first pitch. Schulte stepped into the radio booth during the team's inaugural 1998 season and covered all 26 seasons with the D-backs.





TOREY LOVULLO

Full Name: Salvatore Anthony Lovullo (luh-VEL-oh)

MANAGER

FORMER POS.	D-BACKS HIRE DATE	MLB COACHING EXP.
INF	NOV. 4, 2016	13 YEARS

JULY 25, 1965
SANTA MONICA, CALIF.

RESIDES
SCOTTSDALE, ARIZ.

SCHOOL MONTCLAIR COLLEGE PREP

MANAGER & COACHING CAREER

- Is in his eighth season as the D-backs' manager (495-537; .480) and his 24th in a managerial or coaching capacity in professional baseball.
- On Nov. 8, 2023, his contract was extended through the 2026 season after leading Arizona to its second pennant in franchise history and first since 2001.
- Managed his 1,000th MLB game on Aug. 26, 2023 to become the 13th active manager to reach the feat and 142nd overall in Major League Baseball.
- Became the winningest manager in D-backs' franchise history with his 354th win on May 10, 2022 vs. Marlins, surpassing Kirk Gibson (353, 2010-14).
- Honored with the Tommy Lasorda Managerial Achievement Award in 2019.
- Named the 2017 BBWAA NL Manager of the Year, the third D-backs manager to earn the honor, joining Bob Melvin (2007) and Kirk Gibson (2011).
- Was the seventh person to garner the honor in his first season as a manager: Hal Lanier in 1986 (Astros), Dusty Baker in 1993 (Giants), Joe Girardi in 2006 (Marlins), Matt Williams in 2014 (Nationals), Jeff Banister in 2015 (Rangers) and Dave Roberts in 2016 (Dodgers).
- Spent 4 seasons (2013-16) in the Red Sox organization as the bench coach under John Farrell...was the first base coach on Farrell's staff with the Blue Javs from 2011-12.
- Acted as Boston's interim manager for 48 games from Aug. 14, 2015-EOS while Farrell was on medical leave...guided the Red Sox to a 28-20 record.

HECKUVA RUN

- With a loss on Opening Day 2019, he had a losing record (0-1) for the first time in his career.
- His 324-game streak at or above .500 was the fourth-longest such streak by a Major League manager to start their career.

[SOURCE: ELIAS SPORTS	BURE	AU]
Lou Piniella (1986-91)		583
Frank Chance (1905-09)*		526
Tommy Lasorda (1976-78)*	328	3
Torey Lovullo (2017-19)	324	
* indicates Hall of Fame		

GAMES AT .500+ TO START CAREER



Was presented a 2018 Rocky Mountain Emmy Award from FOX Sports Arizona after the network was honored with the award for his contributions while wearing a microphone in-game during a walk-off win

on June 27, 2017 vs. Cardinals.

HOW IT HAPPENED

- Named the club's eighth manager on Nov. 4, 2016.
- Met D-backs General Manager Mike Hazen, who was an intern in Cleveland's baseball operations department, in 2001 at Spring Training when he was the Indians' Roving Coordinator...the duo also worked together in Boston from 2013-16.

• Guided the D-backs to a second-place finish in the NL West (93-69), and a Wild Card win over the Rockies.

• His 93 wins were the most by an Arizona manager in his first 162 games, 1 more than Bob Brenly's 92 in 2001, and were 24 more than their total of 69 in 2016, the second-largest win difference in the Majors behind the Twins (26), and fourth-best increase in franchise history.

 A basketball enthusiast, he shoots around almost every morning at his house...on the road, he organizes games for the coaching and support staff, which has included visits to: Marquette University, University of Kansas, UCLA, Minnesota Timberwolves, Brooklyn Nets and Houston Rockets.



 Served as the assistant basketball coach for his son, Connor's, high school basketball team at New Way Academy in Phoenix for the 2018-19 season.

	CLE	20	001
	CLE	200	2-09
	79-60 (.568)	1 ST
	73-66 (.525)	1 st
	88-50 (.638)	1 st
	84-58 (.598)	1 st
	73-68 (.518)	3 RD
	75-67 (.528)	3 RD
	66-77 (.462)	5™
)	57-85 (.401)	4 TH
	BOS	20)10
A)	66-78 (.458)	4 [™]
	TOR	201	1-12
	BOS	201	3-16
	AZ	20	17-
	93-69 (.	574)	2 ND
8	32-80 (.	506)	3 RD
8	35-77 (.	525)	2 ND
2	25-35 (.	417)	5 TH
	52-110	(.321)	5 TH
	74-88 (.	457)	4 TH
	34-78 (.	519)	2 ND
		79-60 (73-66 (88-50 (84-58 (73-68 (73-68 (73-68 () 73-67 (66-77 () 57-85 (75-87 (80S A) 66-78 (80S AZ 93-69 (82-80 (85-77 (25-35 (74-88 () 74-88 (BOS 20 A) 66-78 (.458) TOR 201 BOS 201

MANAGER IN FRANCHISE HISTORY		
TOREY LOVULLO	495	
KIRK GIBSON	353	
BOB MELVIN 337		
FEWEST GAMES TO 300 WINS BY A		

D-BACKS MANAGER		
BOB BRENLY 549		
TOREY LOVULLO	574	

TOREY LOVULLO 574

BOB MELVIN 595



Torey Lovullo receives a Gatorade shower following his franchise-high 354th win on May 10, 2022.

EMPLOYEE OF THE MONTH

Named the organization's Employee of the Month for August 2019 in recognition for his efforts off the field, including his support of the communications, corporate partnerships, ticketing and community affairs departments.

D-BACKS MANAGERIAL RECORDS		
BUCK SHOWALTER	1998-2000	250-236 (.514)
BOB BRENLY	2001-04	303-262 (.536)
AL PEDRIQUE (INTERIM)	2004	22-61 (.265)
BOB MELVIN	2005-09	337-340 (.498)
A.J. HINCH	2009-10	89-123 (.420)
KIRK GIBSON	2010-14	353-375 (.485)
ALAN TRAMMELL (INTERIM)	2014	1-2 (.333)
CHIP HALE	2015-16	148-176 (.457)
TOREY LOVULLO	2017-	495-537 (.480)

'SPARK'ING A CAREER

Cites Hall of Fame former Tigers manager Sparky Anderson as the biggest influence on his managerial career:

"...one of the things Sparky taught me from Day 1: Your family, your parents are the people that are going to be around to support you, they need to love you the most," Lovullo told the Detroit Free Press. "My thoughts and strategies of how I get to know the players on that level first...Having conversations beyond the game and asking about parents, children, understanding how important families are."

DOWN ON THE FARM

- Owned a 661-609 (.520) record in 9 seasons as a Minor League manager in the Indians (2002-09) and Red Sox (2010) systems...guided his clubs to 4 Postseason appearances and 2 league championships.
- Earned both Baseball America Double-A and Eastern League Manager of the Year honors after leading Akron to the EL Championship in 2005...named Carolina League Manager of the Year in 2004 after leading his club to the title.

PLAYING CAREER

Played in 303 games over 8 Major League seasons with the Tigers (1988-89), Yankees (1991), Angels (1993), Mariners (1994), A's (1996), Indians (1998) and Phillies (1999), he hit .224 with 15 homers and 60 RBI...concluded career with a season in Japan for the Yakult Swallows in 2000...selected by Detroit in the fifth round of the 1987 draft.

WHAT'S IN A NUMBER?

As a Minor League manager from 2002-10, wore jersey No. 11 to honor Sparky Anderson, his first Major League manager...has worn No. 17 since joining the Red Sox in 2013, a reference to his wife's birthday (Dec. 17).

LET'S GO BUFF-A-LO

- Was inducted into the Buffalo Baseball Hall of Fame on July 20, 2003.
- Played for the Buffalo Bisons for 3 seasons (1995, '97-98).
- · Helped lead the 1997 club to an American Association title and was named Most Valuable Player of the Championship Series...won the Frank J. "Fremo" Vallone Community Service Award in each of his 3 seasons.
- Also managed the Bisons from 2006-08, going 214-212 (.502) in 3 seasons.

U-C-L-A...UCLA, FIGHT, FIGHT,

- Is a 1987 graduate of the University of California, Los Angeles...inducted into the UCLA Athletics Hall of Fame in
- Was the first 2-time Pac-10 Player of the Year (1986-87).
- Has a photo of John Wooden's "Pyramid of Success" hanging in his office.

PERSONAL

- Married to Kristen...has 3 children: Nick, Taylor and Connor...Nick was an infielder in the Red Sox' system from 2016-19 and is manager for High-A South Bend Cubs.
- Graduated in 1983 from Montclair College Prepatory in Van Nuys, Calif.
- His late father, Sam, was a producer on "Hee-Haw"...he later authored "Life in the Kornfield, My 25 Years at Hee-Haw."
- Participated in the Waste Management Open Pro-Am in 2019 and 2020.



Torey Lovullo with D-backs Managing General Partner, Ken Kendrick, and



Torey Lovullo with the NL Championship Trophy

ORGANIZATION



JEFF BANISTER

BENCH COACH

FORMER POS.	D-BACKS HIRE DATE	MLB COACHING EXP.
C/INF	NOV. 1, 2021	15 YEARS

DOB JAN. 15, 1964 WEATHERFORD, OKLA. RESIDES KELLER, TEXAS SCHOOL LaMARQUE H.S. LEE COLLEGE UNIVERSITY OF HOUSTON

MANAGERIAL CAREER

- Managed the Rangers from 2015-18, going 325-313 (.509)...won 2 American League West division titles (2015-16).
- Was the fourth manager to win a division crown in each of his first 2 seasons (since division play in 1994).
- Named the 2015 AL Manager of the Year after going 88-74 (.543) and posting a 21-game improvement from 2014 (67-95)...was the first AL manager to win the award with no previous Major League managerial experience.
- Finished second in the 2016 Manager of the Year voting after guiding the Rangers to a 95-67 record.
- Combined to go 299-330 (.475) in 5 seasons as a Minor League manager in the Pirates' system (1994-98).

COACHING CAREER

- Is in his third season as the D-backs' Bench Coach.
- Worked in a variety of positions with the Pirates from 1993-2014, '19-20, including Bench Coach from 2010-14 and Special Assistant from 2019-20.
- · Named the Pirates' interim bench coach on Aug. 8, 2010 and was officially named to the role on Nov. 24...spent 8 years (2003-10) as Pittsburgh's Minor League Field Coordinator after serving as the Pirates' Field Coordinator (1999-2002).
- Was a player/coach with Double-A Carolina in 1993.
- Singled in his lone Major League plate [appearance as a pinch hitter with the Pirates on July 23, 1992 vs. Braves.
- Pinch hit for D-backs Minor League Pitching Coach Doug Drabek.
- Missed the following season (1993) due to right elbow surgery.

FAMILIAR FACE

Worked closely with Mike Fitzgerald, D-backs vice president, research & development & assistant GM, with the Pirates from 2012-14.

"Once we gathered numbers, it came back to 'How do you translate it to players'?" Banister said. "The answer is you keep it simple."



Spent the year as director of player development with the University of Northern Colorado baseball program.



PLAYING CAREER

- Hit .247 with 37 home runs and 204 RBI in 515 Minor League games in the Pirates' organization from 1986-93.
- Selected by Pittsburgh in the 25th round of the 1986 draft.
- Battled bone cancer and osteomyelitis (an infection of the bone or bone marrow) starting as a sophomore in high school and lasting throughout his professional career.
- Originally injured his left ankle while playing baseball, and during an examination of his slow healing injury, he was diagnosed with bone cancer.
- An infection of his left leg led to the development of osteomyelitis, which spread from his ankle to just below his knee and nearly led to having his leg amputated.
- Underwent a total of 7 operations on his left ankle and leg in 1980.
- SCAN ME
- Broke 3 vertebrae in his neck in a home plate collision at Lee College in 1983 and was paralyzed from the neck down for 10 days.
- Was not scheduled to play and was inserted when a Yankees' scout told his coach he hoped to see Banister catch.
- Doctors said he may never walk again and underwent 3 surgeries on his back and learned to walk again during the 1984 season.
- Entered the hospital weighing 225 lbs. and was discharged at 139.
- Recovered from the injury and was named a 1985 Junior College All-American and then transferred to the University of Houston.

PERSONAL

- Married to Karen...has 2 children: Alexandra and Jacob.
- · Son, Jacob, is an assistant baseball coach at Northern Colorado University.
- Was the first recipient of the Gilda Radner Courage Award (1991-92)...received the "Pride of the Pirates" award in 2011.

WHAT'S IN A NICKNAME

Nickname is the "Banny Rooster," a reference to Bantam roosters, who are known to be scrappy, despite their small size.

"I was a little, small, scrappy guy that had to kind of work his way around the neighborhood from time to time." Banister said.

 Has a tattoo on his left forearm commemorating his father, who died from a heart attack in 1998.



• The tattoo is a cross with the date on which his father passed away.



DAN CARLSON

ASST. PITCHING COACH/MILB PITCHING COORD.

FORMER POS.	D-BACKS HIRE DATE	MLB COACHING EXP.
RHP	NOV. 1, 2001	2 YEARS



COACHING CAREER

- Is in his 23rd season with the D-backs' organization and third as assistant Major League pitching coach/Minor League pitching coordinator.
- Spent the previous 8 seasons as the club's Minor League pitching coordinator (2014-21).
- Served as a pitching coach in Arizona's farm system from 2002-13.

PLAYING CAREER

- Made 23 appearances over parts of 4 Major League seasons with the Giants (1996-97), Devil Rays (1998) and D-backs (1999).
 Pitched in 2 games for Arizona in 1999.
- Played for the Chunichi Dragons of Nippon Professional Baseball in 2000.
- Selected by Tampa Bay from San Francisco with the 28th pick in the 1997 Expansion Draft...drafted by the Giants in the 33rd round in 1989.

PERSONAL

- Married to Donna Kay...has 2 sons: Jacob and Luke.
- Participated in a USA Baseball Regional Clinic at Salt River Fields in 2019.
- Participated with team "MB 108" in an Arizona Ragnar race in fall 2022 in honor of former D-backs executive Mike Bell, who passed away from kidney cancer in 2021.
- The Ragnar (120+ mile, 24-hour, 8-man relay race) took place in McDowell Mountain Regional Park just outside Phoenix.

COACHING HI	STOR	Υ
PITCHING	AZ	2002-13
2002 MISSOULA (R-ADV.)		•
2003 SOUTH BEND (A)		
2004 LANCASTER (A-ADV.)		
2005-06 TENNESSEE (AA)		
2007 MOBILE (AA)		
2008 YAKIMA (SS-A)		
2009-13 MOBILE (AA)		
PITCHING COORD.	AZ	2014-21
ASST. PITCHING	AZ	2022-

AWARD SEASON

In 2019, received the Joe Garagiola Jr. Award, given annually to the individual in player development who exemplifies the qualities of strong character, dedication to the organization and commitment to excellence in the area of instruction.







COACHING CAREER

- Is in his third season as the D-backs' assistant hitting coach.
- Spent the previous 10 seasons in the Padres' organization, including the last 3 on the Major League staff (2020-21 as hitting coach and 2019 as infield and assistant hitting coach).
- From 2020-21, the Padres ranked among NL leaders in runs scored (4th, 1,054), doubles (5th, 376) and extra-base hits (5th, 684).
- Worked as San Diego's rehab hitting coach in Peoria, Ariz. from 2012-18.

PLAYING CAREER

- Played in 1,706 games over parts of 17 Major League seasons with the Angels (1992-96), Tigers (1996-2002), Devil Rays ('03), Marlins ('04-05), D-backs ('06) and Mets ('07-08), hitting .253 with 163 home runs and 684 RBI.
- In 1998, named an AL All-Star and won the Louisville Slugger® Silver Slugger Award™ (second base)...also participated in the Home Run Derby.
- Tied a Tigers' 9-inning record with 6 hits on Aug. 8, 2001 @ Rangers.
- Selected by the Angels in the 30th round of the 1988 draft.

 Appeared in 90 games with Arizona in 2006 and hit .233 with 9 home runs and 28 RBI.



PERSONAL

- Married to Dawn...has 4 children: Rocky, Nate, Jayce and Jazmin.
- Jayce is an outfielder in the Rangers' system...Nate is a former outfielder in the Padres' organization.



MAKING AN IMPACT

In a 2020 San Diego Tribune article, named every hitting coach during his Major League career in mentioning how important a player-coach relationship is to him: Rod Carew, Larry Herndon, Toby Harrah, Larry Parrish, Bill Madlock, Alan Trammell, Lee Elia, Bill Robinson, Mike Aldrete, Rick Downs and Howard Johnson.

"There's an intentionality about how I approach things. I go back to the coaches who made the biggest impression on me. The first thing was care — care for the person. They had knowledge. I trusted in what they had to offer. The biggest thing was, I felt like they always had my back."

PLAYERS



MIKE FETTERS

BULLPEN COACH

FORMER POS.	D-BACKS HIRE DATE	MLB COACHING EXP.
RHP	APRIL 7, 2010	11 YEARS

RESIDES CHANDLER, ARIZ. SCHOOL IOLANI H.S. PEPPERDINE UNIVERSITY

COACHING CAREER

- Is in his eighth season as the D-backs' bullpen coach after 4 years as a quality control coach.
- In 4 seasons as quality control coach (2013-16), assisted the Major League coaching staff in its on-field preparations and scouting meetings and worked with pitchers during spring training.

MAN WITH MANY HATS

- Participates in the D-backs' Fantasy Camp and Alumni Games.
- Hosted a baseball clinic in Hawaii in December from 2017-19.
- Was an Advisor to Baseball Operations
 & Scout Team in 2012.
- Worked as a part-time color analyst on Arizona's radio broadcasts in 2010-12.
- Served as an agent for the Beverly Hills Sports Council from 2005-09.

HALL OF FAMER

Inducted into the Pepperdine Department of Athletics Hall of Fame in 2011.

WALL OF HONOR

Named to the Brewers' Wall of Honor in 2014.

USA! USA! USA!

Played on the 1985 USA Baseball National Team, which included future Major Leaguers Kevin Brown, Joe Girardi, Jack McDowell and Matt Williams.

PERSONAL


Married to Tanya...has 4 children: Bryant, Micah, Tyana and Brenna...son, Micah, played basketball for Grand Canyon University.

JAN. 15, 2018

COACHING HISTORY QUALITY CONTROL AZ 2013-16 BULLPEN AZ 2017-

PLAYING CAREER

- Went 31-41 with 100 saves and a 3.86 ERA in 620 games over 16 Major League seasons with the Angels (1989-91, '98), Brewers (1992-97), A's (1998), Orioles (1999), Dodgers (2000-01), Pirates (2001-02), Twins (2003) and D-backs (2002, '04).
- Appeared in 56 games with Arizona in 2002 and '04.
- Ranked fifth in the AL in 1996 with a career-high 32 saves.
- Has played the most Major League seasons without an at-bat (16).
- Selected by the Angels in the first round (27th overall) of the 1986 free agent draft.





5 YEARS



COACHING CAREER

• Is in his third season as assistant hitting coach/director of Minor League hitting with the D-backs.

INF/OF

- Served as the D-backs' run production coordinator from 2019-21 prior to his promotion to co-hitting coach in early June 2021.
- Was an assistant baseball coach & assistant recruiting coordinator for the National Champion Vanderbilt Commodores in 2014.

PLAYING CAREER

- Spent 4 seasons in the Red Sox' system (2009-12).
- Selected by Boston in the 50th round of the 2009 draft...3 players were picked after him.

COLLEGE DAYS

- Has a bachelor of arts in Politics, Philosophy and Economics, with a focus in Economics, from Pomona College.
- 2009 NCAA Division III Hitter of the Year and D3baseball.com's Player of the Year.

COACHING HISTORY CO-HITTING AZ 2021 ASST. HITTING AZ 2022-

TALES FROM THE OFFICE

- Was a pro scout for Arizona in 2018.
- Worked as an assistant in the Nationals' Baseball Operations department in 2015.

HE SAID NO TO MIT

Accepted into MIT Sloan School of Management in 2018 before taking a scouting job with the D-backs.

A FACE IN THE CROWD

• Was featured in Sports Illustrated's "Faces in the Crowd" on June 15, 2009:

Hedman, a senior first baseman at Pomona College, led NCAA Division III in home runs (24), RBIs (87), slugging (.994) and total bases (175). He was named Division III Hitter of the Year by college baseball writers after helping the Sagehens—whose players come from Pomona and Pitzer colleges—reach the NCAA West Regional.



JOE MATHER

HITTING COACH

FORMER POS.	D-BACKS HIRE DATE	MLB COACHING EXP.
OF/INF	OCT. 28, 2021	4 YEARS

JOB JULY 23, 1982 SANDPOINT, IDAHO RESIDES AHWATUKEE, ARIZ. SCHOOL MOUNTAIN POINT H.S.

COACHING CAREER

- Is in his third season as the D-backs' hitting coach after being hired on Oct. 28, 2021.
- Served as the Reds' assistant hitting coach and director of hitting from 2020-21.
- Spent 5 seasons in the D-backs' organization (2015-19), most recently serving as the Minor League field/hitting coordinator in 2019.
- Managed Rookie-Adv. Missoula from 2015-16, winning the Pioneer League championship in his first season at the helm...also served as a coach at Double-A Jackson in 2017 and manager at Single-A Adv. Visalia in 2018.

SURVEY SAYS...

A pair of players spoke to *The Athletic's* Zach Buchanan following Joe Mather's hire:

"He's very adaptable. I think he's very data/tech-driven but adapts with all of his hitters."

Tucker Barnhart

"He's in the fight with his guys and he's very steady — not too high, not too low. He's gonna be awesome. He cares a ton about his players, and he works his ass off. Very knowledgeable and will be great as a head hitting coach."

Jesse Winker

- Is a 2001 graduate of Mountain Pointe High School in Ahwatukee, Ariz.
- 1 of 5 Major Leaguers from Mountain Pointe (also: C.J. and Kevin Cron, Cole Tucker and Scott Kingery).



PERSONAL

Married to Emily... has 2 daughters: Harlow and Maddy.

COACHING HISTORY			
MANAGER //	AZ	201	5-16
2015 MISSOULA (R-ADV.)	42-33 (.560)	1 st
2016 MISSOULA (R-ADV.)	33-42 (.440)	3 RD
COACH /	AZ	20	017
2017 JACKSON (AA)			
MANAGER //	AZ	20	018
2018 VISALIA (A-ADV.)	70-70 (.500)	2 ND /T-1 ST
FIELD/HIT COORD.	AZ	20	019
ASST. HITTING	CIN	202	0-21
HITTING	AZ	20	22-

PLAYING CAREER

- Played 229 Major League games with the Cardinals (2008, '10), Braves (2011) and Cubs (2012) and hit .219 with 14 homers and 49 RBI.
- Made his MLB debut on May 30, 2008 vs. Pirates and recorded his first career hit (single off Tyler Yates).

ON THE BUMP

- Threw the 19-20th innings on April 17, 2010 vs. Mets (L, 2 ER in 2.0 IP).
- Also pitched 0.1 scoreless inning on Aug. 27, 2012 vs. Brewers.



TEAM HISTORY & RECORDS



DAVE McKAY

FIRST BASE COACH

FORMER POS.	D-BACKS HIRE DATE	MLB COACHING EXP.
0F	NOV. 1, 2013	40 YEARS

DOB MARCH 14, 1950 VANCOUVER, B.C. RESIDES SCOTTSDALE, ARIZ. SCHOOL COLUMBIA BASIN J.C. CREIGHTON UNIVERSITY

COACHING CAREER

- Is in his 11th season as the D-backs' first base coach and 41st overall in the Major Leagues, including his 36th straight at first base...also specializes in outfield and baserunning instruction.
- Served as first base coach on 4 World Series-bound clubs, including championships with the 1989 A's and 2006 and 2011 Cardinals.
- On Tony La Russa's coaching staff for 28 seasons (1984-2011), including 23 straight at first base with the A's (1989-95) and Cardinals (1996-2011).
- Began his coaching career as a player-coach in the A's system in 1983.



The 2024 season marks his 41st consecutive season on a Major League coaching staff, <u>making him the longest active tenured coach in Major League Baseball.</u>

PLAYING CAREER

- Appeared in 645 games with the Twins (1975-76), Blue Jays (1977-79) and A's (1980-82).
- Made his Major League debut on Aug. 22, 1975 vs. Tigers and homered in his first career at-bat (off Vern Ruhle).
- Selected by the Blue Jays in the fifth round (49th overall) of the 1976 Expansion Draft.
- Signed by the Twins as an undrafted free agent on June 20, 1971.
- Did not play in high school.

A SEASON TO FORGET

- Missed the majority of the 2021 season following a fall in the dugout during Spring Training and later had his spleen removed.
- Did not coach first base until Oct. 2.

HOME-GROWN JAY

- Inducted into the Canadian National Baseball Hall of Fame in 2001.
- Was the first Canadian-born player to appear with Toronto (2-for-4, RBI), in the club's inaugural game on April 7, 1977 vs. White Sox.

COACHING HISTORY			
COACH / BULLPEN	OAK	1984-88	
FIRST BASE	OAK	1989-95	
FIRST BASE		1996-11	
FIRST BASE / OF	CHC	2012-13	
FIRST BASE / OF	AZ	2014-	

BEST STOLEN BASE PCT. IN MLB FROM 2022-23

1.0		00.2	7. 1111	02.2
2.	NYM	83.2	5. CWS	81.8
3.	LAD	82.3	6. CLE	81.3
DECT CINCLE CEACON STOLEN DAGE				

PCT. IN EXPANSION ERA [SII	NCE 1961
2023 Mets	88.7
2007 Phillies	88.1
2013 Red Sox	86.5
2021 Indians	86.5
2019 & 2023 D-backs	86.3

*162-GAME SEASONS ONLY

PERSONAL

Married to Lene...son, Cody, played 10 Minor League seasons and appeared in 37 games with Oakland (2002) and St. Louis ('04).



FUII Name: Antonio Llamas Perezchica THIRD BASE COACH FORMER POS. D-BACKS HIRE DATE MLB COACHING EXP. INF JAN. 1, 2003 7 YEARS

APRIL 20, 1966
MEXICALI, MÉXICO

RESIDES
LA QUINTA, CALIF.

SCHOOL
PALM SPRINGS H.S.

COACHING CAREER

- Is in his 22nd season in the D-backs' organization (28th overall) and eighth at the Major League level as third base coach.
- Served in various roles in the D-backs' farm system from 2003-16, including Minor League Field and Infield Coordinator from 2014-16.

MEXICALI HALL OF FAME

In April 2023, was inducted into the 11th class of the Mexicali Sports Hall of Fame...at the time of his induction, Perezchica marked 1 of 6 players born in Mexicali to have had the opportunity to reach the Majors.

MANAGERIAL CAREER |

 Spent 3 years as manager in the D-backs' Minor League system with Rookie-Adv. Missoula (2003), Single-A South Bend (2004) and Double-A Tennessee (2005).

PLAYING CAREER

- Appeared in 69 games with the Giants (1988, 1990-91) and Indians (1991-92).
- Made his MLB debut on Sept. 7, 1988 vs. Braves and collected his first hit (single) off Hall of Famer Tom Glavine.
- Played 11 Minor League seasons: SF (1984-91), CLE (1992) and NYY (1994-95).
- Drafted by the Giants (3rd Rd., 1984).



PERSONAL

- Married to Natalie...has 3 children:
 A.J., Alexandria and Jasmine.
- Jasmine plays softball at the University of Arizona.

	A
73	YEST

RICK SHORT

ASST. HITTING COACH/ASST. MILB HITTING COORD.

FORMER POS.	D-BACKS HIRE DATE	MLB COACHING EXP.
INF/OF	JAN. 16, 2010	3 YEARS

DOB
DEC. 6, 1972
ELGIN, IL
RESIDES
PEORIA. ILL.
SCHOOL
SOUTH ELGIN H.S.
WESTERN ILLINOIS UNIVERSITY

COACHING CAREER

- Is in his third season as assistant hitting coach with the D-backs.
- Began 2021 as hitting coach with Triple-A Reno before transitioning to the D-backs' co-hitting coach after the dismissal of Arizona's top 2 hitting instructors in early June.
- Worked as hitting coach with Rookie-Adv. Missoula in 2017, Single-A Kane County in 2018 and Double-A Jackson in 2019-20.

PLAYING CAREER

- Played 11 games with the Nationals in 2005 and hit .400 with 2 homers and 4 RBI.
- Collected his first hit (single) off the Mariners' Joel Piñeiro on June 10, 2005 and first home run off the Marlins' Dontrelle Willis on Sept. 7, 2005.
- Other home run came off Hall-of-Famer John Smoltz on Sept. 11, 2005.
- Was a 3-time Minor League batting champion: 1997 with Frederick (Carolina League), 2002 with Salt Lake (Pacific Coast) and 2005 with New Orleans (Pacific Coast).

C-O-L-L-E-G-E

- Is a 1998 graduate of Western Illinois University with a bachelor's degree in Law Enforcement Justice Administration.
- Inducted into the Western Illinois Athletic Hall of Fame in 2011.

Served as a Junior Football League coach at Peoria Notre Dame High School from 2010-15.



COACHING HISTORY HITTING AZ 2017-21 2017 MISSOULA (R-ADV.) 2018 KANE COUTY (A) 2019 JACKSON (AA) 2020 JACKSON (AA) 2021 RENO (AAA) CO-HITTING AZ 2021 ASST. HITTING AZ 2022-


TIME TO EVALUATE

Served as an area scout for Arizona from 2010-17.

Played 5 seasons in Japan with Chiba Lotte (2003) and Rakuten (2006-09), winning the Pacific League batting title (.332) in 2008.

PERSONAL

Married to Karyn...has 3 children: Annabelle, Alan and Holly.



BASEBALL OPERATIONS



BRENT STROM

PITCHING COACH

FORMER POS.	D-BACKS HIRE DATE	MLB COACHING EXP.
LHP	NOV. 18, 2021	13 YEARS

DOB OCT. 14, 1948 SAN DIEGO, CALIF. RESIDES TUCSON, ARIZ. SCHOOL SAN DIEGO H.S. SAN DIEGO CITY COLLEGE USC

COACHING CAREER

- Is in his third season as the D-backs' pitching coach and 14th as a Major League pitching coach: Astros (1996, 2014-21) and Royals (2000-01).
- Has served as pitching coach on 4 World Series-bound clubs: 2017, '19, '21 Astros and 2023 D-backs.
- Has worked with a Cy Young finalist every season since 2017: Justin Verlander (2017-18, won in '19), Framber Valdez (2020), Lance McCullers Jr. (2021) and Zac Gallen (2022-23).
- Guided the Astros' staff to the 2 highest, single-season strikeout totals in club history: 1,687 in 2018 and 1,671 in 2019.
- From 2018-21, the Astros' ranked among the Major League leaders in strikeouts (1st, 5,339), quality starts (1st, 277), ERA (2nd, 3.60), opponent avg. (2nd, .224) and WHIP (2nd, 1.11).
- Prior to rejoining the Astros in 2014, spent 6 seasons in the Cardinals' organization as Minor League pitching coordinator and pitching instructor.

CONGRATULATED BY KOUFAX

Received a surprise congratulatory phone call from Hall-of-Famer and his favorite pitcher growing up, Sandy Koufax, after the team's 2023 NLDS sweep over the Dodgers...Strom, a fellow southpaw, grew up in Southern California while Koufax pitched for the Dodgers.

· Named Baseball America's 2018 MLB Coach of the Year after Houston led the AL in ERA



(3.11), strikeouts (1,687), opponent avg. (.217) and WHIP (1.10)...the Astros also allowed just 534 runs, the fewest by an AL team in a 162game season since the designated hitter was introduced in 1973.

· Was a member of the 2018 AL All-Star coaching staff.

HOUSTON HARDWARE

- Coached Dallas Keuchel (2015) and Justin Verlander (2019) in their AL Cy Young-winning seasons.
- · 8 different Astros pitchers were All-Stars during his tenure as Houston's pitching coach: Keuchel (2015, '17), Will Harris (2016), Chris Devenski (2017), Lance McCullers Jr. (2017), Gerrit Cole (2018), Charlie Morton (2018), Verlander (2018-19) and Ryan Pressly (2019, '21).

Appeared in 100 games (75 starts) over

5 Major League seasons with the Mets

(1972), Indians (1973) and Padres (1975-

· Was the second pitcher to undergo Tom-

my John surgery (performed by Dr. Frank

77), going 22-39 with a 3.95 ERA.

Jobe and Robert Kerlan in 1978).

POSTSEASON PLAY

- · Made the Postseason in 6 of his 8 years in Houston, appearing in 3 World Series and winning the 2017 title.
- From 2014-21, the Astros' 45 Postseason wins were second to the Dodgers (47).
- · His love of México prompted him and his wife, Carrie, to request and receive Mexican residency prior to the
- The couple bought a condo in Puerto Peñasco, México (Rocky Point), a resort on the Gulf of California.

GIVING BACK

Is a member of the International Sports Group (ISG), a non-profit organization founded to grow the game of baseball across the globe... has been participating in ISG clinics overseas for 20 years.

THIS AND THAT...

PLAYING CAREER

- Is a fan of the Boston Celtics.
- Won 2 national championships at USC (1968, '70).
- Was Team China's pitching coach in the 2009 World Baseball Classic.

COACHING HISTORY			
COACH //	LAD	1981-83	
PITCHING	LAD	1984-89	
1984-89 ALBUQUERQUE (AAA))		
PITCHING	HOU	1990-95	
1990-95 TUCSON (AAA)			
PITCHING /	HOU	1996	
PITCHING COORD.	SD	1997	
PITCHING	MON	1998	
1998 HARRISBURG (AA)			
PITCHING COORD.	MON	1999	
PITCHING /	KC	2000-01	
PITCHING COORD.	MON	2002-06	
PITCHING INSTR.	STL	2008-11	
PITCHING COORD.	STL	2012-13	
PITCHING	HOU	2014-21	
PITCHING	AZ	2022-	
NEVER STOP LEARNING			

Is the oldest active pitching coach in the Majors.

"He's one of the few people who's really been able to keep that oldschool mentality and take the best things he learned from that era and bring it to the analytical age. When you have a guy that can kind of blend both, you can really rely on his opinions and advice to make you a better pitcher."

Lance McCullers Jr.

RETURN TO H-TOWN

Was presented with his 2021 AL championship ring when Arizona visited Houston on Sept. 27, 2022.

visited i	visited Houston on Sept. 27, 2022.			
MLB RANKINGS FROM 2018-21				
STRIE	(EOUTS	QUALITY	STARTS	
HOU	5,339	HOU	277	
NYY	5,265	CLE	274	
BOS	5,255	LAD	251	

- · Has resided in Tucson since 1995.
- · Served as Triple-A Tucson's pitching coach from 1990-95.



PERSONAL

Married to Carrie, who was crowned Mrs. America in 1979 (representing New Jersey).

THE CLUBHOUSE



Roger Riley Sr. Director, Team Travel & Home Clubhouse Manager



Bob Doty Visiting Clubhouse Manager & Equipment Manager



Jimmy Garrett Home Clubhouse Assistant



Lupe Uribe Home Clubhouse Assistant



Shawn Moore Home Clubhouse Assistant



Chad Chiffin Home Clubhouse Assistant



Scott Baarson Visiting Clubhouse Assistant



Tony Gennario Clubhouse Assistant



PLAYERS

SPORTS MEDICINE & PERFORMANCE



Ken Crenshaw Director, Sports Medicine & Performance



Ryan DiPanfilo Head Athletic Trainer



Nate Shaw Strength & Conditioning Coordinator



Max Esposito Assistant Athletic Trainer



Scott Cline Assistant Strength & Conditioning Coach



Ben Hagar Director, Physical Therapy



Merritt Walker Physical Therapist



Junko Yazawa Manual Therapist/ Athletic Trainer



Sr. Analyst, Sports Medicine & Performance



Joe Scire Coordinator, Performance Nutrition and Team Dietitian



Dr. Amon Ferry Head Team Physician



Dr. Roger McCoy Chief Primary Care Physician



Dr. Kareem Shaarawy Chief Primary Care Physician



Dr. Gary Waslewski Orthopaedic Physician



Dr. Don Sheridan Hand & Upper Extremity Specialist



Allen Campbell



Derek Tarconish Major League Video Assistant



Zach Brandon Head of Mental Performance & Coach Development



Sharif Othman Run Prevention Coordinato





Bullpen Catcher



ADDITIONAL STAFF & MEI	DICAL CONSULTANTS
SPORTS MEDICINE	Dr. Steve Poon
SPORTS MEDICINE	Dr. Steve Erickson
ORTHOPAEDIC	Dr. Charles Peterson
ORTHOPAEDIC	
ORTHOPAEDIC SURGEON .	
PRIMARY CARE	
FOOT & ANKLE SPECIALIST	
FOOT & ANKLE SPECIALIST	
SPINE SPECIALIST	
GENERAL SURGEON	
CARDIOLOGIST	
OPTHAMOLOGIST	
DENTIST	
DENTIST	
DERMATOLOGIST	
ENT SPECIALIST	
ENT SPECIALIST	
UROLOGY SPECIALIST	
CHIROPRACTOR	
CHIROPRACTOR	
PSYCHOLOGY & EAP	
PSYCHOLOGY & EAP	
PSYCHOLOGY & EAP	Dr. Kasnaan Lindsey



BLAZE ALEXANDER © @BAlexander52 © @blazealexander H/W: B/T: MLB SERVICE SIGNED THRU

0.000

2024

DOB
JUNE 11, 1999 (24)
CAPE CORAL, FLA.
RESIDES
CAPE CORAL, FLA.
SCHOOL
IMG ACADEMY

2024 RANKINGS

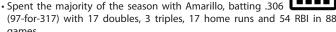
Entered the season rated as the D-backs' No. 20 prospect by MLB Pipeline.

6-0 / 160

R/R

2023 REVIEW

- Hit .291 (72-for-247) with 13 doubles, 2 triples, 8 home runs, 52 RBI, 42 walks and 2 stolen bases in 73 games with Triple-A Reno.
- Placed on the 7-day injured list on April 14 and transferred to the 60-day injured list with a fractured right thumb.
- · Recorded 21 multi-hit games.
- Entered the season rated as the D-backs' No. 14 prospect by MLB Pipeline (No. 17 by *The Athletic*).
- Combined to hit .301 (106-for-352) with 18 doubles, 3 triples, 20 home runs and 59 RBI in 98 games between ACL D-backs Black, Double-A Amarillo and Triple-A Reno.



- games.
 Had 3 stints on the injured list: April 10-18 (sprained right ankle), June 22-
- July 1 and July 21-Aug. 8 (left wrist contusion).

 Promoted to Reno on Sept. 20...hit .259 (7-for-27) with 1 double, 2 home runs and 4 RBI in 7 games with the Aces.
- Ranked as the D-backs' No. 15 prospect in-season by Baseball America.

ALL-STAR STATUS

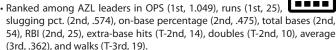
Named to the following All-Star Teams: 2022 Texas League (postseason), 2019 Midwest League (midseason) and 2018 *Baseball America* Rookie All-Star

• Batted .262 (90-for-343) with 12 doubles, 4 triples, 7 home runs and 47 RBI in 97 games with Single-A Kane County.

• Had 4-hit games on July 2 @ Peoria and Aug. 3 vs. Quad Cities.

Ranked among team leaders in triples (2nd), average (3rd), games (3rd), runs (3rd, 56), stolen bases (3rd, 14), hit by pitch (3rd, 12) and home runs (3rd).

- Entered the year rated as the D-backs' No. 18 prospect by MLB Pipeline.
- Hit .329 (69-for-210)/.955 OPS with 19 doubles, 5 triples, 5 home runs and 42 RBI in 55 games between Rookie-level AZL D-backs and Rookie-Advanced Missoula.



• Promoted to Missoula on Aug. 1...ranked among Pioneer League leaders in runs (1st, 27) and triples (T-3rd, 3).

NEARLY A GAMECOCK

Committed to play baseball at the University of South Carolina but opted to play professionally after being drafted out of IMG Academy.

"[Playing professionally is] what I want to do in life so I figured why not surround myself and get the edge."

CAREE	RECOR	D [+ MiLB IN.	URY REHAB]
YEAR	ORG	TEAM	LEVEL
2018	ΑZ	AZL D-backs	R
	ΑZ	Missoula	SS-A
2019	ΑZ	Kane County	Α
2020	Did r	not play - No M	iLB season
2021	ΑZ	Hillsboro	High-A
2022	ΑZ	Amarillo	AA
-	+ AZ	ACL D-backs	R
	ΑZ	Reno	AAA
2023	ΑZ	Reno	AAA

Played 92 games with High-A Hillsboro, batting .218 (74-for-339) with 16 doubles, 3 triples. 10 home runs and 38 RBI.



In the summer of 2017 at the Perfect Game National Showcase in Cape Coral, Fla., he threw a ball at 99 MPH ac

threw a ball at 99 MPH across the infield, setting an event record for fastest infielder velocity.

 Was diagnosed with Wolff-Parkinson-White syndrome in 2018, a relatively common

ı Ø ı

2019■■

2018 ■



heart condition that causes the heart to beat abnormally fast for periods of time.

 Had a heart procedure, catheter ablation, where a tube is guided into the heart to destroy small areas of tissue that may be causing the abnormal heartbeat.

ALL IN THE FAMILY

- Brother, C.J., is an infielder in the Royals organization and cousin, Zach Plesac, is a pitcher with the Angels.
- Grandfather, Charles, pitched in the Cubs organization after World War II, father, Chuck, is a former Minor League pitcher in the Cleveland organization, uncle, Dan Plesac, is a former Major League pitcher and current MLB Network analyst.

CAREER TRANSACTIONS

- Signed by D-backs as an 11th-round selection in First-Year Player Draft Injured List: left wrist contusion (July 21-Aug. 8, 2022).
- (June 10, 2018) [signed by: Luke Wrenn].
- Injured List: sprained right ankle (April 10-18, 2022).
- Injured List: (June 22-July 1, 2022).

- Injured List: left wrist contusion (July 21-Aug. 8, 2022).
 Injured List: right thumb surgery (April 14-June 13, 2023).
- · Injured List: fractured left hand (Sept. 21-29, 2023).

ORGANIZATION

BASEBALL OPERATIONS



JORGE BARROSA

@jorgeluiis55

MLB SERVICE SIGNED THRU 0.000 2024

FEB. 17, 2001 (23) RESIDES SCOTTSDALE, ARIZ.

2024 RANKINGS

Entered the season rated as the D-backs' No. 12 prospect by MLB Pipeline.

2023 REVIEW

• Spent the year at Triple-A Reno, hitting .274 (113-for-412) with 20 doubles, 8 triples, 13 home runs, 65 RBI, 80 walks and 15 stolen bases over 120 games.

H/W:

5-9 / 190

B/T:

S/L

- Ranked among the Aces leaders in triples (T-1st, 8), stolen bases (T-1st, 15), games (3rd, 120), hits (3rd, 113), walks (3rd, 80) and runs (3rd, 91).
- · Recorded a season-high 10-game hitting streak from May 20-June 2, batting .382 (13-for-34)/1.223 OPS with 1 double, 1 triple, 3 homers, 11 RBI and 7 walks.

Began the season with High-A Hillsboro, hitting .300 (12-for-40) with 3 doubles, 1 homer, 6 RBI and 4 stolen bases in 10 games... was promoted to Double-A Amarillo on April 22 and hit .276 (120-for-434) with 30 doubles, 2 triples, 12 home runs, 51 RBI, 65 walks and 22 stolen bases in 110 games for the Sod Poodles.



Was a member of the 2021 graduating class from the Dbacks' academic program, which has helped 89 Minor Leaguers in the organization to achieve their high school equivalence diploma since 2015.



"The academic program that the organization offered was something my family and I really liked. Even though playing professional baseball is one of my dreams, I never gave up on my education because I feel that it's also very important. I'm so grateful that the D-backs allowed me to fulfill that dream. My family was very happy when they saw me in my cap and gown."

Barrosa on his academic achievement

"He is a very good example for other players like him. In the transition of coming to a new country and becoming a professional player, he put his schooling on hold. But we conveyed to him that an education is something that lasts forever, and he returned to the program and graduated. I felt extremely proud of him because I remembered how important education was for his parents and how happy they were to see that, in addition to viewing these youngsters as professional players, we also cared about the human side."

Mariana Patraca, Coach, Latin America Coordinator

Combined to hit .285 (111-for-389) with 26 doubles, 3 triples, 7 home runs, 37 RBI, 29 walks and stolen bases between Single-A Visalia and High-A Hillsboro.



Batted .251 (56-for-223) with 12 doubles, 2 triples, 1 home run, 26 RBI and 21 walks in 57 games for Short-A Hillsboro.



NATURE

Enjoys spending time around nature and became a fan of hiking since beginning to reside in Arizona...hiked Devil's Bridge Trail in Sedona and spent time at the Arizona Snowbowl Ski Resort in Flagstaff.

CAREER TRANSACTIONS • Signed by the D-backs as a non-drafted free agent (July 2, 2017) [signed by: • Injured List: strained right hamstring (March 31-April 10, 2023). César Gerónimo and Alfonzo Mora].

CAREER	RECOR	D [+ Milb INJ	URY REHAB]	
YEAR	ORG	TEAM	LEVEL	
2018	ΑZ	DSL D-backs	R	
	ΑZ	AZL D-backs	R	
	ΑZ	Missoula	R-Adv.	
2019	ΑZ	Hillsboro	SS-A	
2020	Did ı	Did not play - no MiLB season		
2021	ΑZ	Visalia	Α	
	ΑZ	Hillsboro	High-A	
2022	ΑZ	Hillsboro	High-A	
	ΑZ	Amarillo	AA	
2023	ΑZ	Reno	AAA	

CHECK THE I.D.

- · At the time of his addition to the 40-man roster in November 2022, was the youngest position player (DOB: Feb. 17, 2001)...was secondyoungest to pitcher Justin Martinez, who is younger by 163 days (July 30, 2001).
- · Is currently the second-youngest position player on the 40-man roster, behind Jordan Lawlar (July 17, 2002).

Split the season between AZL D-backs, 2018 ■ short-season A Missoula and DSL D-backs 1, batting a combined .279 (74-for-265) with 8 doubles, 6 triples, 3 home runs, 23 RBI, 29 walks and 39 stolen

A BÉISBOL HUB

bases.

Hails from the city of Puerto Cabello, located in the northern coast of Venezuela, which produced MLB standouts Jose Altuve and Willson and William Contreras.

PFRSONAL

Married to Fabiana.

IEAM HISTORY & RECORDS



DOB
AUG. 21, 2000 (23)
SEATTLE, WASH.
RESIDES
PHOENIX, ARIZ.
SCHOOL
LAKESIDE SCHOOL

ROOKIE OF THE YEAR

Voted the 2023 Jackie Robinson National League Rookie of the Year by the Baseball Writers' Association of America and became the first D-backs rookie in franchise history to earn the top rookie honor.

2023 REVIEW

- Agreed to terms on an 8-year contract through 2030 (beginning in 2023) with a club option for 2031.
- In his first full season, hit .285 (161-for-565)/.876 OPS with 30 doubles, 10 triples, 25 homers, 76 RBI, 57 walks and 54 stolen bases in 155 games.
- Ranked among MLB leaders in triples (2nd), stolen bases (3rd) and runs scored (7th).
- Became just the fourth rookie in MLB history to reach 20+ homers and 40+ stolen bases and first since Mike Trout in 2012 (also: Tommie Agee, 1966 and Mitchell Page, 1977).
- Produced a team-high 47 multi-hit games, which tied for ninth most in the NL (also: Ozzie Albies/ATL and Matt Olson/ATL).
- Led the team in the regular season in AVG, OBP (.362), OPS, SLG (.506) [min.
 90 games], hits, triples, runs (116) and stolen bases...also posted the second-most games played, homers, extra-base hits (65) and sac bunts (6).
- His 54 stolen bases in a season were second most in D-backs' history, behind Tony Womack's 72 in 1999...doubled the club's previous rookie mark set by Chris Young (27) in 2007.
- Recorded a Major League-best 4 games with 2+ hits, 2+ stolen bases and 2+ runs, ahead of C.J. Abrams/WSH, Ronald Acuña Jr./ATL, Ji Hwan Bae/Pit and Trea Turner/PHI with 3 games.
- Was 1 of just 4 players in MLB to record 6+ games with 2+ hits and 2+ stolen bases (also: Esteury Ruiz/OAK 8, Ronald Acuña Jr./ATL 8, Bobby Witt Jr. 7).
- Posted a career high 12-game hit streak from April 21-May 7, hitting .421 (16-for-38)/1.206 OPS with 5 doubles, 1 triple, 1 homer, 3 RBI and 7 walks.
- Collected his first 2-homer game in MLB along with a career-best 10 total bases and 5 RBI on June 9 @ Tigers, while also slugging his first grand slam.
 Entered the season rated as MLB's No. 1 prospect by *The Athletic* and No. 2 by MLB Pipeline and *Baseball America*...made his first Opening Day roster.
 POSTSEASON: Batted. 273 (18-for-66)/.364 OBP with 1 double, 1 triple, 2 homers, 10 RBI, 9 walks and 11 runs over 17 games...ranked among team leaders in runs (1st), singles (T-1st, 14), OBP (2nd), walks (2nd), stolen bases (2nd, 5) and hits (T-2nd).

ALL THE ACCOLADES IN '23

- Earned All-MLB First Team honors along with teammate, Zac Gallen, after batting .285 (161-for-565)/.876 OPS with 30 doubles, 10 triples, 25 homers, 76 RBI, 57 walks and 54 stolen bases in 155 games.
- Voted the D-backs' Most Valuable Player and Rookie of the Year by the Arizona chapter of the BBWAA.
- Selected as the D-backs' winner of the 2023 Heart and Hustle Award by the Major League Baseball Players Alumni Association.
- Named NL Player of the Week after hitting .500 (11-for-22)/1.091 OPS with 2 doubles, 1 triple, 3 homers, 8 RBI and 9 runs in 5 games from June 5-11.
- Named NL Rookie of the Month for June after hitting .291 (30-for-103)/.979 OPS with 7 doubles, 2 triples, 8 homers, 22 RBI, 25 runs, 6 walks and 8 stolen bases over 26 games...became the fifth D-back to win the award and the first since Chris Owings in April of 2014.
- Recipient of the Luis Gonzalez Award, given annually to the player who best exemplifies the talents, spirit and heart of the D-backs legend both on and off the field.

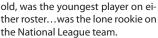
CAREER RECORD [+ MILB INJURY REHAB] YEAR ORG TEAM LEVEL 2019 ΑZ AZL D-backs ΑZ Hillsboro SS-A 2020 ΑZ Alternate Training Site 2021 ΑZ Hillsboro A-Adv. 2022 ΑZ Amarillo AA + AZ **ACL D-backs** ΑZ Reno AAA **D-BACKS** ΑZ MLB 2023 ΑZ **D-BACKS** MLB

FIRST EVER IN MLB

• Became the first player in MLB history to record 25+ homers, 25+ doubles, 10+ triples and 50+ stolen bases in a season in 2023.



- Became the first rookie in MLB history to collect 25+ homers and 50+ stolen bases.
- Earned his first career All-Star selection in 2023 as a fan-elected starter and, at 22 years



- With Rangers' third baseman, Josh Jung, marked the second time ever where 2 rookies were named starters in the same year (also: 2008, Kosuke Fukudome and Geovany Soto/CHC)...also the first time both the NL and AL rosters featured a rookie in the starting lineup.
- Became the D-backs' first Rookie to earn a fan-elected start, first Rookie position player to be named an All-Star and second Rookie overall, joining LHP Wade Miley (2012).
- Became the D-backs' sixth fanelected starter, joining 2B Ketel Marte (2019), 1B Paul Goldschmidt (2014-15), CF Luis Gonzalez (2001), 2B Jay Bell (1999) and 3B Matt Williams (1999).
- Became the second D-backs All-Star outfield starter along with Luis Gonzalez (2001) and the eighth outfielder (13 selections) overall.
- Started in left field at T-Mobile Park, the stadium which he grew up attending as a fan and Seattle native.

2023 POSTSEASON HIGHLIGHTS

- At 23 years and 43 days old, became the youngest D-backs player to hit a homer in a Postseason game in Game 1 of the Wild Card Series @ Brewers.
- Became the second-youngest rookie to bat first overall in World Series Game 1, behind Freddie Lindstrom (age 18) in 1924.
- With his 2-run triple in Game 1 @ Rangers, became the youngest D-back to record a hit in the World Series at 23 years and 067 days...also became the first D-back to triple in a World Series game.
- Is the only D-back in Postseason history to reach base 4+ times in 2+ games.
- Reached base 12 times in his first 4 Postseason games, which ranks third in MLB history, behind Edgar Martinez (15/1995) and Frank Thomas (14/1993).
- At 23 years and 64 days old, became the second-youngest player in Post-season history with 3+ hits and 2+ stolen bases in a game during Game 7 of the NLCS @ Phillies, second to Ty Cobb (21-299 in Game 3 of 1908 WS).
- Became the first player with a triple and 2 RBI in his first career World Series game since Curt Flood with the Cardinals in 1964.
- Tied Lourdes Gurriel Jr. (18) for third-most hits in a single Postseason in club history, behind Ketel Marte (24, 2023) and Steve Finley (19, 2001).
- Batted .260 (27-for-104) with 9 doubles, 2 triples, 4 homers and 14 RBI in 32 games with Arizona in his first Major League stint.
- Played in 25 games in left field, 5 in center, 2 in right and 2 at DH.
- Made his Major League debut on Aug. 29 vs. Phillies...collected his first hit in his third at-bat (double off Cristopher Sanchez).
- Hit his first Major League home run on Sept. 7 @ Padres (off Yu Darvish).
- · Homered in back-to-back games on Sept. 7 @ Padres and Sept. 9 @ Rockies.
- Rated as MLB's No. 1 prospect by *The Athletic* and ESPN.com, No. 3 by MLB Pipeline and No. 5 by *Baseball America* at the time of his promotion.

FOUNTAIN OF YOUTH

Became the youngest D-back at age 22-008 to have 2+ RBI in their debut.

Participated in the 2022 SiriusXM All-Star Futures Game on July 16 in Los Angeles @ Dodger Stadium.



2022

MILB PLAYER OF THE YEAR

Named as the D-backs' and *USA TODAY's* 2022 Minor League Player of the Year after hitting .303 (108-for-356)/1.026 OPS with 22 doubles, 8 triples, 23 home runs, 61 RBI, 65 walks and 31 stolen bases in 91 games between Double-A Amarillo and Triple-A Reno.



 Limited to 7 games with High-A Hillsboro after suffering a season-ending right shoulder injury on May 10 @ Eugene while hitting a go-ahead, 2-run homer...underwent surgery to repair tears in the labrum and posterior capsule in his right shoulder.



- Hit safely in 6 of 7 games, batting .435 (10-for-23) with 1 double, 2 triples, 2 homers and 5 RBI with the Hops.
- Entered the season ranked as the D-backs' No. 1 prospect by both *Baseball America* (42nd overall) and MLB Pipeline (47th).

A SCOUT'S PERSPECTIVE

While recovering from shoulder surgery in 2021, spent majority of the season watching D-backs games in the scout's section behind home plate at Chase Field with the club's advance scout, Jeff Gardner.

"[Jeff Gardner] would be with our Major League players every day and then be sitting behind home with me every night. He was gracious enough to let me come into his workspace. It was really, really great for him to let me do that. But it was a really neat look at the preparation piece of it and into some of the different approaches that our hitters were having toward their pitcher and seeing how they executed that. Just some of the finer details that I think I definitely wouldn't have had if I didn't have access to that. So, I'm super grateful to him for letting me barrage in there."

Corbin Carroll to the Arizona Republic in 2021.

A TASTE OF MVP

Received 20 votes for 5th place in the 2023 National League MVP voting as a rookie with 165 total points.

MOST POINTS IN THE 2023 NL

RONALD ACUÑA JR. / ATL	420	
MOOKIE BETTS / LAD	270	
FREDDIE FREEMAN / LAD	227	
MATT OLSON / ATL	223	
CORRIN CARROLL / A7	165	

MLB FWAR LEADERS SINCE Carroll's debut on Aug. 29, 2022		
FREDDIE FREEMAN	9.4	
MOOKIE BETTS	9.0	
AARON JUDGE	8.8	
RONALD ACUÑA JR.	8.6	
JULIO RODRÍGUEZ	7.6	
MARCUS SEMIEN	7.6	
SHOHEI OHTANI	7.4	
CORBIN CARROLL	7.4	

CORBIN BARRELS

His 2-run, 446-ft home run on July 23, 2023 @ Reds was the longest of his career and the third-longest at Great American Ball Park in 2023.

NOTABLE MLB FIRSTS

- His 5 RBI in his first 2 MLB games are the most by a D-back in franchise history [source: Sportradar].
- Became the first D-back since Gerardo Parra in 2009 and fourth in franchise history to record 6+ RBI in their first 5 Major League games.

Since 2022, his hometo-first speed avg. on competitive plays is 4.07 seconds, behind only Ji Hwan Bae/PIT (4.05) [min. 100 opport



(4.05) [min. 100 opportunities.

Spent the entire season at the D-backs' Alternate Training Site at Salt River Fields.



"There was that personal piece to it, that personal development, of facing better pitchers than I would have, working with higher level coaches and understanding a little better what would be expected at the big league level. Also, learning to play with guys like Alek Thomas, guys that hopefully I'm playing with for a long time. I think that was so valuable because in a normal year we probably would have been playing on different fields."

GIVING BACK

- Participated in the D-backs' Give Back Homeward Bound Shopping Spree in December 2023 and 2022, helping 1 of 25 teenagers with spending their \$250...assisted in wrapping gifts after shopping and signed autographs.
- Also visited with over 20 boys and girls at Banner Children's Hospital at Thunderbird in Glendale in December 2022 with Drev Jameson.

THANKS MOM!

- Drove with his mom, Pey-Lin, from Seattle to Scottsdale, arriving the day before the D-backs' 2020 Alternate Train-
- With "a lot of nervous energy" the day before camp started, Carroll and his mom went to Chaparral High School in Scottsdale and his mom threw him batting practice.
- After they were done and back at their car in the parking lot, they realized the gate was locked and were stuck...the D-backs ended up sending Luis Gonzalez, whose son Jacob graduated from Chaparral, over to get them out.

"She's pretty good. She's a lefty too, so that's a good angle for me to see."

Corbin Carroll to MLB.com's Steve Gilbert.

ICHIRO INSPIRATION

- · His first baseball memory is of being a young boy sitting in the upper deck on the firstbase side at Safeco Field watching Ichiro Suzuki play right field.
- Before the 2019 draft, the Mariners, who knew Carroll had grown up idolizing Ichiro and his iconic swing, invited him to visit Safeco Field and made sure the 2 met.
- · Carroll talked with Ichiro about hitting and took away an important lesson from his lifelong idol: "Be consistent in your routine."

"So by keeping the same routine every day, you can at least have the confidence to say that you went out there with 100% confidence in your preparation. I think I take a lot of confidence in my ability to prepare."

Corbin Carroll to MLB.com's Steve Gilbert.

• To this day, Carroll's phone screensaver is a photo with Ichiro from that 2019 meeting holding a tiny No. 51 jersey, Carroll's first jersey as a kid when he was about 6 yrs old.

Combined to hit .299 with doubles,



home runs and 20 RBI in 42 games with Rookie AZL D-backs and Short-Season A Hillsboro.

ALMOST A BRUIN

Committed to play baseball at UCLA as a Physiological Sciences major.

HIGH SCHOOL

- Is a 2019 graduate of Lakeside School.
- Named the Gatorade Washington Player of the Year as a senior after hitting .540 with 9 homers and 26 RBI.
- Notable alumni include co-founders of Microsoft, Bill Gates and Paul Allen, as well as Adam West, who played the original Batman in the 1960s TV show.
- Selected to the All-League Academic Team and didn't receive a B since his sophomore year.

"Corbin is a true 5-tool athlete," said Max Engel, head coach at crosstown Seattle Preparatory School. "He has a presence on the baseball field like few I have ever seen in my coaching career. He is so mechanically sound and he never seems to make a bad swing. Corbin is just a force."

CAREER TRANSACTIONS

• Signed by D-backs as a first-round selection (16th overall) in First-Year • Injured List: right shoulder surgery (May 11, 2021-end of season). Player Draft (June 18, 2019) [signed by: Dan Ramsay]. · Injured List (June 27-July 8, 2022).

MLB FIRSTS: GAME — Aug. 29, 2022 vs. PHI (1-for-5) ♦ HIT — Aug. 29, 2022 vs. PHI (2B off C. Sanchez) ♦ HOME RUN — Sept. 7, 2022 @ SD (off Y. Darvish)



TEAM HISTORY & RECORDS



DOB DEC. 24, 1994 (29) LA ROMANA, D.R. RESIDES LA ROMANA, D.R.

2023 REVIEW

- Went 6-6 with 7 saves, a 4.31 ERA (31 ER in 64.2 IP) and 1.18 WHIP over 75 games in his first season with the D-backs.
- · Set career bests in games, wins, saves and WHIP.
- Finished first in the NL in games and tied for second in the Majors (also: Emmanuel Clase/CLE and Justin Topa/SEA), behind Matt Brash/SEA (78).
- Earned the first win of his D-backs career on May 6 vs. Nationals (ER in IP).
- His save on May 28 vs. Red Sox surpassed his previous season high of 4 set in 2015 while with the Blue Jays.
- Tied a career high 7 straight games (6.0 IP, 20 BF) without allowing a hit from June 15-30 (also: 2019 with Orioles).
- Set a single-season, career-best and team-high 12 straight scoreless road games (11.2 IP) from April 2-May 23 (previous: 8 with Orioles, 2019)...went 1-0 with 3 saves, a 0.86 WHIP and 12 strikeouts in the span.
- His sixth win on Aug. 24 vs. Reds set a career high (prev: 5 in 2022 with NYY).
- Placed on the Paternity List from Sept. 22-25.
- Finished the season with a career and team-high 14-game scoreless streak, with a 0.95 WHIP and 17 strikeouts over 12.2 innings.
- Limited opponents to a .171 average (18-for-105) off his slider, with 33 strikeouts and a 33.8 whiff pct.
- Limited righties to a .206 average (32-for-155) with 41 strikeouts and 9 walks and lefties to a .226 average (19-for-84) with 19 strikeouts.

POSTSEASON: Went 0-1 with a 10.50 ERA (7 ER in 6.0 IP) in 8 games.

• Limited to 34 games with the Yankees due to a strained right shoulder and went 5-0 with a 4.03 ERA (13 ER in 29.0 IP) and 31 strikeouts...tallied career bests in wins and home runs per 9.0 IP (0.62).



- In 19 home games, was 3-0 with a 2.20 ERA (4 ER in 16.1 IP), 20 strikeouts, a .217 opponent average and 1.04 WHIP.
- 26 of his 34 outings were scoreless...did not allow a run in 13 of his first 14 appearances from April 8-May 12 (2-0, 1.46 ERA; 2 ER in 12.1 IP).
- Held opposing batters to a .213 average (13-for-61) with runners on-base.
- Allowed just 2 home runs, both to right-handed batters (131 BF).
- Placed on the injured list on July 13 (strained right shoulder)...reinstated on Oct. 3.

POSTSEASON: Appeared in 2 games in the AL Championship Series vs. Yankees...tossed 2.0 hitless innings with 2 strikeouts.

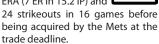
• Appeared in 69 games (2 starts) with the Mets, going 3-4 with a 3.45 ERA (27 ER in 70.1 IP), 77 strikeouts and a .189



77 strikeouts and a .189 opponent avg...posted career bests in games, ERA, strikeouts and opponent avg.

- Ranked 10th among NL relievers in opponent avg. (min. 50.0 IP).
- Led all Mets relievers in games and innings pitched.
- 13 of his 15 appearances were scoreless from July 11-Aug. 14, going 1-1 with a 1.15 ERA (2 ER in 15.2 IP), 16 strikeouts, a .193 opponent avg. and 1.15 WHIP.

 Began the season with the Orioles and went
 1-0 with 1 save, a 4.02
 ERA (7 ER in 15.2 IP) and



- In 10 games with the Mets, was 1-2 with a 4.00 ERA (4 ER in 9.0 IP) and 14 strikeouts.
- Ranked among Major League relievers [min. 20 appearances] in total strikeouts (T-8th, 38) and K/9.0 IP (10th, 13.86).
- Struck out at least 1 batter in 23 of his 26 appearances.

CAREER	RECORI) [+ Milb INJ	URY REHAB]
YEAR	ORG	TEAM	LEVEL
2012	TOR	DSL Blue Jays	R
2013	TOR	DSL Blue Jays	R
	TOR	GCL Blue Jays	R
	TOR	Bluefield	R
2014	TOR	Vancouver	SS-A
	TOR	Lansing	Α
	TOR	Dunedin	A-Adv.
2015	TOR	BLUE JAYS	MLB
	TOR	Buffalo	AAA
+	TOR	Dunedin	A-Adv.
	COL	Albuquerque	AAA
	COL	ROCKIES	MLB
2016	COL	ROCKIES	MLB
+	COL	Albuquerque	AAA
2017	BAL	Bowie	AA
	BAL	ORIOLES	MLB
2018	BAL	ORIOLES	MLB
2019	BAL	ORIOLES	MLB
2020	BAL	ORIOLES	MLB
	NYM	METS	MLB
2021	NYM	METS	MLB
2022	NYY	YANKEES	MLB
+	NYY	Somerset	AA
+	NYY	Scranton/W-B	AAA
2023	ΑZ	D-BACKS	MLB
	- 0 0 4		

FOR FAMILIA

Fulfilled a dream last season on June 12 when his parents, Miguel Sr. and

Yesenia, visited Chase Field and saw him pitch in the Majors for the first time...Miguel Sr. also got to throw out a ceremonial first pitch, with his son as the catcher, and later that night saw Miguel Jr. record the save vs. Phillies.

DOMINICAN IDOL

- Grew up idolizing fellow Dominican Republic native, Pedro Martínez, because of the way he went about his business and attacked hitters.
- Met Martínez for the first time in 2019 and said, "to see someone that has achieved so many great things in his life and still remain humble and willing to share a few minutes to talk to a young player like myself was a special moment."

EL BOMBERO

- · In 2022, donated a fully functional, pre-used, fire truck with equipment to his community in Villa Hermosa.
- · His hometown had been without a working truck and thanks to a contact he developed with a fire chief in New York, was able to negotiate the purchase.
- With members of his community, officials, clergy and media in attendance, his family officially handed the keys of the unit to the local fire chief in a public demonstration and ceremony.



"I like to make a donation to the community every year and I had been thinking of what I could do for a while, something that could help the community for a long time. I had the thought of donating a truck because I knew it would be very beneficial and because they were in need of one for a long time."

CHARM CITY

- In parts of 4 seasons (2017-20) with the Orioles, went 2-7 with 3 saves, a 4.06 ERA (109 ER in 241.2 IP) and .233 opponent avg. over 183 games.
- Played 2 years ('17-18) under inaugural D-backs' manager Buck Showalter.
- Earned his first career win on June 20, 2017 vs. Cleveland (0 ER in 0.2 IP).
- Made his first Major League start in his final appearance of the season on Sept. 30, 2017 @ Rays (L; 3 ER in 3.1 IP).

 Appeared in 18 games in his first Major League season between the Blue Javs and Rockies,



going 0-3 with 4 saves, a 6.11 ERA (12 ER in 17.2 IP) and 18 strikeouts.

- · Made his first Opening Day roster with Toronto and MLB debut on April 6 vs. Yankees.
- At 20 years, 103 days, was the thirdyoungest player to debut in the Majors that season.
- Converted 4 of his 6 save opportunities for the Blue Jays, including his first career save on April 9 vs. Yankees.

DON'T MESS WITH PAPA

Dad, Miguel Sr., trained as an amateur boxer in his youth, but was unable to pursue a pro career due to a lack of resources and a mentor who could guide him...eventually moved on to work in the meat industry...although Miguel Sr. never tried to turn his son into a fighter, he instilled a strong work ethic and discipline in him.



"He always taught me that you have to work and nothing is easily earned. He worked as a butcher and would tell me 'you're waking up early and coming to work with me so you can see what work is'. I would help him in the morning and then go to the field. Thankfully, I grew up with that work ethic and we are here now."



Owns an estimated 250 pairs of Air Jordan sneakers from Jordan 1s to 13s and various others - because he has always liked fashion and the different color combinations that make Jordans stand apart from other sneakers.

PERSONAL

Married to Elizabet Paola...has 2 children: Miguel Jr. and Arón.

- Ismael Cruz, Jose Rosario & Jean Alvarez].
- · Disabled List: strained right forearm (May 30-June 25, 2015). • Traded to Rockies with INF Jose Reyes, RHP Jeff Hoffman and Jesus Tinoco • Injured List (Aug. 2-3, 2021).
- for INF Troy Tulowitzki and RHP LaTroy Hawkins (July 27, 2015).
- Disabled List: right shoulder inflammation (April 18-May 17, 2016).
- Signed by Blue Jays as a non-drafted free agent (Jan. 5, 2012) [signed by: Disabled List: right shoulder inflammation (Aug. 15-Sept. 6, 2016).
 - · Traded to Orioles for RHP Jon Keller (April 7, 2017).
 - Bereavement List (Aug. 20-23, 2017).

 - · Injured List: strained right shoulder (July 13-Oct. 3, 2022).
 - Paternity List (Sept. 22-25, 2023).

TS: GAME — April 6, 2015 @ NYY (ND; 0 ER in 1.1 IP) 🔸 STRIKEOUT — April 6, 2015 @ NYY (B. McCann) 🔷 WIN — June 20, 2017 vs. CLE (0 ER in 0.2 IP)



BASEBALL OPERATIONS



SLADE CECCONI Pronunciation: seh-CONE-ee © eslade_cecconi M/W: B/T: MLB SERVICE SIGNED THRU 6-4 / 225 R / R 0.043 2024

JUNE 24, 1999 (24)
OVIEDO, FLA.

RESIDES
OVIEDO, FLA.

SCHOOL
TRINITY PREPARATORY SCHOOL
UNIVERSITY OF MIAMI

2024 RANKINGS

Entered the season rated as the D-backs' No. 17 prospect by MLB Pipeline.

2023 REVIEW

- In 7 games (4 starts) over 2 stints with the D-backs in his first Major League season, went 0-1 with a 4.33 ERA (13 ER in 27.0 IP).
- Made his Major League debut on Aug. 2 @ Giants (2 ER in 4.2 IP)...was the second D-backs starting pitcher to make their MLB debut @ Giants (last: Alex Young on June 27, 2019).
- Appeared in 3 games in relief and went 0-0 with a 1.93 ERA (2 ER in 9.2 IP),
 0.75 WHIP and .206 opponent avg....walked just 4 of his 111 batters faced.
- Ranked among Pacific Coast League leaders at the time of his selection in innings pitched (2nd, 103.0), strikeouts (2nd, 104), games started (T-3rd, 20), WHIP (3rd, 1.38), opponent average (7th, .274) and ERA (8th, 6.38).
- Optioned to Triple-A Reno on Sept. 4...went 1-1 with a 4.05 ERA (6 ER in 13.1 IP) in his final 3 starts with the Aces.
- Recalled by Arizona on Sept. 22 and made 1 relief appearance @ Yankees (1 ER in 2.2 IP, 2 K).
- Optioned to Triple-A Reno on Sept. 25.
- Went 5-9 with a 6.11 ERA (79 ER in 116.1 IP) and 118 strikeouts in 23 starts with the Aces.

POSTSEASON: Was on the National League Championship Series roster... tossed a scoreless inning in Game 2 @ Phillies and a scoreless inning in Game 6 at home.

THAT FIRST K

Recorded his first Major League strikeout after video review overturned the original ruling (hit-by-pitch)...the review revealed that the pitch tipped off the knob of leadoff batter Lamont Wade Jr.'s bat and was then trapped by catcher, Jose Herrera, in his inner thigh area.

"I basically threw one right at [Wade] and Jose did a great job putting his cup on today and we got the strikeout," Cecconi told the Associated Press. "It was like, 'Oh my goodness, that's one way to get the first one."

IT'S ALL ABOUT THE U

- Attended the University of Miami from 2019-20.
- Originally selected by the Orioles in the 38th round of the 2018 First-Year Player draft out of Trinity Prep School (Fla.) but did not sign.

CAREER RECORD		D [+ MiLB l	[+ MILB INJURY REHAB]	
YEAR	ORG	TEAM	LEVEL	
2021	ΑZ	Hillsboro	High-A	
2022	ΑZ	Amarillo	AA	
2023	ΑZ	Reno	AAA	
	ΑZ	D-BACKS	MLB	

Participated in the 2023 D-backs Celebrity Golf Classic at Talking Stick Golf Club...the proceeds



benefited non-profits that impact the lives of veterans, including USO Arizona, Folds of Honor, Military Assistance Mission, Soldier's Best Friend, Catholic Charities MANA House, Marine Corps Scholarship Foundation, Tragedy Assistance Program for Survivors (TAPS) and more.

FALL BALLER

Played for Salt River in the 2021 Arizona Fall League, going 1-0 with a 2.40 ERA (4 ER in 15.0 IP), 14 strikeouts in 5 games (3 starts).

• In 26 games (25 starts) with Double-A Amarillo, went 7-6 with a 4.37 ERA (63 ER in 129.2 IP)



and 127 strikeouts...ranked among Texas League leaders in ERA (3rd), innings (4th), WHIP (5th, 1.32), opponent avg. (5th, .266), starts (T-5th) and strikeouts (7th).

Ranked as the D-backs' No. 12 prospect by Baseball America.

Went 4-2 with a 4.12 ERA (27 ER in 59.0 IP) and 63 strikeouts in 12 games with High-A Hillsboro.



CAREER TRANSACTIONS

Signed by D-backs as first-round selection in First-Year Player Draft (June
 Injured List: right elbow tendinitis (Aug. 1, 2021-end of season).
 Injured List: (June 30-July 7, 2022).

MLB FIRSTS: GAME — Aug. 2, 2023 @ SF (ND; 2 ER in 4.2 IP) ◆ STRIKEOUT — Aug. 2, 2023 @ SF (L. Wade Jr.) ◆ WIN — N/A





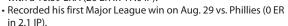


2023 REVIEW

- Went 1-0 with a 4.06 ERA (14 ER in 31.0 IP) over 29 games in his third season with Arizona.
- Set career highs in games, innings and strikeouts (26).
- Recorded the second win of his D-backs' career on Sept. 17 vs. Cubs (first: Aug. 29, 2022 vs. Phillies).
- Boasted a career and team-high 12-game scoreless home streak from July 25-Sept. 30...went 1-0 over 12.2 innings with 8 strikeouts and a 1.11 WHIP in that span.
- Was scoreless in 10 of his final 12 road games and owned a 3.09 ERA (4 ER in 11.2 IP) with 9 strikeouts.
- In September, went 1-0 with a 0.77 ERA (1 ER in 11.2 IP) and 0.94 WHIP over 12 games.
- Stranded 16 of his 20 inherited runners over 29 games with 26 strikeouts.
- Went 3-0 with 4 saves, a 3.13 ERA (11 ER in 31.2 IP), 0.95 WHIP and 36 strikeouts over 27 games with Triple-A Reno.

POSTSEASON: Owned a 1.35 ERA (1 ER in 6.2 IP), 0.90 WHIP and 8 strikeouts over 7 games.

•	Appeared in 15 games over 4 stints with the D-backs, going 1-1	
	with a 10.59 ERA (20 ER in 17.0 IP).	



- From Aug. 21-Sept. 23, 8 of his 9 appearances were scoreless.
- · Allowed 1 hit or fewer in 12 of his 15 outings.
- Surrendered just 1 homer (90 BF) in all 15 games with Arizona.
- Went 3-2 with a 3.99 ERA (21 ER in 47.1 IP) and 74 strikeouts in 27 games (3 starts) for Triple-A Reno.

 Appeared in 3 games with the D-backs in his first Major I 	League 🕳	ı
season and posted a 2.70 ERA (1 ER in 3.1 IP).		
		4

- Made his Major League debut on Sept. 19 @ Astros (0.2 IP).
- Combined to go 9-7 with a 4.93 ERA (61 ER in 111.1 IP) and 126 strikeouts in 23 starts between High-A Hillsboro, Double-A Amarillo and Triple-A Reno.
- Earned 2 Pitcher of the Week awards: High-A West (May 10-16) and Double-A Central (July 26-Aug. 1).
- Tossed a 7.0-inning no-hitter on Aug. 1 vs. San Antonio (with Amarillo).

CAREER	RECOR	D [+ Milb Injur	RY REHABI
YEAR	ORG	TEAM	LEVEL
2016	ΑZ	DSL D-backs	R
2017	Injur	ed - Did not play	
2018	ΑZ	AZL D-backs	R
	ΑZ	Hillsboro	SS-A
2019	ΑZ	Hillsboro	SS-A
	ΑZ	Kane County	Α
2020	ΑZ	Alternate Trainir	ng Site
2021	ΑZ	Hillsboro	High-A
	ΑZ	Amarillo	AA
	ΑZ	Reno	AAA
	ΑZ	D-BACKS	MLB
2022	ΑZ	Reno	AAA
	ΑZ	D-BACKS	MLB
2023	ΑZ	Reno	AAA
	ΑZ	D-BACKS	MLB

Originally signed by Arizona as an infielder in 2015 but does not have a professional plate appearance.



Missed all of the 2017 season due to left wrist surgery after falling on his hand that March.



GETTING A (NEW) GRIP

Credits former D-backs assistant pitching coach and current Angels pitching coach, Barry Enright, for changing his breaking ball grip to a spike-curveball during the 2019 Spring Training.

DOMINICAN DREAMS

- Fulfilled a lifelong dream by playing his first season in the Dominican Winter League with his favorite team, Licey, and helped lead them to a league title in the 2022-23 season...owned a 2.38 ERA (3 ER in 11.1 IP) with 17 strikeouts over 13 games.
- Was part of the championship parade through the streets of Santo Domingo with teammates that culminated in a stadium rally.
- Played his second season with Licey and helped them repeat as champs in the 2023-24 season...went 1-0, allowing 1 hit in 3 regular season games.

"To be able to contribute as much as I could so we could come out champions is a very beautiful thing. It's huge. It was a dream come true. To be a part of the twenty-third title gives me a feeling of pride and honor. I'm just so grateful for the blessing and the opportunity Licey gave me."



CAREER TRANSACTIONS

- Signed by D-backs as a non-drafted free agent (Nov. 24, 2015) [signed by D-backs as a non-d
- MLB FIRSTS: GAME Sept. 19, 2021 @ HOU (ND; 0 ER in 0.2 IP) ◆ STRIKEOUT Sept. 19, 2021 @ HOU (J. Altuve) ◆ WIN Aug. 29, 2022 vs. PHI (0 ER in 2.1 IP)



② @zac_gallen \chi @zacgallen23 B/T: MLB SERVICE SIGNED THRU 6-2 / 195 R/R 4.100 2024

SCHOOL BISHOP EUSTACE H.S. UNIVERSITY OF NORTH CAROLINA

2023 REVIEW

- Named the D-backs' Most Valuable Pitcher by the Arizona chapter of the BBWAA for the third time after going 17-9 with a 3.47 ERA (81 ER in 210.0 IP) and 220 strikeouts over 34 starts in his fifth season with Arizona.
- Set career highs in virtually all categories, including wins, quality starts (20), starts, innings and strikeouts.
- Ranked among qualifying National League leaders in innings pitched (2nd), starts (2nd), wins (2nd), strikeouts (3rd), WHIP (6th, 1.12), win percentage (6th, .654), ERA (7th) and opponent average (T-9th, .238).
- Finished fourth among National League starting pitchers with a 4.3 bWAR.
- · His 2.47 home ERA ranked third-best in the Majors, behind Logan Webb/SF (2.26) and Kodai Senga/NYM (2.42).
- Ranked among D-backs pitchers in franchise history in career home starts (min. 50 GS) in ERA (1st, 2.84), WHIP (1st, 1.05), home runs allowed (T-1st, 34), strikeouts per 9.0 innings (3rd, 10.27), walks (4th, 87), strikeout-to-walk ratio (4th, 4.20), wins (7th, 24) and strikeouts (7th, 365).
- His .081 opponent average with runners in scoring position at home was the best in the Majors, ahead of Justin Verlander/HOU (.164) and fellow Dback, Merrill Kelly (.167).
- In 16 home games, went 12-3 with a 2.47 ERA (28 ER in 102.0 IP), 120 strikeouts, 1.03 WHIP, .230 opponent average and 7 home runs allowed.
- Tossed his first career 9.0-inning shutout on Sept. 8 @ Cubs with 3 hits and 1 walk allowed while recording 9 strikeouts...became the fourth D-backs pitcher (sixth time) to toss 9.0+ innings, with 0 runs, 3 or fewer hits, 1 or fewer walks and 9+ strikeouts in a game(also: Curt Schilling on April 10, 2001 and May 14, 2003; Randy Johnson on Sept. 14, 2003 and May 18, 2004; Ian Kennedy on April 25, 2011).
- Eclipsed 200.0 innings pitched, becoming the 21st D-backs pitcher to reach the feat (last: Merrill Kelly in 2022).
- Owned a 21.8 scoreless streak from April 10-May 2 (first inning). POSTSEASON: Went 2-3 with a 4.54 ERA (17 ER in 33.2 IP) over 6 starts.

2023 POSTSEASON HIGHLIGHTS

- Won the series-clincher in Game 2 of the National League Wild Card @ Brewers (2 ER in 6.0 IP).
- Won Game 2 of the NLDS @ Dodgers (2 ER in 5.1 IP).
- Took a no-hitter into the seventh inning of Game 5 of the World Series vs. Rangers before allowing 3 hits with 6 strikeouts and 1 walk (L; 1 ER in 6.1 IP).
- · Along with Gerrit Cole, was the only pitcher in the Majors in 2023 to toss 200.0+ innings and record 200+ strikeouts.
- Became the sixth D-backs pitcher in club history (12 total times) with 200.0+ innings and 200+ strikeouts in the same season along
 - with Randy Johnson (5x), Dan Haren (2x), Curt Schilling (2x), Patrick Corbin (1x) and Zack Greinke (1x) (last: Corbin in 2018).
- Became the first D-backs pitcher to record 200+ strikeouts in a season since Robbie Ray in 2019 and seventh overall.

PLAYER-OF-THE-WEEK

Selected as National League Player-of-the-Week for April 10-16, 2023 after going 2-0 over 13.2 scoreless innings in 2 games, with 5 hits, 1 walk and 18 strikeouts.



CAREER	RECOR	D [+ Milb inju	RY REHAB]
YEAR	ORG	TEAM	LEVEL
2016	STL	GCL Cardinals	R
2017	STL	Palm Beach	A-Adv.
	STL	Springfield	AA
	STL	Memphis	AAA
2018	MIA	New Orleans	AAA
2019	MIA	New Orleans	AAA
	MIA	MARLINS	MLB
	ΑZ	D-BACKS	MLB
2020	ΑZ	D-BACKS	MLB
2021	ΑZ	D-BACKS	MLB
2022	ΑZ	D-BACKS	MLB
2023	ΑZ	D-BACKS	MLB

- Named to his first All-Star Game in 2023 and earned the starting nod...tossed 1.0 scoreless inning with 1 strikeout.
- At 27 years old, became the youngest D-backs pitcher, third overall (fourth time) and first since Curt Schilling (35 in 2002) to start an All-Star Game (also: Randy Johnson; 36 in 2000 and 37 in 2001.
- · Was the youngest NL starting pitcher since Matt Harvey/NYM in 2013 (24).
- Was 1 of 4 D-backs named to the National League team along with Corbin Carroll, Lourdes Gurriel Jr. and Geraldo Perdomo.

CY YOUNG RACE

Finished third in the Cy Young Award voting, receiving 1 first-place vote and 3 second-place votes.

2023 NATIONAL LEAGUE CY YOUNG **FINAL POINT TOTALS**

BLAKE SNELL / SD	204
LOGAN WEBB / SF	86
ZAC GALLEN / AZ	68
SPENCER STRIDER / ATL	64
JUSTIN STEELE / CHC	32

ALL-MLB SQUAD

Earned 2023 All-MLB First-Team honors with fellow D-back, Corbin Carroll...joined Gerrit



Cole/NYY, Shohei Ohtani/LAA, Blake Snell/SD and Spencer Strider/ATL as the 5 starters selected.

MEDIA

• Named the D-backs' Most Valuable Pitcher by the Arizona chapter of the BBWAA after going 12-4 with a 2.54 ERA (52 ER in 184.0 IP) and 192 strikeouts in 31 starts.



- Set career highs in virtually all categories, including wins, starts, innings and strikeouts.
- Set a D-backs single-season record for lowest opponent average (.186), breaking Randy Johnson's previous mark of .197 set in 2004...additionally, his 0.91 WHIP was second to only Johnson's 0.90 ledger in 2004.
- Led the NL in WHIP and opponent average...also ranked among NL leaders in win pct. (T-2nd, .750), ERA (4th), quality starts (T-7th, 19), strikeouts (8th) and innings (10th).
- Boasted a 2.49 ERA (25 ER in 90.1 IP) at home, the third-lowest mark in franchise history behind Randy Johnson in 2002 (2.12) and '04 (2.47)...the 2.59 road ERA was also the eighth lowest in a season in club history.

HOF WORTHY

- Established the D-backs' all-time record for consecutive scoreless innings (44.1) from Aug. 8-Sept. 11, 2022, surpassing Brandon Webb's 42.0-inning stretch (July 20-Aug. 17, 2007) and was the longest in the Majors since Zack Greinke's/LAD 45.2-scoreless frames in 2015.
- His game-worn cleats were sent to the National Baseball Hall of Fame in Cooperstown.

PITCHER OF THE MONTH

Named 2022 NL Pitcher of the Month for August after going 5-0 with a Major League-best 0.68 ERA.

- Posted back-to-back Pitcher of the Month honors with Merrill Kelly (July) in 2022, marking only the second time in franchise history where 2 D-back pitchers won the award in consecutive months (2002; Randy Johnson in April and Curt Schilling in May).
- The last NL club to win the award in consecutive months was the 2019 Cardinals (Aug./Sept. by Jack Flaherty) and the last NL club to feature back-to-back different winners was the 2019 Nationals (Max Scherzer in June and Stephen Strasburg in July).



- Went 4-10 with a 4.30 ERA (58 ER in 121.1 IP) and 139 strikeouts.
- Missed the start of the season due to a right forearm hairline stress fracture of radial head and was reinstated from the 10day injured list on April 12.
- Averaged 93.0 MPH on fastballs, up from 90.8 in 2020 [includes
 4-seamers, cutters and sinkers]...his 2.2 MPH increase tied for seventh most in MLB.

BOBBLEHEAD-WORTHY

Was featured on his first career bobblehead on April 22, 2023 that commemorated his franchise record scoreless-inning streak of 44.1 from Aug. 8-Sept. 11, 2022.



A HISTORIC DH DAY

- Tossed first shutout (7.0 innings) on April 25, 2021 @ Braves [GM 1]...did not allow a hit in the first 5.1 innings before Freddie Freeman's single.
- Madison Bumgarner threw a 7.0-inning "no-hitter" in Game 2.
- The combined 1 hit allowed was the fewest in a 7.0-inning doubleheader in baseball history.

BREAK ON THROUGH...

Moved to the third-base side of the rubber in 2018 Spring Training at the suggestion of Chris Michalak, Miami's Minor League pitching coordinator, to help his deception.

ANOTHER MLB RECORD

Set the Major League record in 2021 with 23 starts allowing 3 or fewer earned runs to begin a career (no prior relief outings), surpassing the 21-game stretch by Aaron Sele/BOS, June 23, 1993-April 19, 1994.

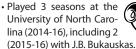
HIGH SCHOOL DAYS

Is a 2013 graduate of Bishop Eustace Prep School in Pennsauken Township, N.J....was teammates with Devin Smeltzer.

NO T-BALL FOR ME

- At age 5, refused to play T-ball and wanted to play with the "big boys," leading his dad to coach in the Somerdale Little League and draft his son in the third round onto a team with 7-to-9 year old kids.
- According to a 2016 article by The Courier Post, when Gallen was 9, Somerdale officials wanted him placed in the 10-12 age group because he was too dominant and kids were "scared" to face him.

- Named the D-backs' Most Valuable Pitcher by the Arizona Chapter of the BBWAA after going 3-2 with a 2.75 ERA and a 1.11 WHIP in 12 starts.
- Tied for ninth in NL Cy Young voting (2 5th-place votes).
- Ranked among NL leaders in quality starts (T-2nd, 9), ERA (6th), opponent avg. (6th, .210), hits per 9.0 IP (6th, 6.88) and innings (7th, 72.0).



 Lived with Bukauskas in 2016 at Chapel Hill and roomed together once again in Spring Training in 2019 (Florida) and 2020 (Arizona).

THE MILKMAN COMETH

Nicknamed "The Milkman" by a UNC broadcaster (up for debate why - because of his last name or because he "always delivered").

BE LIKE MIKE

• Switched his uniform to No. 23 prior to the 2020 season (wore No. 59 with Arizona in 2019).



 Grew up a big fan of Michael Jordan and wore No. 23 for his sophomore and junior seasons at UNC.

"I was definitely a huge Michael Jordan fan and when his number was available to wear at UNC, I thought it'd be cool to wear No. 23 in Carolina blue like M.J."

BASEBALL OPERATIONS

• Went 3-6 with a 2.81 ERA in 15 starts between the Marlins and D-backs...also went 9-1 with a 1.77 ERA in 14 starts with Triple-A New Orleans.

- Named Pacific Coast League Pitcher of the Week 3 times.
- Led the Minors in strikeouts (112) at the time of his promotion.

NOT A PHILLIE PHANATIC

- Grew up in Gibbsboro, N.J., 10 miles east of Citizens Bank Park.
- Despite growing up a St. Louis Cardinals fan, Gallen wanted to miss his first day ever of school to attend Philadelphia's World Series Parade on Friday, Oct. 31, 2008, but his mom said no because "he wasn't a Phillies fan."
- Wore No. 25 in honor of Mark McGwire until he was 11 years old.
- Won his first-ever game @ Citizens Bank Park on Aug. 26, 2021.

CAREER TRANSACTIONS

- Signed by Cardinals as a third-round selection in First-Year Player Draft Traded to D-backs for INF Jazz Chisholm (July 31, 2019).
- (June 21, 2016) [signed by: Charles Peterson].

 Injured List: right forearm hairline stress fracture (March 29-April 12, 2021).

 Traded to Marlins with LHP David Castano, OF Magneuris Sierra and RHP

 Injured List: sprained right elbow (May 9-June 16, 2021).
 - Sandy Alcantara for OF Marcell Ozuna (Dec. 14, 2017).

 Injured List: strained right hamstring (July 3-16, 2021).

MLB FIRSTS: GAME — June 20, 2019 @ STL (ND; 1 ER in 5.0 IP) ◆ STRIKEOUT — June 20, 2019 @ STL (P. DeJong) ◆ WIN — July 24, 2019 @ CWS (0 ER in 7.0 IP)





PLAYERS



KEVIN GINKEL H/W: MLB SERVICE SIGNED THRU 6-4 / 210 L/R 3.033 2024

MARCH 24, 1994 (29) SAN DIEGO, CALIF RESIDES SCOTTSDALE, ARIZ. SCHOOL EL CAPITAN H.S. SOUTHWESTERN COLLEGE

2023 REVIEW

- Went 9-1 with 4 saves, a 2.48 ERA (18 ER in 65.1 IP), 0.98 WHIP and 70 strikeouts over 60 games in his fifth season with Arizona.
- Set career highs in games, innings, wins, saves, strikeouts and WHIP.
- Finished tied for first in wins (also: Alexis Díaz/CIN and Tanner Scott/MIA) and seventh in WHIP among National League relievers [min. 40 games].
- Became the first D-backs pitcher to record 9 wins with no losses in a season, surpassing Micah Owings' 8-0 mark in 2011...was 1 win shy of tying Oscar Villareal's franchise record 10 wins by a reliever set in 2003.
- In 32 home games, went 3-0 with 2 saves, a 2.41 ERA (9 ER in 33.2 IP), 0.89 WHIP and 35 strikeouts.
- Over 28 road games, went 6-1 with 2 saves, a 2.56 ERA (9 ER in 31.2 IP), 1.07 WHIP and 35 strikeouts.
- Posted a career high 11-game (12.1 IP) scoreless streak from June 1-July 18...went 2-0 with 1 save, a 0.32 WHIP and 12 strikeouts in the span.
- Among relievers since June 1 [min. 30 games], was tied for first in wins (8), second in opponent avg. (.135), third in OPS (.443) and fifth in WHIP (0.80).
- From April 19-July 18, recorded a season-best 11 straight road games without an earned run (15.0 IP, 54 BF) with 15 strikeouts and only 4 walks.
- Recorded saves in back-to-back games for the first time on July 18-19.
- Recorded 11 straight scoreless games at home from June 1-Aug. 12 (11.0 IP) with a 0.27 WHIP and 11 strikeouts.
- Limited righties to .184 (25-for-136) with 42 strikeouts, while lefties hit .178 (16-for-90) with 28 strikeouts.
- Held opponents to a .221 avg. (17-for-77) with runners on base.
- Limited opponents to .162 (19-for-117) off his slider and .229 (22-for-96) off his 4-seamer with a 40.4 whiff pct.
- Increased the speed on his slider to a career-best 86.7 mph, up from his previous high 85.4 from last season.

POSTSEASON: Did not allow a run in 10 games, going 1-0 over 11.2 innings with 15 strikeouts, a 1.11 WHIP and .195 opponent avg.

2023 POSTSEASON HIGHLIGHTS

- · Set an all-time franchise record by a reliever with 10 consecutive scoreless games to begin a Postseason career...previous franchise high was 5 games by Brandon Lyon (Oct. 3-15, 2007) and Tony Peña (Oct. 4-14, 2007)...fellow D-back Ryan Thompson recorded 11 straight scoreless relief outings to start his Postseason career dating back to Sept. 30, 2020 with the Rays.
- •Earned his first career Postseason win in Game 4 of the NLCS vs. Phillies.
- Appeared in 30 games in his fourth season, going 1-1 with 1 save, a 3.38 ERA (11 ER in 29.1 IP) and 30 strikeouts.
- 14 of his final 16 outings were scoreless (1.23 ERA; 2 ER in 14.2 IP) with a .173 opponent average.
- Owned a 1.50 ERA (3 ER in 18.0 IP) with a 0.72 WHIP in 17 road games.
- Limited lefties to a .200 average (7-for-35).

BEAR DOWN!

- Became the fifth University of Arizona Wildcat to play for the D-backs: Ed Vosberg (1999), Alan Zinter (2004), Daniel TUCSON Schlereth (2009) and Konrad Schmidt (2010, '12).
- Started Game 2 of the College World Series vs. Coastal Carolina (1 ER in 7.0 IP), striking out 10 with no walks...combined with Coastal Carolina's Mike Morrison (10 SO), to become the first set of CWS pitchers in 30 years with 10+ strikeouts in the same finals game.

CAREER	RECOR	D [+ Milb Inju	IRY REHAB]
YEAR	ORG	TEAM	LEVEL
2016	ΑZ	Hillsboro	SS-A
2017	ΑZ	Hillsboro	SS-A
	ΑZ	Kane County	Α
2018	ΑZ	Visalia	A-Adv.
	ΑZ	Jackson	AA
2019	ΑZ	Jackson	AA
	ΑZ	Reno	AAA
	ΑZ	D-BACKS	MLB
+	ΑZ	AZL D-backs	R
2020	ΑZ	D-BACKS	MLB
	ΑZ	Alternate Train	ing Site
2021	ΑZ	D-BACKS	MLB
	ΑZ	Reno	AAA
2022	ΑZ	Reno	AAA
	ΑZ	D-BACKS	MLB
2023	ΑZ	Reno	AAA
	ΑZ	D-BACKS	MLB

GIVING BACK

- In November 2023 with Pavin Smith, participated in the donation of 1,000 turkeys to St. Mary's Food Bank in Phoenix...to help raise additional funds, Ginkel donated a signed playoff jersey to be raffled.
- In December 2022, was part of the Homeward Bound Shopping Spree and accompanied 1 of 25 selected teenagers while they spent their \$250 awarded to them.

A ROCKIN' GIFT

- · In 2021, left tickets for Alice Cooper's Solid Rock Teen Center.
- Donated 1 guitar to the center for each strikeout at home (15 in '21).
- Went 0-2 with 1 save and a 6.75 ERA in 19 games with Arizona.

2020

Optioned to the Alternate Training Site on Sept. 10.

2022

NEW DELIVERY

- · Worked on a new delivery with former Major Leaguer, Luke Hagerty, before the 2019 season.
- Hagerty owns a training facility, X2 Athletic Performance, in Scottsdale.
- The delivery, where bends at the knees as he comes set, helps him "activate" his legs and stay back.

BASEBALL OPERATIONS

- Went 3-0 with 2 saves, 9 holds and a 1.48 ERA in 25 games in his first Major League season.
- Tied for the NL lead in holds after Aug. 19 with Andrew Miller/ STL and Drew Pomeranz/MIL.
- Earned his first save on Sept. 16 vs. Marlins (0 ER in 1.0 IP).

NO-NO

Combined (2.0 IP) with RHP Justin Donatella (3.0), LHP Daniel Gibson (2.0), LHP Kirby Bellow (1.0) and Brad Goldberg (1.0) to throw Double-A Jackson's first no-hitter since 1999 @ Jacksonville on June 14, 2018.

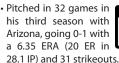
Named Southern League Pitcher of the Month and D-backs Minor League Pitcher of the Month for August 2018 after 10 scoreless outings (14.0 IP) and 20 strikeouts.

THIRD TIME'S A CHARM

Selected in the 16th round of the 2014 draft (Giants) and the 26th round in 2015 (Red Sox), but decided to return to school both times.

JAGUAR PRIDE

Played 2 seasons (2014-15) at Southwestern Community College in Chula Vista, Calif. prior to transferring to the University of Arizona.





- Began the season with Arizona and was then optioned to Triple-A Reno in June.
- Placed on the Aces' 7-day IL after 1 game...moved to Reno's 60-day list on July 29 and transferred to the Dbacks' 60-day injured list on Sept. 15 (right elbow inflammation).

FALL BALLER

Played for Salt River in the 2018 Arizona Fall League, going 1-0 with 1 save, a 2.53 ERA, 17 strikeouts (14.3 K/9 IP) and 2 walks in 10 games.

CAREER TRANSACTIONS


• Signed by D-backs as 22nd-round selection in the First-Year Player Draft

• Injured List: right elbow tendinitis (June 1-July 5, 2019).

(June 7, 2016) [signed by Doyle Wilson].

• Injured List: right elbow inflammation (June 26, 2021-end of season).

MLB FIRSTS: GAME - Aug. 5, 2019 vs. PHI (ND; 0 ER in 0.2 IP) ♦ STRIKEOUT - Aug. 5, 2019 vs. PHI (J. Realmuto) ♦ WIN - Aug. 13, 2019 @ COL (0 ER in 2.0 IP)



BASEBALL OPERATIONS



RANDAL GRICHUK

(O) @rgrich15

H/W:	B/T:	MLB SERVICE	SIGNED THRU
6-1 / 210	R/R	9.033	2024

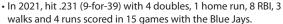
AUGUST 13, 1991 (32) RESIDES PHOENIX, ARIZ.

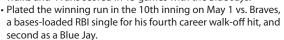
SCHOOL LAMAR CONSOLIDATED H.S.

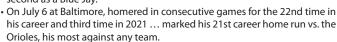
2023 REVIEW

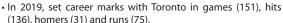
- In 2023, hit .267 (116-for-434)/.321 OBP/.459 SLG/.779 OPS with 31 doubles, 2 triples, 16 home runs and 44 RBI over 118 games between the Rockies and Angels...appeared in 65 games in left field, 27 in right, 22 in center and 11 at designated hitter.
- Batted .308 (74-for-240)/.861 OPS with 19 doubles, 1 triple, 8 homers and 27 RBI in 64 games with the Rockies before being traded to the Angels on July 30, 2023...in 54 games with the Angels, hit .216 (42-for-194) with 12 doubles, 1 triple, 8 homers and 17 RBI.
- Hit .259 (131-for-506) with 21 doubles, 3 triples, 19 home runs, 73 RBI and 24 walks in 141 games with the Rockies.
- · Recorded his eighth season of double-digit home runs (19) and his third with 70 or more RBI (73).











• Signed a 5-year contract extension (through 2023) on April 2.

• Nominated for the Hank Aaron Award as the Blue Jays' top hitter...was also Toronto's 2019 Roberto Clemente Award nominee.

SEASONED VET

Has played 10 Major League seasons with the Cardinals (2014-17), Blue Jays (2018-21), Rockies (2022-23) and Angels (2023)...over 1,142 career games, has hit .249 (990-for-3,968)/.321 OBP/.459 SLG/.780 OPS with 230 doubles, 26 triples, 191 homers and 556 RBI.

LITTLE LEAGUE WORLD SERIES

- Played in the Little League World Series in 2003 and 2004 for Lamar (Texas).
- Batted .632 (12-for-19) with 4 homers and 11 RBI in his 12-year-old season at the LLWS, helping Lamar to a third-place finish.

CAREER	RECOR	D [+ Milb injur	Y REHAB]
YEAR	ORG	TEAM	LEVEL
2009	LAA	AZL Angels	R
2010	LAA	AZL Angels	R
	LAA	Cedar Rapids	Α
2011	LAA	AZL Angels	R
	LAA	Cedar Rapids	Α
	LAA	Inland Empire	A-Adv.
2012	LAA		A-Adv.
2013	LAA	Arkansas	AA
2014	STL	Memphis	AAA
	STL	CARDINALS	MLB
2015	STL	CARDINALS	MLB
2016	STL	Memphis	AAA
	STL	CARDINALS	MLB
2017	STL	Palm Beach	AAA
	STL	Springfield	MLB
	STL	Memphis	AAA
	STL	CARDINALS	MLB
2018	TOR	Dunedin	Α
	TOR	New Hampshire	AA
	TOR	Buffalo	AAA
	TOR	BLUE JAYS	MLB
2019	TOR	BLUE JAYS	MLB
2020	TOR	BLUE JAYS	MLB
2021	TOR	BLUE JAYS	MLB
2022	COL	ROCKIES	MLB
2023	COL	Albuquerque	AAA
	COL	ROCKIES	MLB
	LAA	ANGELS	MLB

SOUTHPAW SUCCESS

Since 2022 against left-handed pitchers, has hit .316 (93-for-294)/.955 OPS with 20 doubles, 3 triples, 19 home runs and 52 RBI.

ALMOST A WILDCAT

Signed a national letter of intent to play baseball at University of Arizona prior to being drafted in 2009.

PERSONAL


Married to Victoria...has a son, Vincent.

CAREER TRANSACTIONS

- Signed by Angels as a first-round selection (24th overall) in First-Year Player Traded to Blue Jays for RHP Dominic Leone and RHP Conner Greene (Jan. Draft (June 20, 2009) [signed by: Kevin Ham].
- Fernando Salas (Nov. 22, 2013).
- · Disabled List: strained lower back (April 17-May 16, 2015).
- Disabled List: strained right elbow (Aug. 17-Sept. 6, 2015).
- · Disabled List: strained lower back (July 14-21, 2017).

- Traded to Cardinals with OF Peter Bourjos for INF David Freese and RHP Disabled List: sprained right knee (April 30-June 1, 2018).
 - · Traded to Rockies with cash considerations for OF Raimel Tapia and INF Adrian Pinto (March 25, 2022).
 - · Traded to Angels with INF C.J. Cron and cash considerations for LHP Mason Albright and RHP Jake Madden (July 30, 2023).
 - · Signed by D-backs as a free agent (Feb. 17, 2024).

MLB FIRSTS: GAME - April 28, 2014 vs. MIL (0-for-2) + HIT - April 29, 2014 vs. MIL (single off K. Lohse) + HOME RUN - June 7, 2014 @ TOR (solo off M. Buehrle)



LOURDES GURRIEL JR. Full Name: Lourdes Gurriel (lure-des GURR-ee-el)

H/W:	B/T:	MLB SERVICE	SIGNED THRU
6-4 / 215	R/R	5.094	2026 (CLUB OPTION FOR 2027)

DOB OCT. 10, 1993 (30) SANCTI SPÍRITUS, CUBA RESIDES MIAMI, FLA.

2023 REVIEW

- Batted .261 (144-for-551) with 35 doubles, 2 triples, 24 homers, 82 RBI and 33 walks over 145 games in his first season with the D-backs.
- Set career highs in games, runs (65), hits, doubles, homers, extra-base hits (61), total bases (255) and walks (33).
- Tied the season's third-longest hit streak in the NL at 17 games (also: Bryson Stott/PHI and Jordan Walker/STL) from May 3-26...hit .391 (27-for-69)/1.281 OPS with 7 doubles. 1 triple, 7 homers 15 RBI and 7 walks in that span.
- His 17-game hitting streak marked a career-best and was the longest by a D-back since Paul Goldschmidt in 2012 (also 17).
- Tied for the third-longest streak in the Majors with 1+ extra-base hits in 7 consecutive games from May 10-17 (also: 3 others), behind Max Muncy/LAD (9) and Christopher Morel/CHC (8) for the top spot.
- Hit his first homer as a D-back on April 12 vs. Brewers (3-run HR off J. Junk).
- Recorded his first walk-off as a D-back (second of his career) on May 14 vs. Giants with an RBI-double in the bottom of the ninth inning.
- Recorded his first 2-homer game with Arizona (seventh of his career) on May 7 vs. Nationals (last: Sept. 12, 2021 @ Orioles).
- Posted his second 4-hit effort of the season on May 22 and came a triple shy of hitting for the cycle.
- Hit his sixth career grand slam (first with Arizona) on June 30 @ Angels.
- Recorded his first pinch-hit homer in the Majors on Aug. 13 vs. Padres in the bottom of the seventh inning...was the third pinch-hit of his career (previous: 2 singles with Toronto).
- Batted .301 (44-for-146)/.363 OBP vs. left-handers with 8 doubles, 1 triple, 4 homers and 21 RBI.
- On Dec. 22, agreed to terms on a 3-year contract through 2026 with a team option for 2027.

POSTSEASON: Hit .273 (18-for-66) with 3 doubles, 3 homers and 11 RBI over 17 games, including 5 multi-hit efforts in his second career Postseason.

- Selected as an All-Star for the first time as 1 of 4 Phase 2 National League outfielder finalists...entered as a defensive sub in left field in the fifth inning for teammate Corbin Carroll and went 1-for-2.
- Became the club's eighth outfielder (13 selections overall) and 16th position player (24 overall).
- Hit .263 (80-for-304) with 21 doubles, 2 triples, 15 homers and 54 RBI heading into the All-Star Break.

2023 POSTSEASON

- Ranked among team leaders in hits (T-2nd), RBI (T-2nd), extra-base hits (T-2nd, 6), total bases (2nd, 30), doubles (T-3rd) and homers (T-3rd).
- His 7-game hitting-streak tied Stephen Drew (2007) for third-longest in D-backs' Postseason history, behind Ketel Marte (20 in 2017-23) and Geraldo Perdomo (8 in 2023).
- Hit in 9 of his final 10 games...batted .351 (13-for-37)/.943 OPS with 2 doubles, 2 homers and 7 RBI.

U

2022 ■ ■

- Hit .291 (132-for-453)/.343 OBP with 32 doubles, 1 triple, 5 homers and 52 RBI in 121 games in his fifth season in Toronto.
- Owned the third-best AVG among left fielders in MLB (min. 400 AB) behind A. Benintendi/NYY (.304) and S. Kwan/CLE (.298).
- Reached base in a career-best 20-straight games July 12-Aug. 7 (.370; 30-for-81) with 5 doubles, 10 RBI and 7 walks.
- Hit .295 (107-for-363)/.352 OBP with 24 doubles, 1 triple, 5 homers and 44 RBI in 121 games off right-handers.
- Tied a Toronto franchise high with a 6-hit performance (6-for-7) on July 22 @ Red Sox (also: Frank Catalanotto, 2004).
- In 13 games at DH, hit .327 (16-for-49) with 3 doubles, 2 homers and 4 RBI.

CAREER	RECORI) [+ Milb injur	Y REHAB]
YEAR	ORG	TEAM	LEVEL
2010	CUB	Sancti Spíritus	Fgn.
2011	CUB	Sancti Spíritus	Fgn.
2012	CUB	Sancti Spíritus	Fgn.
2013	CUB	La Habana	Fgn.
2014	CUB	La Habana	Fgn.
2015	CUB	La Habana	Fgn.
2016	CUB	La Habana	Fgn.
2017	TOR	Dunedin	High-A
	TOR	New Hampshire	AA
2018	TOR	New Hampshire	AA
	TOR	Buffalo	AAA
	TOR	BLUE JAYS	MLB
2019	TOR	BLUE JAYS	MLB
	TOR	Buffalo	AAA
2020	TOR	BLUE JAYS	MLB
2021	TOR	BLUE JAYS	MLB
2022	TOR	BLUE JAYS	MLB
2023	AZ	D-BACKS	MLB

MOST DEFENSIVE RUNS SAVED AMONG LF FROM 2021-23			
STEVEN KWAN 37			
LOURDES GURRIEL JR.	23		
IAN HAPP	17		
DAULTON VARSHO	15		
TYLER O'NEILL	13		
AUSTIN HAYS	13		

MOST OUTFIELD ASSISTS IN MLB From 2020-23			
HUNTER RENFROE	36		
TEOSCAR HERNÁNDEZ	35		
LOURDES GURRIEL JR.	30		
ADOLIS GARCÍA	28		
CHARLIE BLACKMON	26		
NICK CASTELLANOS	26		

SUPERSTAR CAMP

- Served as the celebrity coach in the D-backs' Superstar Baseball Camp in June 2023 at Chase Field for kids ages 7-12.
- The kids received a Gurriel t-shirt, participated in baseball drills and instructional stations and culminated the day with an autograph session and lunch.

BASEBALL OPERATIONS

PIÑA POWER!

- When older brother, Yuli, was called up to the Astros in 2016, he gained attention because of his unique hairstyle, which sprouted up and flowed in different directions and drew comparison to a pineapple... with his success at the plate, he was given the nickname "La Piña" (The Pineapple) and the phrase "Piña Power" (Pineapple Power) was created.
- When Lourdes Jr. made his debut with Toronto, he followed the look Yuli had created and continues to sport it with a different hair color each season...in his first season with Arizona he chose purple.

"Very naturally, people started comparing [his hairstyle] with a pineapple. The results began to come and then the name 'Piña Power' came about. Then I came to Toronto with the same flow and they gave me the same nickname. It's something that just came naturally over the days."

FAMILIA DE BÉISBOL

- Older brother, Yulieski "Yuli" is a 2-time World Series champion with the Astros, who played 15 seasons in the Cuban National Series (2001-15).
- Father, Lourdes Sr., is a legend in Cuban baseball and played over 1,700 games in the CNS...played 15 years with the national team and won a Most Valuable Player award, 2 batting titles and a Gold Medal in the 1992 Barcelona Olympics...went on to manage in the CNS for over a decade.
- Eldest brother, Yunieski, played nearly 2 decades in the CNS.

HAVE A DAY, BRO!

Became the first set of brothers in MLB history with multi-homer efforts on the same day on Sept. 21, 2018 (Lourdes vs. Rays and Yuli vs. Angels).

FAMILY JOKESTER

Is considered by his 2 older brothers as the more playful one and jokester among the 3 Gurriel brothers.

"He has always been the more cheerful one, always playful with us. Our oldest brother, [Yunieski] is the one who jokes less. So he is the one that always cheers up the family in that aspect."

Yuli Gurriel on Lourdes Jr.

33 RBI with the Blue Jays.

- Batted .276 (138-for-500)/.319 OBP with 28 doubles, 2 triples, 21 homers, 84 RBI and 32 walks in 141 games with Toronto.
- Led the AL with a .368 average with runners in scoring position.
- Finished as a runner up in the Rawlings Gold Glove Award voting (LF-AL) for a second straight season.
- His 12 outfield assists tied for fifth most in the Majors and led all left fielders.
- Led the Majors with 30 RBI in the month of September.
 Hit .308 (64-for-208)/.348 OBP with 14 doubles, 11 homers and
- Ranked among AL leaders in average (6th) and hits (T-7th).
- Earned his first Gold Glove nomination after leading all left fielders in chances (104) and put-outs (100) while his 3 assists tied for sixth.

POSTSEASON: Appeared in 2 games in the AL Wild Card Series @ Rays...batted .250 (2-for-8) with 1 double.

- Appeared in 65 games in his first MLB season, hitting .281 (70-for-249) with 8 doubles, 11 home runs and 35 RBI.
- Ranked among AL rookies [min. 200 PA] in average (4th), slugging pct. (6th, .446) and OPS (7th, .755).

26-for-54)/1.204 OPS with 3 doubles, 3 homers and 10 RBI.

- Boasted an 11-game multi-hit streak from July 11-29 to set a Blue Jays franchise mark and tie "Shoeless" Joe Jackson (1912) and Sam Rice (1925) for
- the longest steak of its kind in AL history.

 Notched a career-high 12-game hitting streak from July 11-Aug. 24 (.481;
- Named AL Rookie of the Month in July after hitting a league-leading .423 (30-for-71)/1.086 OPS with 4 doubles, 4 homers and 14 RBI.

SWEET 16

Made his professional debut at age 16 in the Cuban National Series, the country's top league, with Sancti Spítitus in 2010.

Won a gold medal for Cuba in the 2014 Central American and Caribbean Games.



CREAM OF THE CROP

- Was rated as the sixth-best international prospect in the 2016 class.
- Defected from Cuba in February while competing in the Caribbean Series in the Dominican Republic.
- In September, held a showcase of his skills with over 100 scouts in attendance at Estadio Nacional Rod Carew (Rod Carew Stadium) located in Panama City, Panama.

Became the sixth player in Blue Jays history to record a straight steal of home plate on April 9, 2019 @ Red Sox.



 Has made 417 career starts in left field, 89 at DH, 40 at shortstop, 31 at second base and 10 at first.



 Split time at shortstop (46 games) and second base (24 games) during his first season in the Majors in 2018 before moving primarily to left field the following year.

A GAMER

Enjoys playing Play-Station in his free



time and says the FIFA soccer games are his all-time favorite.

PERSONAL

Married to Jennifer...has 3 children: Mason, Jan Lucas and Jordan.

CAREER TRANSACTIONS

- Signed by Blue Jays as a non-drafted free agent (Nov. 12, 2016).
- Disabled List: strained right hamstring (April 6-18, 2017).
 Disabled List: strained right hamstring (April 20-June 18, 2017).
- Disabled List: concussion (July 15-21, 2018).
- Disabled List: sprained left ankle (July 30-Aug. 23, 2018).
- Injured List: strained left quad (Aug. 9-Sept. 13, 2019).
- Injured List: appendectomy (Sept. 25-end of season).
- Injured List: (April 10-11, 2021)
- Injured List: strained left hamstring (Sept. 8, 2022-end of season).
- Traded to D-backs with C Gabriel Moreno for OF Daulton Varsho (Dec. 23, 2022).
- Signed by D-backs as a free agent (Dec. 22, 2023).



TOMMY HENRY

O. @_tommy_henry_28

H/W:	B/T:	MLB SERVICE	SIGNED THRU
6-3 / 205	L/L	1.053	2024

RESIDES
GRAND RAPIDS, MICH. SCHOOL PORTAGE NORTHERN H.S.

UNIVERISTY OF MICHIGAN

2023 REVIEW

- In his first full season with the D-backs, went 5-4 with a 4.15 ERA (41 ER in 89.0.0 IP) in 17 games (16 starts).
- Began the season with Triple-A Reno, going 1-0 with a 6.33 ERA (15 ER in 21.1 IP) and 22 strikeouts in 4 starts.
- · Recalled by the D-backs on April 24.
- On May 27 vs. Red Sox, retired 4 of the 5 batters faced over 1.1 scoreless innings in relief, marking his first professional career appearance out of the bullpen after a combined 66 starts between the Minors and Majors.
- On May 31 vs Rockies, tossed 7.0 scoreless innings for the first time in his career and tied a career high with 7 strikeouts (also: Aug. 19, 2022 vs. Cardinals)...also allowed a career-low 2 hits.
- In his 5 starts in June, Arizona went 5-0 and he recorded 24 strikeouts over 27.1 innings.
- · Walked 2 or fewer batters in 11 of his 16 starts.
- Did not pitch after July 28 after he was placed on the 15-day injured list on July 30 (left elbow inflammation)...was transferred to the 60-day injured list on Aug. 19.





FAMILY IS EVERYTHING

Over 100 friends and family made the trip to Cleveland, just 4 hours away from his hometown, to watch Henry's Major League debut on Aug. 3, 2022.

"It's a testament to their ability to be flexible, but also the willingness to travel and put in all the time," Henry said. "So, it's cool that they're still able to do that even at this level and at this time. I'm grateful for it. It's fun to see them after each game."

"It's been special," Henry told Arizona Sports' Wolf & Luke. "It was kind of a cool, unique experience to be able to debut in Cleveland, which isn't too far from Detroit, where my parents grew up. I left 74 tickets that day. I don't think that covered everyone from my hometown, friends or teachers that showed up. I heard there was a lot of people from Kalamazoo that came to the show."

MICHIGAN MAN

- Attended the University of Michigan from 2017-19.
- Set a school record for strikeouts in a single season (134) and matched the record in wins (12) as a junior.
- Captained the Wolverines to the 2019 College World Series Finals (lost to Vanderbilt University)... earned the victory over the Commodores in Game 1 of the finals (3 ER in 8.1 IP).
- Was the first University of Michigan player to be drafted by the D-backs.

CAREER	RECOR	D [+ Milb Injury	REHAB]
YEAR	ORG	TEAM	LEVEL
2019	ΑZ	Hillsboro	SS-A
2020	ΑZ	Alternate Training	g Site
2021	ΑZ	Amarillo	AA
2022	ΑZ	Reno	AAA
	ΑZ	D-BACKS	MLB
2023	ΑZ	Reno	AAA
	ΑZ	D-BACKS	MLB

· Made 9 starts in his first Major League stint with Arizona, going 3-4 with a 5.36 ERA (28 ER in 47.0 IP).



- Made his Major League debut on Aug. 3 @ Guardians (4 ER in 5.0 IP)...was the first D-back to make their Major League debut as a starter since Alex Young on June 27, 2019 @ Giants.
- Optioned to Triple-A Reno on Sept. 8...recalled on Sept. 23.
- Went 4-4 with a 3.74 ERA (47 ER in 113.0 IP) in 21 starts with the Aces.
- Ranked among Pacific Coast League leaders at the time of his promotion in innings pitched (1st), starts (T-1st), ERA (3rd), strikeouts (5th, 100), opponent average (6th, .248) and WHIP (7th, 1.34).
- Entered the season rated by MLB Pipeline as the D-backs' No. 16 prospect.
- Went 4-6 with a 5.21 ERA (67 ER in 115.2 IP) and 135 strikeouts over 23 starts in his first professional season with



- Amarillo. · Notched first career win on June 26 @ Corpus Christi (1 ER in 6.2 IP).
- · Ranked among all Double-A pitchers in strikeouts (1st), games started (2nd) and innings pitched (3rd).
- Spent the entire season at the D-backs' Alternate Training Site.
- Participated in Arizo-

THE GUTSIEST PERFORMANCE

- On June 9, 2019, while battling the flu and slight pneumonia, he led Michigan to a Super Regional victory and their first College World Series berth since 1984 with a 7-inning. 2-run performance vs. No. 1 UCLA.
- Was treated at a Los Angeles-area hospital 2 days before his start.
- Head Coach Erik Bakich called it "the gutsiest performance" he has ever seen in college baseball.
- Was scheduled to pitch in Game 1 of the Super Regional but was scratched.

TOMMY THE TURKEY

Was given the nickname "Turk" in middle school.

"During my first week of middle school, Woodshop Class with Mr. Swanson, we were doing an icebreaker activity to learn everyone's name. You had to say an animal that started with the same letter as your name so instead of saying the usual "Tommy the Tiger", I said "Tommy the Turkey" and the whole class busted out laughing and I've been "Turk" ever since."

HIGH SCHOOL

- Is a 2016 graduate of Portage (Mich.) Northern High School.
- Named 2016 Gatorade Michigan Player of the Year and co-Mr. Baseball by the Michigan High School Baseball Coaches Association.

CAREER TRANSACTIONS


• Signed by D-backs as a Competitive Balance B selection (74th overall) in • Injured List: right elbow inflammation (June 26, 2021-end of season).

First-Year Player Draft (July 2, 2019) [signed by: Jeremy Kehrt]. • Injured List: left elbow inflammation (July 30, 2023-end of season).

MLB FIRSTS: GAME — Aug. 3, 2022 @ CLE (L; 4 ER in 5.0 IP) ◆ STRIKEOUT — Aug. 3, 2022 @ CLE (A. Rosario) ◆ WIN — Aug. 9, 2022 vs. PIT (1 ER in 7.0 IP)









PLAYERS



DOB FEB. 24, 1997 (27) SAN CARLOS, VEN. RESIDES PHOENIX, ARIZ.

2023 REVIEW

- Hit .208 (21-for-101) with 5 doubles, 7 RBI and 13 walks in 41 games (36 starts) over 2 stints in his second season with Arizona.
- · Made his second consecutive Opening Day roster.
- Recorded multi-hit efforts in back-to-back games on April 4 and 9 for the first time in the Majors.
- Posted a career-best 6 multi-hit games, 2 more than in 2022.
- Made first 2 pitching appearances May 19 @ Pirates and Aug. 29 @ Dodgers.
- Batted .257 (26-for-101)/.364 OBP with 4 doubles, 1 triple, 2 homers, 14 RBI and 15 walks over 28 games with Triple-A Reno.

POSTSEASON: Played in 2 games as a defensive replacement and went 0-for-3 with a walk...was behind the plate during the series-clinching outs in the NL Wild Card Series vs. Brewers and NL Division Series vs. Dodgers.

- Appeared in 47 games (42 starts) for Arizona and batted .189 (21-for-111) with 2 doubles, 5 RBI and 9 walks.
- Made his first Opening Day roster...made his debut on April 9 vs. Padres
- Batted .341 (31-for-91) with 3 doubles, 2 home runs and 14 RBI over 26 games with Triple-A Reno.
- Collected his first Major League hit on April 22 vs. Mets.
- Was rated as Best Defensive Catcher for Arizona by *Baseball America* for the third straight season (2020-22).
- Hit .258 with 11 doubles, 3 triples, 11 homers and 57 RBI in 94 games between Double-A Amarillo and Triple-A Reno.
- Reached base safely in 25 straight games from May 29-July 8.
- Named Double-A Central's Player of the Week for June 14-20 after batting .450/1.100 OPS with 2 doubles, 1 triple, 3 home runs and 9 RBI.
- Ombined to hit .252 AVG/.383 OBP with 19 doubles, 5 home runs, 43 RBI and 66 walks in 90 games between Single-A Kane County and Single-A Adv. Visalia.
- Threw out 9-of-18 attempted basestealers with the Rawhide.
- On injured list with a strained right hamstring from May 31-June 14.

SURVEY SAYS...

- Listed as a Top 25 organizational prospect by *Baseball America* in 2015 (No. 15), 2016 (25) and 2017 (24).
- Tabbed by Baseball America as the Arizona League's No. 15 prospect following the 2014 season and No. 19 after 2015.



- Threw out 12-of-28 attempted base stealers with Arizona in his rookie season in 2022...his 12 caught stealing tied for most among rookie catchers (also: Joey Bart/SF).
- Has thrown out 38.0 pct. of attempted basestealers (152-of-397) over 9 Minor League seasons from 2014-19, '21-23.

CAREER	RECOR	D [+ Milb injur	Y REHAB]
YEAR	ORG	TEAM	LEVEL
2014	ΑZ	AZL D-backs	R
	ΑZ	Missoula	R-Adv.
2015	ΑZ	AZL D-backs	R
2016	ΑZ	Missoula	R-Adv.
2017	ΑZ	Kane County	Α
+	ΑZ	AZL D-backs	R
2018	ΑZ	Kane County	Α
+	ΑZ	Hillsboro	SS-A
2019	ΑZ	Kane County	Α
	ΑZ	Visalia	A-Adv.
2020	Did	not play - no MiLB	season
2021	ΑZ	Amarillo	AA
	ΑZ	Reno	AAA
2022	ΑZ	D-BACKS	MLB
	ΑZ	Reno	AAA
2023	ΑZ	D-BACKS	MLB
	ΑZ	Reno	AAA



Played 3 seasons with Zulia of the Venezuelan Winter League in 2017-18, '21-22 and '22-23.

SIGN HERE PLEASE

- Signed with Arizona as a free agent on July 2, 2013.
- Ranked seventh on MLB Pipeline's Top 30 international prospects in 2013 and 10th by Baseball America.

Enjoys riding and caring for horses...purchased his first horse in 2018 and now owns around 15 back on his farm in Venezuela, which his father helps care for.



PERSONAL

Married to Yennifer...has 4 kids: Mathias, Sophia, Alex and Noor.

CAREER TRANSACTIONS

- Signed by D-backs as a non-drafted free agent (July 2, 2013) [signed by: Disabled List: strained right forearm (June 3-29, 2018).

 Marlon Urdaneta]. Injured List: strained right hamstring (May 31-June 14, 2019).
- Disabled List: sprained left ankle (June 12-Aug. 16, 2017). Injured List: (May 19-23, 2022).
- Restricted List (April 10-June 3, 2018).
- NLB FIRSTS: GAME April 9, 2022 vs. SD (0-for-3) ♦ HIT April 22, 2022 vs. NYM (D. Peterson) ♦ HOME RUN N/A

PLAYERS



DREY JAMESON © @dreyjameson45

edieyjalliesoli45			
H/W: B/T: MLB SERVICE SIGNED		SIGNED THRU	
6-0 / 172	R/R	1.003	2024

DOB
AUG. 17, 1997 (26)
GREENFIELD, IND.
RESIDES
GREENFIELD, IND.
SCHOOL
GREENFIELD CENTRAL H.S.
BALL STATE UNIVERISTY

2023 REVIEW

- Went 3-1 with a 3.32 ERA (15 ER in 40.2 IP) and 37 strikeouts over 15 games (3 starts).
- In 12 relief appearances, went 3-0 with 1 save, a 2.81 ERA (10 ER in 32.0 IP) and 29 strikeouts.
- Earned his first Major League save on April 4@ Padres, yielding 1 run in 2.0 IP.
- In his 3 starts, went 0-1 with a 5.19 ERA (5 ER in 8.2 IP) and 8 strikeouts.
- In 8 relief appearances at home, went 2-0 with a 2.49 ERA (6 ER in 21.2 IP) and 19 strikeouts.
- Recorded his first Major League win as a reliever on March 31 @ Dodgers after allowing 1 run in 4.0 innings with 5 strikeouts.
- Limited opponents to a .233 average (14-for-60) with runners on base... allowed just 2 extra-base hits and recorded 14 strikeouts.
- Held opponents to a .158 average (6-for-38) off his slider with 21 strikeouts and a 51.9 whiff percentage.
- Placed on the 15-day injured list on July 7 (right elbow inflammation) and transferred to the 60-day IL on July 8.
- Had season-ending Tommy John surgery on Sept. 27 performed by Dr. Keith Meister.
- Went 3-0 with a 1.48 ERA (4 ER in 24.1 IP) and 24 strikeouts in 4 starts in his first Major League season.
- Won his Major League debut on Sept. 15 vs. Padres (0 ER in 7.0 IP)...became the third D-backs pitcher to make their MLB debut as a starter during the season (also: Tommy Henry on Aug. 3 @ Guardians and Ryne Nelson on Sept. 5 @ Padres).
- Went 5-12 with a 6.95 ERA (88 ER in 114.0 IP) in 22 games (21 starts) with Triple-A Reno.
- Entered the year rated by MLB Pipeline as the D-backs' No. 6 prospect and No. 7 by Baseball America.
- Rated by MLB Pipeline as having the Best Changeup among D-backs' farmhands and Baseball America as the Best Athlete and owning the Best Slider.

DYNAMITE DEBUT

Tied the D-backs' record for most scoreless innings in a Major League debut (7.0) (also: Ryne Nelson on Sept. 5) and tied for second in innings pitched.





A SPECIAL VISITOR

Visited with over 20 boys and girls at Banner Children's Hospital at Thunderbird in Glendale in December 2022 with Corbin Carroll.

 Combined to go 5-6 with a 3.98 ERA (49 ER in 110.2 IP) and 145 strikeouts in 21 starts with High-A Hillsboro and Double-A Amarillo.



- Named High-A West Pitcher of the Month for July after going 2-0 with a 1.91 ERA and 35 strikeouts over 5 starts.
- Following his promotion to Amarillo on Aug. 5, led the Double-A Central in strikeouts (68) and tied for the most in Minor League Baseball in that span.
- Finished the year rated by MLB Pipeline as the D-backs' No. 17 prospect and No. 19 by *Baseball America*.

CAREER	RECOR	D [+ Milb IN	JURY REHAB]
YEAR	ORG	TEAM	LEVEL
2019	ΑZ	Hillsboro	SS-A
2020	ΑZ	Instructional	League
2021	ΑZ	Hillsboro	High-A
	ΑZ	Amarillo	AA
2022	ΑZ	Reno	AAA
	ΑZ	ARIZONA	MLB
2023	ΑZ	Reno	AAA
	ΑZ	ARIZONA	MLB



Won the 2021 Minor League Rawlings Gold Glove Award® while splitting time with High-A Hillsboro and Double-A Amarillo.



Stayed in shape after the cancellation of the 2020 Minor League season by going to a park and throwing weighted balls at trees.



"Since we weren't allowed at the [Spring Training] facility, I went to the park and threw weighted balls at a tree. And I said, 'this is truly a crazy time, a professional baseball player throwing weighted balls at trees...who would've thought?""

Made 8 starts in his first pro season with Short-Season Hillsboro, going 0-0 with a 6.17 ERA (8 ER in 11.2 IP) and 12 strikeouts.



BALL STATE

- Attended Ball State University from 2018-19.
- Named 2019 MAC Pitcher of the Year and Second-Team All-American by Collegiate Baseball after going 6-3 with a 3.24 ERA (33 ER in 91.2 IP) and a single-season MAC record 146 strikeouts in 16 starts.
- Was the second Cardinal to earn MAC Freshman Pitcher of the Year honors in 2018 (also: Zach Plesac in 2014).

"He packs a big punch. If I could sum him up with one word, it'd be 'competitive'. He has the the 'IT' factor that you truly cannot teach and wants to learn constantly and perfect his craft."

Ball State Head Coach Rich Maloney

MAJOR LEAGUE ADVICE

Looked up to fellow Greenfield, Indiana, native and former first-round draft pick, Kyle Gibson.

"A guy that I definitely looked up to was Kyle Gibson. His dad coached me in high school and helped me through the draft process. He helped me through a lot of stuff, and for a guy not to just blow me off and offers his time, it's hats off to him. It means a lot to me."

- Began his collegiate career as a 2-way player (also: outfield and DH) and clocked a 6.28 60-yard dash time as a freshman.
- Told his head coach, Rich Maloney, he wanted to focus on just pitching early in his first season after hitting his first and only collegiate home run @ Western Carolina.



CUSTOM CLEATS

- Has custom pairs of cleats promoting his favorite cartoon shows: "Rick and Morty" and "SpongeBob SquarePants".
- Became an avid shoe collector beginning in seventh grade and now has a collection of 70+ pairs of shoes...first pair were LeBron 9s.







BIGGER THAN THE GAME

Enjoys spreading baseball knowledge he has learned to future generations of baseball players.

"Growing up, I wished I had the opportunity [to receive advice] at that age. It would have meant the world to me, so it drives me to give back to [those who need it]. I don't need to keep it all to myself. A small bit of my time to someone who wants to do it...who am I to deny them?"

CAREER TRANSACTIONS

Signed by D-backs as a first-round compensation selection (34th overall) in
 Injured List: right forearm tendinitis (June 20-29, 2021).
 First-Year Player Draft (June 15, 2019) [signed by: Jeremy Kehrt].
 Injured List: torn ulnar collateral ligament (July 7, 2023-end of season).

MLB FIRSTS: GAME — Sept. 15, 2022 vs. SD (W; 0 ER in 7.0 IP) ◆ STRIKEOUT — Sept. 15, 2022 vs. SD (H. Kim) ◆ WIN — Sept. 15, 2022 vs. SD (W; 0 ER in 7.0 IP)

BASEBALL OPERATIONS



BRYCE JARVIS				
📉 @BryceJarvis28 🔘 @bryce.jarvis28				
H/W:	H/W: B/T: MLB SERVICE SIGNED THRU			
6-2 / 195 L / R 0.050 2024				

DOB
DEC. 26, 1997 (26)
LEXINGTON, KY.
RESIDES
LEXINGTON, KY.
SCHOOL
BRENTWOOD ACADEMY
DUKE UNIVERSITY

2024 RANKINGS

Entered the season rated as the D-backs' No. 29 prospect by MLB Pipeline.

2023 REVIEW

- Went 2-1 with a 3.04 ERA (8 ER in 23.2 IP) in 11 games (1 start) in his first season with the D-backs.
- Started the year with Double-A Amarillo and was promoted to Triple-A Reno after 3 starts.
- Made his Major League debut on Aug. 15 @ Rockies (1 ER in 3.0 IP, 3 K).
- Became the third-youngest D-backs pitcher and sixth overall to make their MLB debut @ Rockies...his 3.0 innings in relief tied the most by a reliever in a D-backs debut @ Coors Field (also: Matt Peacock, 2021).
- Recorded his first win on Aug. 19 @ Padres [GM 2] (W; ER in 3.2 IP).
- Earned his first home win on Sept. 6 vs. Rockies (W; 0 ER in 2.0 IP).
- 7 of his 10 relief appearances were 2.0+ innings.
- Held righties to .151 (8-for-53) with a .180 OBP and lefties to .207 (6-for-29).
- Opponents went just 3-for-16 (.188) with runners in scoring position.
- Limited opponents to .220 (11-for-50) off his 4-seamer...held hitters to .087 (2-for-23) off his slider with a 32.6 whiff percent.
- Went 7-5 with a 5.26 ERA (54 ER in 92.1 IP) and 96 strikeouts in 24 games (16 starts) with Reno.
- In his 16 starts with the Aces, was 6-5 with a 5.40 ERA (48 ER in 80.0 IP) and 83 strikeouts...went 3-0 with a 0.96 ERA (2 ER in 18.2 IP), 1.07 WHIP and 18 strikeouts in his final 3 outings.

POSTSEASON: Made the NL Wild Card roster but did not make an appearance.

 Went 3-6 with a 8.27 ERA (98 ER in 106.2 IP) with 110 strikeouts in 25 starts with Double-A Amarillo.



- Named Texas League Pitcher of the Week (April 11-17) after tossing 6.0 innings with 1 run allowed vs. Tulsa.
- Tossed 2 10-strikeout performances (May 15 @ Springfield and July 27 vs. Corpus Christi).
- Entered 2022 rated as the D-backs' No. 6 prospect by MLB Pipeline.

CAREER RECORD [+ MILB INJURY REHAB] LEVEL YEAR ORG TEAM 2021 ΑZ Hillsboro High-A ΑZ Amarillo AA **ACL D-Backs** + AZ R ΑZ Amarillo AA 2022 2023 ΑZ Amarillo AΑ ΑZ Reno AAA **D-BACKS** ΑZ MLB

PERFECT LITTLE DEVIL

- Attended Duke University from 2018-20 and majored in mechanical engineering.
- Tossed the first perfect game in the program's 131-year history and 31st in NCAA Division I history during his junior season on Feb. 21, 2020 vs. Cornell University @ Athletic Park, home of the Triple-A Durham Bulls.
- Was the second-ever first-round selection out of Duke (first: Marcus Stroman in 2012).
- Recruited as a 2-way player out of Brentwood (Tenn.) Academy outside of Nashville, but decided his freshman year of college to focus strictly on pitching.
- Selected by the Yankees in the 37th round of the 2019 First-Year Player Draft but did not sign.

BIG LEAGUE DAD

- His father, Kevin, pitched 12 seasons in the Majors (1994-97, 1999-06) with 10 different organizations (Reds, Tigers, Twins, A's, Rockies, Padres, Mariners, Cardinals, D-backs, Red Sox)...credits his dad with teaching him how to throw his changeup.
- Played for Arizona in 2006 (wore No. 32) and later worked as a scout for the D-backs, Padres and Angels.
- As an 8-year-old, after his dad was traded from the D-backs to the Red Sox, he would shag balls in the outfield during batting practice at Fenway Park off the bats of Manny Ramirez and Hall-of-Famer David Ortiz.

"I remember it being a really beautiful day and thinking 'this is what I want to do forever," Jarvis recalled. "Just be on a big-league field and spending it with my dad just made it that much more special. Those memories are going to help me through my own journey to the big leagues."

- Began the year rated by Baseball America as the D-backs' No. 7 prospect and No. 8 by MLB.com.
- Combined to go 2-4 with a 4.42 ERA (37 ER in 75.1 IP) and 89 strikeouts (10.63 K/9 IP) between Rookie-level ACL D-backs, High-A Hillsboro and Double-A Amarillo.
- At the time of his promotion to Double-A, ranked in High-A West in WHIP (3rd, 1.15), opponent avg. (4th, .217), innings (5th, 37.1) and ERA (5th, 3.62).
- Earned his first pro win on June 3 vs. Everett (2 ER in 7.0 IP) and struck out 11 batters.

CAREER TRANSACTIONS

• Signed by D-backs as a first-round selection (18th overall) in First-Year • Injured List: strained left oblique (July 13-Aug. 26, 2021). Player Draft (June 25, 2020) [signed by: George Swain]. • Injured List: (June 24-July 5, 2022).

MLB FIRSTS: GAME — Aug. 15, 2023 @ COL (ND; 1 ER in 3.0 IP) * STRIKEOUT — Aug. 15, 2023 @ COL (B. Rodgers) * WIN — Aug. 19, 2022 @ SD [GM 2] (1 ER in 3.2 IP)



Full Name: Kenneth Merrill Kelly **№** @Mert_723 H/W: MLB SERVICE SIGNED THRU 2024 (CLUB OPTION FOR 2025) 6-2 / 202 R/R 5.000

DOB OCT. 14, 1988 (35) HOUSTON, TEXAS RESIDES SCOTTSDALE, ARIZ. SCHOOL
DESERT MOUNTAIN H.S. YAVAPAI COLLEGE ARIZONA STATE UNIVERSITY

2023 REVIEW

- Went 12-8 with a 3.29 ERA (65 ER in 177.2 IP) in his fifth season with Arizona.
- Set a career high with 187 strikeouts (previous: 177 in 2022).
- Ranked among NL leaders in ERA (5th), opponent average (6th, .222), win percentage (9th, .600) and WHIP (10th, 1.19).
- Finished seventh among National League starting pitchers with a 3.8 bWAR.
- Ranked among D-backs' starters in franchise history (min. 50 starts) in wins (T-5th, 48), WHIP (7th, 1.22), innings pitched (7th, 750.2), strikeouts (8th, 681) and ERA (9th, 3.80).
- Is 1 of 11 pitchers in MLB to toss 4 seasons of 150.0+ innings since 2019.
- Recorded his 500th career strikeout on April 6 vs. Dodgers.
- Made his 100th career start with the D-backs on April 11 and finished the season with 127 starts, the sixth-most starts in franchise history.
- Collected a career-high 6 strikeouts "looking" on May 28 vs. Red Sox (previous: 5, Sept. 20, 2019 @ Padres), 1 shy of tying the franchise record (7, Wade Miley/2014 & Dan Haren/2009) and most by a starting pitcher in 2023 (7, Zach Eflin/TB). [Source: Sportradar].
- Tied a career high in strikeouts with 12 on Sept. 4 vs. Rockies (2x; last: 8/24/23 vs. CIN)...marked the second time in 2023 striking out 11+ batters vs. Rockies (also: 11 on Aug. 14 @ Coors Field).
- Opponents hit .180 (30-for-167) with 51 strikeouts off his changeup.
- Went 7-3 with a 4.07 ERA (38 ER in 84.0 IP) in 15 road starts.
- Placed on the 15-day injured list (right calf inflammation) on June 27 and reinstated on July 25.

POSTSEASON: Went 3-1 with a 2.25 ERA (6 ER in 24.0 IP), 0.83 WHIP and 28 strikeouts in 4 starts...allowed 1 run or fewer in 3 of his 4 games and led the team in wins, strikeouts and WHIP..

2023 POSTSEASON HIGHLIGHTS

- In Game 2 of the World Series @ Rangers, became the fourth D-backs pitcher (5 times overall) to allow 1 run or fewer over 7.0+ innings in a World Series start (also: Randy Johnson, Curt Schilling [2x] and Miguel Batista... additionally, his 9 strikeouts tied Schilling for second-most strikeouts in a World Series game by a D-backs starter behind Johnson's 11 strikeouts.
- Also in Game 2 of the World Series, retired the first 11 batters faced, surpassing the record for most consecutive batters retired by a D-backs pitcher to start a World Series game (previous: 10 by Randy Johnson on Oct. 28, 2001 in Game 2 vs. Yankees) [source: Elias Sports Bureau].
- Was 1 of 8 pitchers in the Majors to toss at least 200.0 innings in 2022 (1 of 5 in National League).
- Became the first D-backs pitcher to record 200.0+ innings since Patrick Corbin and Zack Greinke accomplished the feat together in 2018.



2022 ■

- On April 1, agreed to terms on a 2-year contract extension through 2024 with a team option for 2025.
- Went 13-8 with a 3.37 ERA (75 ER in 200.1 IP) in his fourth season...set career highs in innings and strikeouts (177).
- Had the third-most pickoffs (4) in the Majors behind Robbie Ray/SEA (6) and Taijuan Walker/NYM (5).
- Led all Major League pitchers with 116.1 innings from July 1-end of season.
- Matched a career-best 21.0-inning scoreless streak from July 28-Aug. 6 (also: Sept. 22, 2021-April 20, 2022).
- Went 8-3 with a 3.75 ERA (40 ER in 96.0 IP) in 16 road starts.

CAREER	RECOR	D [+ Milb injur	Y REHAB]
YEAR	ORG	TEAM	LEVEL
2010	TB	Hudson Valley	SS-A
	TB	Bowling Green	Α
2011	TB	Charlotte	A-Adv.
2012	TB	Montgomery	AA
2013	TB	Montgomery	AA
	TB	Durham	AAA
2014	TB	Durham	AAA
2015	KBO	SK Wyverns	Fgn.
2016	KBO	SK Wyverns	Fgn.
2017	KBO	SK Wyverns	Fgn.
2018	KBO	SK Wyverns	Fgn.
2019	ΑZ	D-BACKS	MLB
2020	ΑZ	D-BACKS	MLB
2021	ΑZ	D-BACKS	MLB
+	ΑZ	ACL D-backs	R
2022	ΑZ	D-BACKS	MLB
2023	AZ	D-BACKS	MLB

USA! USA!

 Selected to pitch for Team USA in the 2023 World Baseball Classic, marking the first time participating with a national team at any level.



- Went 0-1 with an 8.31 ERA (4 ER in 4.1 IP) over 2 games.
- · Started the fourth game vs. Colombia and championship vs. Japan.

"Growing up I never played with any of the youth USA teams, so the fact that in this point in my career I got the opportunity is special. Being able to represent the country and be a part of that roster of guys is special. Seeing that USA jersey with my name on it's a little bigger than just the Big Leagues."

On July 30, 2023 vs. Mariners, recorded his 600th



career strikeout to become the ninth pitcher in Dbacks history to record 600+ strikeouts, joining Randy Johnson (2,077), Brandon Webb (1,065), Robbie Ray (998), Patrick Corbin (897), Curt Schilling (875), Ian Kennedy (705), Zac Gallen (686) and Zack Greinke (683)...finished the season with 681 career strikeouts, 3 shy of surpassing Greinke for eighth on the franshise's all-time list.

• Named the D-backs' Most Valuable Pitcher by the Arizona chapter of the BBWAA after going 7-11 with a 4.44 ERA (78 ER in 158.0 IP) in his third season with the D-backs.

• 12 strikeouts on May 20 vs. Dodgers were a career high...became 1 of 6 D-backs pitchers with 12+ strikeouts and no walks (last: Patrick Corbin in 2018) and 1 of 4 overall to do so as an opponent @ Dodger Stadium (also: Curt Schilling/ARI, Ray Sadecki/SF and Robbie Ray/ARI).

• Had a career-best 5-game winning streak from June 21-July 24.

Had a blood clot removed from his right shoulder on Aug. 25, 2020 and underwent thoracic outlet surgery on Sept. 9 (performed by Dr. Pearl in Dallas).

🖳 | NO-HIT BID

Set a career high with 6.1 hitless innings to start a game on July 28, 2020 @ Rangers...the no-hit bid was snapped in the seventh inning on Rougned Odor's solo homer.

HOME! SWEET HOME!

Grew up in Scottsdale, Ariz., and attended Desert Mountain High School, Yavapai College and Arizona State University.
As of 2020, he is 1 of 6 D-backs players to have played high school, college (4-year university) and the Majors all in Arizona, joining Jake Barrett, Kole Calhoun, Tuffy Gosewisch, Cody Ransom and Ed Vosberg.



WE ARE FAMILY

- Dad, Tom, had been the GM of the Chicago Ritz-Carlton and others within the Four Seasons Hotel corporation for over 35 years before retirement.
- Brother, Reid, played 5 Minor League seasons as a pitcher in the Astros' (2006-09) and White Sox' (2010) organizations.

한국에서 놀기

- Spent 4 seasons (2015-18) with the SK Wyverns of the Korean Baseball Organization (KBO), going 48-32 with a 3.86 ERA (313 ER in 729.2 IP) in 119 games (118 starts).
- His Wyverns manager was Trey Hillman, who led the Royals from 2008-10.
- Led the SK Wyverns to the 2018 Korean Series title, going 12-7 with a 4.09 ERA in 28 starts in the KBO League.

"[My agent and I] made the decision at the time that it was the best option since I wanted to be a starting pitcher and I was a swingman-type guy in Tampa," Kelly said to media after signing with the D-backs. "SK guaranteed me that opportunity."

While in the country, tried a lot of interesting food items, most notably intestine and cow's blood.



GIVE 'EM THE HEATER!

According to *The Athletic*, Kelly's average fastball velocity increased in all 4 years in the KBO: 89.5 in 2015, 90.8 in 2016, 91.8 in 2017 and 92.5 in 2018.

"One big thing is just the maturation of my body getting stronger as I got older," Kelly said about his increased velocity. "The next part would be the progression of my mechanics. When I first came to Korea, I was not very good at using my whole body, including my legs, when delivering the ball. Over the past couple of years, I have tried to focus on using more of my body to throw."

COLLEGE CAREER

- Attended Yavapai College in Prescott, Ariz. (2008-09) and Arizona State University (2010).
- Was 15-1 in 2 seasons with Yavapai.
 Helped the Sun Devils reach the College World Series in 2010, going 10-3 with a 4.23 ERA.

WHAT THE PUCK!

Was an invited guest for the ceremonial puck drop at the Arizona State hockey game on Oct. 15, 2022 vs. Colgate University.

- Named NL Pitcher of the Month for July of 2022 after going 4-0 with a 1.31 ERA (6 ER in 41.1 IP) 0.77 WHIP and .168 opp. avg.
- Became the third D-backs pitcher (fifth time) to post an ERA below 1.40 with a minimum of 6 starts in a calendar month, joining Dan Haren (June 2008) and Randy Johnson, who accomplished the feat three times during his Cy Young Award-winning seasons (July 1999, April 2000, April 2002).
- Limited to 5 starts before undergoing season-ending thoracic outlet surgery...was 3-2 with a 2.59 ERA.



• At the time of his injury, ranked among NL leaders in walks per 9.0 IP (2nd, 1.44), strikeout-to-walk ratio (6th, 5.80), wins (T-5th), ERA (10th) and WHIP (10th, 0.99).

FUN FACT ALERT!

Won his debut on April 1, 2019 @ Padres...he (win) and Jon Duplantier (save) became the first duo to earn the win and save while making their MLB debuts in the same game since saves became an official statistic in 1969 [source: Elias Sports Bureau].

 Led all rookies in strikeouts (158), was second in innings (183.1) and tied for second in wins



- (13)...was the second D-back rookie to lead in strikeouts (also: Brandon Webb in 2003).
- His 158 strikeouts were second alltime by a D-backs rookie, behind only Webb in 2003 (172).

BASKETBALL>BASEBALL

Growing up, he considered himself primarily as a basketball player and only played baseball during the basketball offseason.

"If you asked me right now if I could be in the NBA or the MLB, I would be the NBA. Not even a question."

PERSONAL

Married to Bre...has a daughter, Hadley.

WINTER CLASSIC

Participated in the 22nd annual D-backs Winter Classic Holiday Party on Dec. 5, 2019...helped distribute shoes and threw whiffle ball batting practice to the local children in attendance.

2 DREAMS IN 1 DAY

On the day of his wedding, Dec. 1, 2018, officially signed his Major League contract with the D-backs.

"It was a really fun day, a really fast day. I had all of my groomsmen with me and told them what was about to happen and just rode that into the wedding."

HOUSTON BORN

- With childhood roots in Houston, he grew up a fan of the Astros and Craig Biggio.
- Kelly's favorite number during his youth was 7 because of Biggio.

LIKE MIKE

 An avid sneaker enthusiast, says he owns approximately 100 pairs.



- In 2019, he had a pair of Nike Kobe X Blue Lagoon sneakers turned into a pair of baseball spikes.
- His favorite pairs of shoes are his Air Jordan 1 Retro Off-White (upper left) and the Air Jordan 3 Retro Seoul.

CAREER TRANSACTIONS

- Signed by Rays as an eighth-round selection in the First-Year Player Draft (June 26, 2010) [signed by: Jayson Durocher].
- Disabled List: strained back (May 14-23, 2014).
- Signed by D-backs as a free agent (Dec. 7, 2018).
- ft Injured List: right shoulder nerve impingement (Aug. 21, 2020-EOS).
 - Injured List (May 4-6, 2021).
 - Injured List (Aug. 15-Sept. 14, 2021).
 - Injured List: right calf inflammation (June 25-July 25, 2023).

MLB FIRSTS: GAME — April 1, 2019 @ SD (W; 3 ER in 6.0 IP) ◆ STRIKEOUT — April 1, 2019 @ SD (W. Myers) ◆ WIN — April 1, 2019 @ SD (W; 3 ER in 6.0 IP)









JORDAN LAWLAR			
💥 @jordanlawlar 🔘 @jordanlawlar			
H/W:	B/T:	MLB SERVICE SIGNED THRU	
6-2 / 190	R/R	0.025	2024

DOB
JULY 17, 2002 (21)
CARROLLTON, TEXAS
RESIDES
IRVING, TEXAS
SCHOOL
JESUIT PREP H.S.

2024 RANKINGS

Entered the season rated as the D-backs' No. 1 prospect (No. 11 overall) by MLB Pipeline.

2023 REVIEW

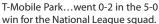
- In his first stint with Arizona, hit .129 (4-for-31) with 2 walks and 1 stolen base over 14 games.
- Was a non-roster invite to Spring Training and began the season at Double-A Amarillo before being promoted to Triple-A Reno on Aug. 15.
- Made his MLB debut on Sept. 7 @ Cubs after being selected from Reno... went 1-for-4 and collected his first hit on an infield single.
- Recorded his first stolen base in the Majors on Sept. 9 @ Cubs.
- Made his home debut as a pinch-runner on Sept. 16 vs. Cubs.
- Spent majority of the season with Amarillo, hitting .263 (23-for-92) with 23 doubles, 3 triples, 15 homers, 48 RBI and 47 walks in 89 games.
- In 16 games with the Aces, hit .358 (24-for-57)/1.049 OPS with 1 triple, 5 homers, 19 RBI and 9 walks.

POSTSEASON: Played in 3 games, going 0-for-1 with 1 walk and 1 run...made his Postseason debut in Game 2 of the NLDS @ Dodgers as a pinch-runner.

THE YOUNGSTER

- Became the youngest D-back to make his Major League debut at shortstop at 21 years and 052 days of age on Sept. 7, 2023, surpassing Geraldo Perdomo (21-163).
- At 21 years and 106 days of age, became the youngest player in D-backs' history to draw a walk in the World Series...in D-backs' Postseason history, only Justin Upton was younger when drawing his first walk at 20-040 years old.
- Is currently the youngest player on the 40-man roster and lone position player born in 2002.

• Selected as the starting shortstop in the 2023 SiriusXM All-Star Futures Game on July 8 in Seattle at



 Marked his second consecutive year partcipating in the Futures Game after being named as a late addition to the 2022 edition played in Los Angeles @ Dodger Stadium...went 0-1 in his lone at-bat.

2022■■

CAREER RECORD [+ MILB INJURY REHAB] YEAR ORG TEAM LEVEL 2021 ΑZ ACL D-backs R 2022 ΑZ Visalia Ā ACL D-backs Red R + AZ ΑZ Hillsboro High-A ΑZ Amarillo AA ΑZ Amarillo 2023 AA ΑZ Reno AAA ΑZ **D-BACKS** MLB

FALL LEAGUER

Played with Salt River in the 2022 Arizona Fall League...in 11 games, batted .278 (10-for-36) with 1 double, 1 triple, 2 homers and 7 RBI before suffering a scapula injury that ended his participation early.

Was limited to 2 games in 2021 with the ACL D-backs during his first pro season before undergoing season-end-



ing shoulder surgery on Sept 3, 2021 to repair a posterior labrum tear.

MR. TEXAS BASEBALL

Was named the 2020-21 Gatorade Texas Baseball Player of the Year after batting .412 with 6 homers, 37 RBI, 46 and boasting a .556 OBP.

NEARLY A COMMODORE

Committed to play college baseball at Vanderbilt University before getting drafted by the D-backs in 2021.

A PERFECT SHOWCASE

Was named the 2020 Perfect Game Jackie Robinson Player of the Year... in the Perfect Game All-American Classic, collected a pair of hits, 1 walk and 1 RBI, while scoring 3 runs.



Hit .303 (118-for-389) with 18 doubles, 7 triples, 16 home runs and 62 RBI in 100 games between ACL D-backs Red, Single-A Visalia, High-A Hillsboro and Double-A Amarillo.

- Spent most of the season at Visalia and batted .351 (61-for-174)
 with 9 doubles, 4 triples, 9 home runs and 32 RBI in 44 games over 2 stints.
- Was promoted to Hillsboro on July 4...optioned to Visalia on July 12 and rejoined the Hops after 3 games...hit .333 (30-for-90) with 8 doubles, 1 triple, 3 home runs, 15 RBI, 15 walks and 11 stolen in 24 games for Hillsboro.
- Was promoted to Amarillo on Aug. 23 and played his final 20 games with the Sod Poodles.

COMMUNITY STAR

In December 2023, was part of the Homeward Bound Shopping Spree and accompanied 1 of 25 selected teenagers while they spent their \$250 awarded to them.

CAREER TRANSACTIONS

- Signed by D-backs as a first-round selection (No. 6 overall) in First-Year
 Injured List: torn right labrum (Sept. 1-Nov. 4, 2021).
 Player Draft (July 31, 2021) [signed by: J.R. Salinas].
 Injured List: back muscle strain (May 25-June 21, 2022).
- MLB FIRSTS: GAME Sept. 7, 2023 @ CHC (1-for-4) ♦ HIT Sept. 7, 2023 @ CHC (1B off J. Assad) ♦ HOME RUN N/A



DOB
MARCH I, 1991 (33)
DANVILLE, VA.
RESIDES
WASHINGTON, VA.
SCHOOL
TUNSTALL H.S.
VIRGINIA TECH

2023 REVIEW

- In his fourth season with the D-backs, went 2-2 with a 4.62 ERA (20 ER in 39.0 IP), 1.13 WHIP and .236 opponent average over 35 games (3 starts).
- Began the season on the 15-day injured list (left shoulder inflammation)...
 made his season debut on April 18 @ Cardinals.
- In 32 relief appearances, went 2-1 with a 4.75 ERA (19 ER in 36.0 IP), 1.14
 WHIP and .235 opponent average.
- Made his first Major League start on Aug. 15 @ Rockies (0 ER in 1.0 IP).
- In 3 starts, went 0-1 with a 3.00 ERA (1 ER in 3.0 IP) and 1.00 WHIP.
- Posted a career-best .236 opponent average.
- Held lefties to a .185 average (12-for-65) and .209 OBP with 15 strikeouts, no homers and just 2 walks.
- Opponents hit .167 (6-for-36) off his curve and .178 (8-for-45) off his changeup, with both over a 30.0 whiff pct...allowed only 3 extra-base hits (no homers) off both pitches.
- Retired 18 of his 22 inherited runners over 32 games with a .235 opponent average and 28 strikeouts.
- In 11 games (1 start) with Triple-A Reno, went 1-0 with a 7.30 ERA (10 ER in 12.1 IP) and 11 strikeouts.

POSTSEASON: Went 2-1 with a 4.70 ERA (4 ER in 7.2 IP) and 6 strikeouts in 9 games...made 2 starts and was 0-1 (1 ER in 2.1 IP) with a 3.86 ERA...in 7 relief appearances, went 2-0 with a 5.06 ERA (3 ER in 5.1 IP) and 4 strikeouts.

• Appeared in a career-high 69 games in his third season with the D-backs, going 2-5 with 2 saves, a 2.85 ERA (19 ER in 60.0 IP), 6 walks, 61 strikeouts and a 1.08 WHIP.



- Posted career bests in wins, saves, ERA, walks, strikeouts and WHIP...tied his career-low .250 opponent avg. (also: 2019).
- Ranked among NL relievers [min. 60 G] in BB/9.0 IP (1st, 0.90), walks (1st), K/BB (1st, 10.17), games (T-3rd) and WHIP (7th).
- Had a career-best 17-game scoreless streak from May 7-June 21 (16.1 IP).
- Did not allow a hit in a career-best 6 straight games from Aug. 1-11 (6.2 IP).

JOE MANTIPLY DAY

- On Nov. 13, 2022, Joe Mantiply was inducted into the Pittsylvania County (Va.) Sports Hall of Fame.
- Two days later, on Nov. 15, the Pittsylvania County Board of Supervisors honored him with a resolution and a proclamation that July 19 is officially "Joe Mantiply Day".
- Made 57 appearances in his first season with the D-backs, going 0-3 with a 3.40 ERA (15 ER in 39.2 IP)...also pitched in 5 games with Triple-A Reno.



2019

- Tied for fourth among NL rookies in games (also: Phil Bickford/ LAD-MIL)...his 11 holds tied for ninth among Major League rookies.
- 32 of his 57 outings were fewer than 1.0 inning (recorded 1 out 21 times).
 Ranked third in the Majors with 50 inherited runners (10 scored; 20.0 pct.)
- Boasted a 14-game scoreless streak (8.1 IP) from Aug. 30-Sept. 28.
- Earned the win in his only appearance with the Yankees on Aug. 12 vs. Orioles (3 ER in 3.0 IP).
- Was 1-0 with 1 save and a 4.31 ERA in 25 appearances between Double-A Chattanooga (Reds), Triple-A Louisville (Reds) and Triple-A Scranton/Wilkes-Barre (Yankees).
- Acquired by the Yankees from the Reds on Aug. 8 for cash considerations.

CAREER	RECOR	D [+ Milb Injur	Y REHAB]
YEAR	ORG	TEAM	LEVEL
2013	DET	Connecticut	R-Adv.
2014	DET	West Michigan	Α
	DET	Erie	AA
2015	DET	Erie	AA
	DET	Toledo	AAA
2016	DET	Erie	AA
	DET	Toledo	AAA
	DET	TIGERS	MLB
2017	NYY	Scranton/W-B	AAA
2018	Did r	ot play - injured	
2019	CIN	Chattanooga	AA
	CIN	Louisville	AAA
	NYY	Scranton/W-B	AAA
	NYY	YANKEES	MLB
2020	ARI	Alternate Trainin	g Site
	ΑZ	D-BACKS	MLB
2021	ΑZ	Reno	AAA
	ΑZ	D-BACKS	MLB
2022	ΑZ	D-BACKS	MLB
2023+	ΑZ	Amarillo	AA
	ΑZ	Reno	AAA
	ΑZ	D-BACKS	MLB

Set a Major League record in 2022 for most consecutive games by a LHP without issuing a walk (34) from April 9-July 10.



- Named a first-time All-Star in 2022, tossing 1.0 hittless inning, retiring Andrew Benintendi/KC and Julio Rodriguez/SEA on grounders and struck out Xander Bogaerts/BOS.
- Became the third D-backs reliever to make an All-Star team along with Jose Valverde in 2007 and Byung-Hyun Kim in 2002.

DRAFT EXPERT

Selected in the MLB draft on 3 separate occasions: 48th round in 2009 (Mets), 28th round in 2012 (Phillies) and the 27th round in 2013 (Tigers).

PERSONAL

Married to Ella...has 2 daughters: Katherine and Emma.

FARMER JOE

- Is a part-time rancher at Ginger Hill Angus in Washington, Va his wife, Ella, is the daughter of a farmer.
- His in-laws have bred Angus cattle since 1962 and bred over 130 bulls last year for sale to cattle breeders across the country.

TECH TRIUMPH

- Played at Virginia Tech, where he went 20-16 with a 4.00 ERA and 227 strikeouts in 64 games (47 starts) over 4 seasons from 2010-13.
- · Grew up approximately 100 miles southeast of campus and was a lifelong Hokie fan prior to committing.
- First Major League stint came with the Tigers, where he posted 16.88 ERA in 5 games.
- Went 3-1 with 1 save, a 2.47 ERA and 62 strikeouts in 49 games with Double-A Erie...also appeared in 7 games for Triple-A Toledo.

CAREER TRANSACTIONS

- Signed by Tigers as 27th-round selection in First-Year Player Draft (June 12, Traded to Yankees for cash considerations (Aug. 8, 2019). 2013) [signed by: Bill Buck].
- · Claimed off waivers by Yankees (Nov. 8, 2016).
- · Signed by Reds as a Minor League free agent (Nov. 13, 2017).
- · Disabled List: left elbow surgery (April 5, 2018-end of season). • Injured List: right shoulder dislocation (May 7-June 15, 2019).
- - · Signed by D-backs as a Minor League free agent (Jan. 3, 2020).
 - Injured List (July 30-Aug. 5, 2021).
 - Injured List (Aug. 15-22, 2021).
 - Injured List: left shoulder inflammation (March 27-April 17, 2023).
 - Injured List: strained right hamstring (May 9-June 11, 2023).

MLB FIRSTS: GAME — Sept. 3, 2016 @ KC (ND; 0 ER in 0.1 IP) * STRIKEOUT — Sept. 10, 2016 vs. BAL (P. Alvarez) * WIN — Aug. 12, 2019 vs. BAL (3 ER in 3.0 IP)





ORGANIZATION



Pronunciation: KEH-tell mar-TAY				
H/W:	B/T:	MLB SERVICE	SIGNED THRU	
6-1 / 210	S/R	7.162	2027 (CLUB OPTION FOR 2028)	

2023 REVIEW

- In his seventh season with Arizona, hit .276 (157-for-569)/.844 OPS with 26 doubles, 9 triples, 25 homers, 82 RBI and 71 walks over 150 games.
- Recorded his best productivity across most major offensive categories since 2019, when he finished fourth in the NL MVP voting, including homers, RBI, hits, triples and runs (94).
- Posted a career-high and team-best 30-game on-base streak from April 26-June 1, hitting .297 (35-for-118)/.876 OPS with 3 doubles, 2 triples, 6 homers, 17 RBI, 13 walks and 2 HBP.
- His 71 walks set a career high (previous: 55 in 2022) and led the team.
- Hit his 100th career homer on Aug. 1 (97 with Arizona and 3 with Seattle)... recorded the 100th homer of his D-backs career on Aug. 26, becoming the ninth player to reach the feat in franchise history.
- Tied for the third-most triples in the Majors with 9 (also: Gunnar Henderson/ BAL), behind Bobby Witt Jr./KC (11) and Corbin Carroll (10).
- Posted a season high 11-game hitting streak from May 20-June 1, batting .313 (15-for-48)/.923 OPS with 2 doubles, 1 triple, 3 homers and 6 RBI.
- Surpassed Steve Finley for fourth on the club's all-time triples list with 36 on Sept. 5 and enters 2024 only 1 shy of Tony Womack for third place.
- Reached base 5 times in a game for the first time in the Majors July 23 @ Reds (2-for-2 with 3 BB)...repeated the feat Sept. 19 (4-for-4, BB) vs. Giants. POSTSEASON: Batted .329 (24-for-73)/.914 OPS with 7 doubles, 1 triple, 2 homers, 11 RBI and 6 walks over 17 games...reached base in all 17 games.

POSTSEASON WARRIOR

- Set the Major League record in 2023 with his 20-game Postseason hitting streak, which dated back to 2017, surpassing the 17-game streaks by Manny Ramirez, Derek Jeter and Hank Bauer...the streak is also the longest by a player to begin a Postseason career.
- Has reached base in his first 21 career Postseason games since 2017, tying Daniel Murphy for the second-longest on-base streak to begin a Postseason career, 4 shy of tying Boog Powell's record (Oct. 5, 1966-Oct. 11, 1971).
- Ranks first on the D-backs' all-time Postseason list in hits (31), extra-base hits (13), doubles (7), triples (3) and total bases (53).

M-V-P! M-V-P!

Named the 2023 NLCS Most Valuable Player after hitting .387 (12for-31)/.987 OPS with 4 doubles, 1 triple and 3 RBI, including 4 multi-hit efforts in 7 games against the Phillies.



THE BIG 4 IN '23

Together with Corbin Carroll, Lourdes Gurriel Jr. and Christian Walker, the D-backs were 1 of 2 quartets of teammates in MLB to each accrue 25+ doubles, 2+ triples, 20+ homers, 60+ RBI and 30+ walks in 2023 (also: Braves; R. Acuña Jr., O. Albies, M. Olson, A. Riley).



- On March 29, agreed to terms on a 5-year contract through 2027 (beginning in 2023) with a team option for 2028.
- Hit .240 (118-for-492) with 42 doubles, 2 triples, 12 homers, 52 RBI and 55 walks over 137 games.
- Set a career high with 42 doubles and ranked tied for third in the Majors. recorded the most doubles by a D-back since 2013 (Gerardo Parra, 43).
- Posted a career-high 16-game hitting streak (.390; 23-for-59) from May 16-June 4, 2022...the streak was a team high and tied for the eighth-longest by a D-back batter in franchise history (also: Tony Womack and Luis Gonzalez).
- Had an extra-base hit in a career-high 6 straight games from April 29-May 6.
- His .363 (33-for-91) average in May ranked second in the National League.

CAREER	RECOR	D [+ Milb injur	(REHAB]
YEAR	ORG	TEAM	LEVEL
2011	SEA	DSL Mariners	R
2012	SEA	Clinton	Α
	SEA	Everett	SS-A
2013	SEA	Clinton	Α
	SEA	High Desert	A-Adv.
2014	SEA	Jackson	AA
	SEA	Tacoma	AAA
2015	SEA	Tacoma	AAA
+	SEA	AZL Mariners	R
+	SEA	Jackson	AA
	SEA	MARINERS	MLB
2016	SEA	MARINERS	MLB
	SEA	Tacoma	AAA
	SEA	Everett	SS-A
2017	ΑZ	Reno	AAA
	ΑZ		MLB
2018	ΑZ	D-BACKS	MLB
2019	ΑZ		MLB
2020	ΑZ	D-BACKS	MLB
+	ΑZ		g Site
2021	ΑZ		MLB
	ΑZ		R
	ΑZ		AAA
2022	ΑZ	D-BACKS	MLB
2023	ΑZ	D-BACKS	MLB
TEAR			-

NIZAO, D.R.

TEAM D.R.

· Selected to play for Team Dominican Republic in the 2023



World Baseball Classic...marked the first time representing his country at any level of competition.

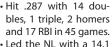
Hit .250 (2-for-8) with 1 double and 1 RBI in 2 games.

MARCUS SEMIEN 29.0 KETEL MARTE 16.6 JEFF MCNEIL 16.0		
MARCUS SEMIEN 29.0 KETEL MARTE 16.6 JEFF MCNEIL 16.0 JOSE ALTUVE 16.0		
KETEL MARTE 16.6 JEFF MCNEIL 16.0 JOSE ALTUVE 16.0	MOOKIE BETTS	29.6
JEFF MCNEIL 16.0 JOSE ALTUVE 16.0	MARCUS SEMIEN	29.0
JOSE ALTUVE 16.0	KETEL MARTE	16.6
	JEFF MCNEIL	16.0
LUIS ARRAEZ 15.2	JOSE ALTUVE	16.0
	LUIS ARRAEZ	15.2

HIGHEST SINGLE-SEASON AVG. IN D-BACKS HISTORY (MIN. 500 PA)				
LUIS GONZALEZ 1999 .336				
KETEL MARTE 2019 .329				
LUIS GONZALEZ	2001	.325		
PAUL GOLDSCHMIDT	2015	.321		
JEAN SEGURA	2016	.319		

Named the D-backs' Most Valuable Player by the Arizona chapter of the BBWAA after hitting .318 (108-for-340)/.909 OPS with 29 doubles, 1 triple, 14 home runs and 50 RBI in just 90 games due to various hamstring injuries.







• Tied for 17th overall in the Majors with a 143 OPS+ (also: Paul Goldschmidt/ STL, Darin Ruf/SF and George Springer/TOR).

- Made 67 starts in center field and 14 at second base.
- Ranked second in the Majors with a .387 average vs. lefties (min. 100 PA).
- Tied a club Opening Day record with 4 hits (also: Gerardo Parra in 2013 and Steve Finley in 2000).
- Caught the final out of Tyler Gilbert's no-hitter on Aug. 14 vs. Padres.

and 17 RBI in 45 games.Led the NL with a 14.1 swing-and-miss pct.



.0007

Elected the NL's starting second baseman for his first All-Star Game in 2019...went 1-for-2 with a double.

D-back to win a

NL batting crown

in 2019, behind

Christian Yelich/MIL (.32924).

· Was the second D-back to finish

in the Top 2 in average in the NL

(also: Luis Gonzalez in 1999 [.336])

and the first switch-hitter to finish

among the Top 3 since Victor Mar-

tínez/DET in 2014 (2nd, .335).

A BREAKOUT 2019• Hit .329 (187-for-569) with 36 doubles, 9 triples, 32 home runs, 2019 ■ ■ | • Fell .0007 shy of being the first

- 92 RBI and 53 walks over 144 games.
- Set career highs in various offensive categories, including average, on-base pct. (.389), slugging pct. (.592), OPS (.981), homers, doubles, RBI, runs (97) and hits.
- Finished fourth in the NL Most Valuable Player voting.
- Ranked among NL leaders in 2+ hit games (1st, 59), hits (2nd), triples (2nd), average (2nd), total bases (4th, 337), OPS (4th) and slugging pct. (4th).
- Led the Majors in average (.380) and OBP (.445) after June 15 [min. 125 PA].
- Named NL Player of the Week for Sept. 2-8, 2019 (.542, 4 HR, 14 RBI).
- Did not play after Sept. 17 due to a stress reaction in his back.
- Along with Eduardo Escobar in 2019, formed the first set of NL teammates to ever record 10+ home runs from both sides of the plate in the same season [source: Sportradar].
- They were the second set of teammates in Major League history to each have 3+ games of homering from both sides of the plate in a game in the same season (also: Nick Swisher [3] and Mark Teixeira [3] of the Yankees in 2009).



Tied the club record with 10 consecutive hits for extra bases from May 29-June 10, 2018 (fifth time) [source: Elias Sports Bureau].



SWITCH STATS IN 2019

- Was the first D-back with 10+ home runs from both sides of the plate (20 as LHB/12 as RHB) and first in the NL to do so since Chase Headley/SD in 2012.
 Became the first switch-hitter to lead the NL in multi-hit games since José Reyes/NYM (64) in 2008.
- His .981 OPS was the best by a switch-hitter since 2008, and his 337 total bases were the NL's most since Jimmy Rollins/PHI in 2007 (380).
- His 18 home run increase from 2018 (14 HR) to 2019 (32) was tied for the third most in the Majors (min. 501 PA), trailing Josh Bell/PIT (+25) and Cody Bellinger/LAD (+22)...José Altuve/HOU, Yuli Gurriel/HOU and Marcus Semien/OAK also had an 18-homer jump.



2018

 Increased his average by .069 from 2018 (.260) to 2019 (.329), third best behind Tim Anderson/CWS (.095) and Yoan Moncada/CWS (.080).

VERSATILE

- Was the first player in Major League history to appear in 90+ games in both the infield and outfield in 2019 [source: Elias Sports Bureau].
- Played multiple positions in a game 46 times, including 3 positions twice (April 18 @ Braves and Sept. 16 vs. Marlins).
- Led MLB with 12 triples, the first D-back to do so outright (Chris Owings' 11 triples tied for the lead in 2016).
- Opened the season by not committing an error in his first 219 total chances, the second-best streak to start a season by an Arizona second baseman or shortstop (235 by Jean Segura in 2016).
- Signed a 5-year contract with 2 club options on March 27.

NICKNAME SWAG

Goes by the nickname "Pike," (PEEkay) which originated from the Dominican Republic reference to someone with swagger.



Has hit 2 inside-thepark home runs: July 26, 2017 vs. Braves and Aug. 4, 2019 vs. Nationals...

is the first D-backs player to record multiple inside-the-park home runs.

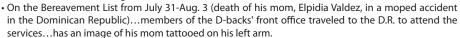
Recorded the fastest times in the 2017 Postseason from home-to-first (3.56, NLDS Game 3), home-

to-second (7.68, Wild Card) and home-to-third (11.10, Wild Card) [source: MLB Statcast].

TRIPLE-DOUBLE

Was the first player in team history with 2 triples in a postseason game in the 2017 NL Wild Card Game vs. Rockies and eighth all-time (see chart on first page).

• Led all of Minor League Baseball in hits (105) and ranked among Pacific Coast League leaders in doubles (T-2nd, 23) and average (6th, .338) at the time of his recall on June 28.





POSTSEASON: Batted 412 with 2 triples, 1 home run and 2 RBI in 4 games...homered in NLDS Game 1 @ Dodgers (off Clayton Kershaw).

FAMILY AFFAIR

- · Is the "cousin-in-law" of Vladimir Guerrero Jr., who he considers his brother...they speak daily.
- The pair played against each other for the first time when the D-backs were in Toronto in 2019 and most recently in 2023.
- · Marte was in attendance in Cleveland for his first All-Star Game in 2019 when Guerrero went to the finals of the Home Run Derby.

	1
5	
1	
5	JIE THE
t	2
-	
,	
-	

PLAYERS WITH MULTIPLE TRIPLES IN A POSTSEASON GAME				
KETEL MARTE	2017	NLWC GAME 1		
MARIANO DUNCAN	1993	NLCS GAME 3		
MARK LEMKE	1991	WS GAME 5		
TOMMY DAVIS	1963	WS GAME 2		
BOBBY RICHARDSON	1960	WS GAME 6		
DUTCH RUETHER	1919	WS GAME 1		
PATSY DOUGHERTY	1903	WS GAME 5		
TOMMY LEACH	1903	WS GAME 1		

SWITCHING THINGS UP

Started switch-hitting at 16 to expand his versatility since he wasn't a power hitter.

GIVING BACK

Helped deliver more than 100 new bikes and helmets to kids at the Boys and Girls Club on June 15, 2018, as part of the D-backs' Safelite AutoGlass Summer of Safety.

BOBBLEHEAD MANIA!

- · Was featured on his second career bobblehead in 2021, when the D-backs gave away the "switch-hitter bobble"...fans either picked up a lefty Ketel bobblehead or a righty Ketel (photo on right).
- His first bobblehead, the Ketel Marte Luchador bobblehead, was on Sept. 8, 2018, in celebration of Hispanic Heritage Day.



PERSONAL

Married to Elisa...has 5 kids: Kelly, Mahienson, Keyden, Keycha and Kadmiel.

CAREER TRANSACTIONS

- Signed by Mariners as a non-drafted free agent (Aug. 13, 2010) [signed by: Bereavement List (July 31-Aug. 4, 2017). Patrick Guerrero, Bob Engle and Franklin Taveras Jr.].
- · Disabled List: fractured left thumb (June 1-July 9, 2015).
- · Disabled List: sprained left thumb (May 22-June 6, 2016).
- · Disabled List: mononucleosis (July 20-Aug. 9, 2016).
- · Traded to D-backs with RHP Taijuan Walker for INF Jean Segura, OF Mitch Haniger and LHP Zac Curtis (Nov. 23, 2016).
- · Injured List: left wrist inflammation (Sept. 9-22, 2020).
- Injured List: strained right hamstring (April 8-May 18, 2021). · Injured List: strained left hamstring (June 27-July 30, 2021).
- Injured List: (Sept. 30, 2022-end of season).

MLB FIRSTS: GAME - July 31, 2015 @ MIN (0-for-4) ♦ HIT - Aug. 1, 2015 @ MIN (1B off K. Gibson) ♦ HOME RUN - Sept. 26, 2015 @ LAA (solo off A. Heaney)







CORBIN MARTIN MLB SERVICE SIGNED THRU 6-2 / 225 R/R 2.079 2024

DEC. 28, 1995 (28) HEMPSTEAD, TEXAS RESIDES
HEMPSTEAD, TEXAS SCHOOL CYPRESS RANCH H.S. TEXAS A&M UNIVERSITY

2023 REVIEW

- Did not pitch in the regular season due to injury (right lat tendon avulsion).
- In 5 games in relief during Spring Training, owned a 3.18 ERA (2 ER in 5.2 IP with 9 strikeouts before being placed on the injured list on March 27.
- Went 0-1 with a 4.84 ERA (12 ER in 22.1 IP) in 7 games (2 starts) over 2 stints in his second season with the D-backs.
- In 17 starts for Triple-A Reno, went 6-7 with a 6.08 ERA (52 ER in 77.0 IP).



- Made 5 appearances (3 starts) in his first season with the Dbacks, going 0-3 with a 10.69 ERA (19 ER in 16.0 IP).
- Start on May 18 @ Dodgers was his first appearance in the Majors since June 3, 2019 @ Mariners with the Astros.
- Was 2-0 with a 5.93 ERA (18 ER in 27.1 IP) in 6 starts with Triple-A Reno. • Did not pitch after June 29 due to a right elbow impingement.
- Entered the season ranked as the D-backs' No. 7 prospect by MLB Pipeline and No. 10 prospect by Baseball America.
- Spent the entire season at the D-backs' Alternate Training Site.
- Placed on the 10-day injured list on July 22 (retro to July 20) while recovering from Tommy John surgery and transferred to the 60-day list on Sept. 25 due to strained left oblique.



2019

- Was limited to 14 games (13 starts) between the Astros and Triple-A Round Rock due to Tommy John surgery on July 3.
- Went 1-1 with a 5.59 ERA (12 ER in 19.1 IP) in 5 starts in his first Major League season with Houston.
- Earned the win in his Major League debut on May 12 vs. Rangers (2 ER in 5.1 IP)...was the fifth Astro to record 9+ strikeouts in his debut.
- Entered the season ranked as the Astros' No. 4 prospect by Baseball America and No. 5 by MLB Pipeline.
- Named to the midand postseason Texas League All-Star Teams with Double-A Corpus Christi, going 7-2 with a 2.97 ERA in



21 games (18 starts). Began the season with Single-A Adv. Buies Creek and did not allow an earned run in 4 games (19.0 IP)

GIG 'EM!

- · Played 3 seasons at Texas A&M University (2015-17), going 11-5 with a 4.01 ERA and 149 strikeouts in 54 games (16 starts).
- · Led the Aggies to their sixth College World Series berth in 2017, earning the win in their Super-Regional-clinching tilt vs. Davidson.

CAREER RECORD [+ MILB INJURY REHAB] YEAR ORG TEAM LEVEL 2017 **HOU GCL Astros** R HOU Tri-City SS 2018 **HOU Buies Creek** A-Adv. **HOU Corpus Christi** AA 2019 **HOU Round Rock** AAA **HOU ASTROS** MLB 2020 Alternate Training Site 2021 ΑZ Reno AAA ΑZ **D-BACKS** MLB 2022 ΑZ Reno AAA **D-BACKS** ΑZ MLB 2023 Injured - Did not play

LONE STAR REUNION

Brent Strom, D-backs pitching coach, was his first Major League pitching coach with the Astros in 2019.

THE 'STROS

Grew up an Astros fan and attended their World Series games in 2005, '17 and '21.

"We heard more from the Pirates and the Brewers leading up to [the MLB draft], and then all of a sudden I get a phone call from the Astros guy. I said 'No way, this can't be happening," Corbin said. "The coolest part was it being my hometown team. I've been cheering for them since I was born it seems like. Growing up and watching them on TV, it was surreal."

THE CAPE

Earned All-Cape Cod League recognition with Falmouth in 2016 after posting a 1.14 ERA with 6 saves in 14 appearances.

PERSONAL

- Married to Alyssa, who competed in the high jump at Texas A&M.
- Has 2 children: Braxton and Sage.

before his promotion on May 1. THAT TAKES MELONS

- Grew up in Hempstead, Texas, approx. 50 miles northwest of downtown Houston.
- Until the 1940s, the town was the top shipper of watermelons in the United States.
- Hempstead still holds an annual Watermelon Festival in July that draws over 5,000 people.



CAREER TRANSACTIONS

- Signed by Astros as a second-round selection in First-Year Player Draft Injured List: recovery from Tommy John (July 20, 2020-end of season). (June 28, 2017) [signed by: Noel Gonzalez].
- Traded to D-backs with RHP J.B. Bukauskas, INF/OF Seth Beer and INF/OF Injured List: right lat tendon avulsion (March 27, 2023-end of season). Josh Rojas for RHP Zack Greinke and cash considerations (July 31, 2019).
- · Injured List: torn ulnar collateral ligament (June 25, 2019-end of season).
- · Injured List: right elbow impingement (June 30, 2021-end of season).
- · Injured List: strained right shoulder (Aug. 31, 2022-end of season).

MLB FIRSTS: GAME — May 12, 2019 vs. TEX (W; 2 ER in 5.1 IP) * STRIKEOUT — May 12, 2019 vs. TEX (S. Choo) * WIN — May 12, 2019 vs. TEX (2 ER in 5.1 IP)



	JUSTIN MARTINEZ						
١	② @justinmartinez						
ı	H/W:	B/T:	MLB SERVICE	SIGNED THRU			
ı	2024						
7							

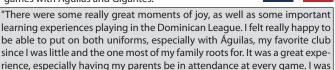
DOB JULY 30, 2001 (22) BONAO, D.R. RESIDES BONAO, D.R.

2024 RANKINGS

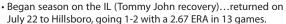
Entered the season rated as the D-backs' No. 26 prospect by MLB Pipeline.

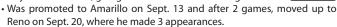
2023 REVIEW

- In his first season with the D-backs, went 0-0 with 1 save, a 12.60 ERA (14 ER in 10.0 IP) and 14 strikeouts over 9 games.
- Spent most of the season with Triple-A Reno, going 2-1 with 9 saves, a 4.20 ERA (23 ER in 49.1 IP) and 67 strikeouts in 47 games.
- Received his first call-up to the Majors on June 27 but did not make his debut before being optioned 2 days later.
- Made his Major League debut on July 7 vs. Pirates in his second stint with Arizona (2 ER in 1.0 IP) and recorded 2 strikeouts.
- Recorded his first save on Aug. 17 @ Padres, striking out 3 over 1.1 innings.
- At age 22-018, became the second-youngest D-backs reliever to collect his first Major League save within his first 5 games (Byung-Hyun Kim, 20-130).
- During his save opportunity, posted a 102.7 MPH fastball.
- Limited right-handers to .192 (5-for-26) with 8 strikeouts.
- Opponents hit .227 (5-for-22) with runners in scoring position.
- Threw his fastball 60.2 pct. of the time and averaged 100.5 mph per pitch.
- Hitters were 1-for-12 off his splitter with 8 strikeouts and a 58.3 whiff pct.
- Fulfilled a dream of playing his first season in the Dominican Winter League last off-season.
- Went a combined 1-0 with a 4.26 ERA (3 ER in 6.1 IP) in 8 games with Águilas and Gigantes.



• Went 3-2 with a 3.00 ERA (12 ER in 36.0 IP) in 18 games between High-A Hillsboro, Double-A Amarillo and Triple-A Reno.





A CLASS ACT

really happy and proud of that."

Is a member of the 2020 graduating class from the D-backs' academic program, which has helped 89 Minor Leaguers in the organization to achieve their high school equivalence diploma since 2015.



"I'm so grateful to the D-backs for the support they gave me for my studies, to all the teachers that were always there for us in that process of our education. My family and I were so happy with that achievement. Education is something very important. As an athlete, we don't always have that opportunity to graduate. My mother and father were very happy when I came home with that diploma."

CAREER	RECOR	D [+ Milb injury	REHAB]
YEAR	ORG	TEAM	LEVEL
2018	ΑZ	DSL D-backs 1	R
	ΑZ	DSL D-backs 2	R
2019	ΑZ	DSL D-backs 2	R
	ΑZ	AZL D-backs	R
	ΑZ	Missoula	R-Adv.
2020	Did ı	not play - no MiLB :	season
2021	ΑZ	Visalia	Α
2022 +	ΑZ	ACL D-backs Red	R
+	ΑZ	ACL D-backs Black	k R
	ΑZ	Hillsboro I	High-A
	ΑZ	Amarillo	AA
	ΑZ	Reno	AAA
2023	ΑZ	Reno	AAA
	ΑZ	D-BACKS	MLB

CHECK THE I.D.

At the time of his addition to the D-backs' 40-man roster in November 2022, was the youngest player...is now the third-youngest behind Jordan Lawlar (DOB: July 17, 2002) and Cristian Mena (Dec. 21, 2002).

FALL LEAGUER

Pitched for Salt River in the 2022 Fall League and was selected to the "Fall Stars Game" with D-backs' infielder Jordan Lawlar after posting a 2.35 ERA (2 ER in 7.2 IP) and 13 strikeouts.

Limited to 7 starts with Single-A Visalia before undergoing season-ending Tommy John surgery on July 6...went 1-3 with a 6.65 ERA (17 ER in 23.0 IP) and 24 strikeouts.



CAREER TRANSACTIONS

Signed by D-backs as a non-drafted free agent (March 5, 2018) [signed by: Injured List: torn right ulnar collateral ligament (June 18, 2021-end of season).
 César Gerónimo and Jose Ortíz].
 Injured List: recovery from Tommy John surgery (April 8-July 21, 2022).

MLB FIRSTS: GAME — July 7, 2023 vs. PIT (ND; 2 ER in 1.0 IP) ◆ STRIKEOUT — July 7, 2023 vs. PIT (J. Palacios) ◆ WIN — N/A

TEAM HISTORY & RECORDS



JAKE MCCARTHY @jakemccarthy31 H/W: MLB SERVICE SIGNED THRU 6-2 / 215 L/L 1.124 2024

JULY 30, 1997 (26) SCRANTON, PA RESIDES SCRANTON, PA. SCHOOL SCRANTON H.S. UNIVERSITY OF VIRGINIA

2023 REVIEW

- In his third season with Arizona, hit .243 (67-for-276) with 7 doubles, 5 triples, 2 homers, 16 RBI, 26 walks and 26 stolen bases in 99 games.
- Set career highs in triples, walks and stolen bases.
- Made his second consecutive Opening Day roster.
- Was 26-for-30 (86.7) in stolen bases and finished second on the club.
- His 7 games with 2+ stolen bases were the sixth most in the Majors and second most on the D-backs behind Corbin Carroll (12).
- Was 1 of 9 players in the Majors to record 4+ games with 2+ hits and 2+ stolen bases this season.
- Made 65 starts in right field and 12 in center.
- Optioned twice to Triple-A Reno, where he hit .360 (71-for-197)/1.010 OPS with 13 doubles, 3 triples, 9 homers, 36 RBI and 15 stolen bases in 45 games.
- Became the first Aces player to win back-to-back Pacific Coast League Player-of-the-Week honors (September).
- · Named the D-backs' Rookie of the Year by the Arizona chapter of the BBWAA after hitting .283 (91-for-321) with 16 doubles, 3 triples, 8 home runs, 43 RBI and 23 stolen bases in 99 games.



- Ranked among NL rookies in stolen bases (1st), triples (T-4th), hits (5th), RBI (7th), total bases (137, 7th) and doubles (8th).
- · Made his first Opening Day roster.
- His .531 average (17-for-32) with RISP and 2 outs ranked atop the Majors, ahead of Brad Miller/TEX (.429) and Aaron Judge/NYY (.405).
- Made 34 starts in right field, 27 in left, 11 at DH and 10 in center.
- Hit .300 (69-for-230) with 10 doubles, 2 triples, 5 homers, 34 RBI and 21 stolen bases following the All-Star break.
- Batted .369 (52-for-141)/1.053 OPS with 11 doubles, 3 triples, 5 homers, 27 RBI, 19 walks and 11 stolen bases over 36 games with the Aces.

His 23 stolen bases in 2021 rank third all-time among Dbacks' rookies, be-

and Chris Young (27 in 2007).



R.O.Y. LOOKS

Finished 4th in the 2022 NL Rookie of the Year vote (4 third-place votes) to become the first Arizona rookie to receive NL ROY votes since RHP Yoshi Hirano in 2018.

AZ FAM

Upon learning that then-Phoenix Suns' guard, Cam Payne, was a fan, McCarthy invited him to the Sept. 14, 2022 game vs. Dodgers via social media...animated t-shirts were made and Payne got to celebrate the D-backs' 10th-inning walkoff at home plate with the team.



2021

- Hit .220 (13-for-59) with 3 doubles, 2 home runs and 4 RBI in 24 games in his first Major League season.
- Led the club with 3 assists in only 19 games in the outfield.
- Made debut on Aug. 27 @ Phillies...grew up in nearby Scranton.
- Batted .253 with 14 doubles, 11 triples, 15 homers and 54 RBI in 85 games with Double-A Amarillo and Triple-A Reno...led Minor League Baseball in triples at the time of his promotion.
- · Cited as the Best Baserunner and Fastest Baserunner in Triple-A West by Baseball America in their Best Tools edition.

CAREER	RECOR	D [+ Milb Injl	JRY REHAB]
YEAR	ORG	TEAM	LEVEL
2018	ΑZ	AZL D-backs	R
	ΑZ	Hillsboro	SS-A
2019	ΑZ	Visalia	A-Adv.
2020	ΑZ	Instructional Le	eague
2021	ΑZ	Amarillo	AA
	ΑZ	Reno	AAA
	ΑZ	D-BACKS	MLB
2022	ΑZ	Reno	AAA
	ΑZ	D-BACKS	MLB
2023	ΑZ	Reno	AAA
	ΑZ	D-BACKS	MLB

MLB PLAYERS WITH MOST G WITH 2+ HITS AND 2+ SB IN	
WITH 2T HITS AND 2T SO IN	2023
RONALD ACUÑA / ATL	8
ESTEURY RUIZ / OAK	8
BOBBY WITT JR. / KC	7
CORBIN CARROLL / AZ	6
C.J. ABRAMS / WSH	5
JI HWAN BAE / PIT	5
TREA TURNER / PHI	5
HA-SEONG KIM / SD	4
JAKE MCCARTHY / AZ	4

LONGEST HOME RUN BY A D-BACKS ROOKIE SINCE 2015 [SOURCE: STATCAST]			
KEVIN CRON		453	
SEPT. 23, 2019 @ RANGERS	ADRIAN SAN	MPSON	
JAKE MCCARTHY		451	
SEPT. 9, 2022 @ ROCKIES	GERMÁN MÁ	RQUEZ	
CHRISTIAN WALKER		447	
MAY 31, 2019 VS. METS	ZACK WHEE	LER	
CORBIN CARROL		446	
JULY 23, 2023 @ REDS	LUKE WEAV	ER	
BRANDON DRURY		445	
APRIL 28, 2016 VS. CARDINALS	MICHAEL W	ACHA	
CHRISTIAN WALKER		445	
SEPT. 2, 2019 VS. PADRES	JAVY GUERR	Α	

FALL BALL

Played in 20 games with Salt River in the 2019 Arizona Fall League, batting .265 with 1 home run and 6 RBI.

CAPE COD LEAGUE

Hit .387 AVG/.441 OBP/.613 SLG in 9 games with Harwich of the 2017 Cape Cod League.

BASEBALL OPERATIONS

· Gained 20 pounds of muscle in 2020 and said it added more fluidity to his swing.



· He and former high school teammate, Kraigen Rasalla, analyzed metrics derived from a Blast Motion sensor on his bat which allowed him to do some experimenting to see what changes seemed to correlate with better bat speed.

"He really took a big step forward," D-backs assistant general manager Amiel Sawdaye told Baseball America. "He looked more athletic, looser and was really hitting the ball hard all over the field."

WHAT IS A WAHOO?

- Plaved 3 seasons at the University of Virginia (2016-18)...was teammates with fellow D-back, Pavin Smith in 2016-17.
- Limited to just 20 games as a junior due to an injured left wrist when diving for a ball...missed the next 37 games.

USA! USA! USA!

Competed with USA Baseball's 2017 Collegiate National Team... also on the roster: Seth Beer, Nick Madrigal and Casey Mize.

WE ARE FAMILY...

- · Father, Joe Sr., played baseball at the University of South Carolina and was drafted 3 times.
- Brother, Joe Jr., also played baseball at the University of Virginia from 2013-15 and made his MLB debut with the Giants in 2020.

The McCarthy Family (Joe Sr., Joe Jr., Jake and sister Morgan) all wore No. 31 at Scranton High School and the



 Holds Scranton High School records for rushing yards in school history (6.080), season (2.105) and game (351)...also is the school's all-time touchdown leader in history (80), season (30)

- and game (5). • In injury-shortened senior season, he rushed for 1,730 yards and 30 touchdowns in just 8 games and was named Lackawanna Football Conference Division I Offensive Player of Year.
- Is the Lackawanna Football Conference Division I career record holder in rushing, scoring and touchdowns.
- Recorded 28 100+ yard rushing games and 12 200+ yard rushing performances in his career.

"Jake was a once in a lifetime football player," said former high school football coach Mike Marichak. "I have never seen a better running back in my coaching career like Jake. His size and speed were unbelievable but the thing that really was impressive was his vision as a running back. He was just a natural athlete that possess tools that you can never teach. Jake was a game changer, whenever the ball was in his hands whether it was offensive, special teams, defense or anywhere on the field you know that he has a chance to go the distance. Jake was a hard working and determined athlete. Besides all that he is even a better kid, very humble and respectful and a pleasure to coach. Just an outstanding young man."

CAREER TRANSACTIONS

- Signed by D-backs as a Competitive Balance A selection (39th overall) in Injured List: sprained left ankle (July 8, 2019-end of season).
- First-Year Player Draft (June 12, 2018) [signed by: Rick Matsko]. • Bereavement List (Sept. 23-25, 2022).
- Injured List: sprained right wrist (May 4-June 3, 2019).

MLB FIRSTS: GAME — Aug. 27, 2021 @ PHI (0-for-3, BB) ♦ HIT — Aug. 29, 2021 @ PHI (2B off R. Suárez) ♦ HOME RUN — Sept. 20, 2021 vs. ATL (solo off R. Rodriguez)



61

PLAYERS





	SCOTT MCGOUGH				
ı	Pronunciation: mick-GUFF				
H/W: B/T: MLB SERVICE SIGNED THRU				SIGNED THRU	
ı	5-11 / 190 R / R 1.046 2024 (CLUB OPTION FOR 2025)				

DOB
OCT. 31, 1989 (34)
MONROEVILLE, PA.
RESIDES
SCOTTSDALE, ARIZ.
SCHOOL
PLUM SENIOR H.S.
UNIVERSITY OF OREGON

2023 REVIEW

- Went 2-7 with 9 saves, a 4.73 ERA (37 ER in 70.1 IP) and 86 strikeouts in 63 games in his first season with Arizona.
- Made his D-backs debut on March 31 @ Dodgers...marked his first appearance in the Majors since Sept. 20, 2015 @ Nationals while with the Marlins.
- Recorded his first Major League save on April 2 @ Dodgers.
- Posted a career and team-high 17 straight games (22.1 IP) without yielding an earned run from May 14-June 25...recorded 5 saves, a 0.85 WHIP, .133 opponent average and 32 strikeouts in the span.
- Did not allow an earned run in 11 straight road games (13.2 IP) from May 16-July 1, with 5 saves, a 1.10 WHIP, .130 opponent avg. and 19 strikeouts.
 Recorded his first win in the Majors on July 8 vs. Pirates.
- Ranked among NL relievers in the first half of the season in innings (2nd, 46.1 IP), strikeouts (T-3rd, 57) and WHIP (6th, 0.97) [min. 25 games].
- Made his first start in the Majors on Aug. 19 @ Padres (ND; 0 ER in 2.1).
- Placed on the 15-day injured list on Sept. 17 (right shoulder inflammation).
- Limited opponents to .198 (25-for-126) off his splitter with 45 strikeouts and a 41.9 whiff pct.
- Held lefties to .163 (20-for-123) with 40 strikeouts.
- Limited opponents to .238 (30-for-126) with runners on base.
- Placed on the IL on September 17 (right shoulder inflammation).

COMMUNITY STAR

- In December 2023, was part of the Homeward Bound Shopping Spree and accompanied 1 of 25 selected teenagers while they spent their \$250 award.
- In August 2023, he and Zac Gallen visited a local elementary to outfit students from low-income areas with essentials they need for the school year.
- Together with the Assistance League, the D-backs Delivering Dreams Bus is a mobile dressing center stocked with shoes, clothes and school supplies, that travels across Phoenix to outfit thousands of students in need.

NIPPON BASEBALL

- Returned to MLB after 4 seasons (2019-22) with the Yakult Swallows of Nippon Professional Baseball...went 15-8 with 80 saves, a 2.94 ERA (76 ER in 232.2 IP) and 251 strikeouts in 236 games.
- Was part of 2 consecutive Central League Championships (2021-22).
- In 2022, went 2-2 with 38 saves, a 2.35 ERA (14 ER in 53.2 IP) and 59 strikeouts in 55 games, while finishing second in saves in the Central League.

"It feels great to be back in the league. When I first went over to Japan, the first thought was to play there for a year and kind of propel myself back to the Major Leagues. But once I got to Japan, I loved it so much and I realized it was such a fantastic place. I considered spending the rest of my career there. The baseball was better than I expected. The fans were awesome. The Swallows treated me great. The whole experience was amazing. But if you throw well enough, there are scouts everywhere."

- Won silver with Team USA at the 2020 Tokyo Olympics and led the staff with 5 appearances.
- Pitched a scoreless inning in the Group B finale vs. Korea and struck out 2, helping tie the U.S. record for team strikeouts in a game (14).



YEAR	ORG	TEAM	LEVEL
2011	LAD	Ogden	R
	LAD	Great Lakes	Α
2012	LAD	R. Cucamonga	A-Adv.
	MIA	Jupiter	A-Adv.
2013	MIA	Jacksonville	AA
	MIA	New Orleans	AAA
2014	Injur	ed - Did not play	
2015 +	MIA	Jupiter	A-Adv.
	MIA	Jacksonville	AA
	MIA	New Orleans	AAA
	MIA	MARLINS	MLB
2016	MIA	New Orleans	AAA
	BAL	Norfolk	AAA
	BAL	Bowie	AA
2017	BAL	Norfolk	AAA
	BAL	Bowie	AA
2018	COL	Albuquerque	AAA
2019	NPB	Yakult Swallows	Fgn.
2020	NPB	Yakult Swallows	Fgn.
2021	NPB	Yakult Swallows	Fgn.
2022	NPB	Yakult Swallows	Fgn.
2023	ΑZ	D-BACKS	MLB

BIG LEAGUE DEBUT

- Made 6 appearances with the Marlins in 2015 and went 0-0 with a 9.45 ERA (7 ER in 6.2 IP).
- Made his Major League debut on Aug. 20 vs. Phillies (3 ER in 0.2 IP).
- Attended the University of Oregon from 2009-11.
- Received the "Team Captain" Award in his junior year after appearing in a school-high 74 games.
- Was teammates with current Angels' pitcher, Tyler Anderson.

FALL LEAGUE

Pitched with Phoenix in the 2012 Arizona Fall League...had a 1.13 ERA (2 ER in 16.0 IP) over 9 games (2 starts).

PERSONAL

Married to Lauren...has a daughter, Dakota, who was born in Japan during his stint in Nippon Pro Baseball, and a son, Griffin.



- A member of the 2010 USA Baseball Collegiate National Team and owned a 0.82 ERA in 11.0 innings over 5 games.
- With fellow Oregon Duck and current Angels' pitcher Tyler Anderson, they led USA to a silver medal at the FISU World University Baseball Championships in Japan.

POPS COULD PITCH

Father, Tom, pitched in the Cleveland organization for 7 seasons (1973-79) and reached AAA in 3 times...was on Cleveland's active roster in 1977 but did not make his Major League debut.

- Signed by Dodgers as a fifth-round selection in First-Year Player Draft (June Claimed off waivers by Orioles (April 15, 2016). 11, 2006) [signed by: Hank Jones].
- · Traded to Marlins with RHP Nathan Eovaldi for INF Hanley Ramirez and LHP Randy Choate (July 25, 2012).
- · Disabled List: torn ulnar collateral ligament (April 3, 2014-end of season).
- Disabled List: recovery (ulnar collateral ligament) (April 9-June 2, 2015).

DUCK INSTEAD OF BUCK

Originally selected by the Pirates in the 46th round of the 2008 MLB Draft out of Plum Senior (Pa.) High School, but chose to attend the University of Oregon...was selected by the Dodgers in the 5th round in 2011.

- · Disabled List: strained right hamstring (May 8-27, 2017).
- Disabled List: strained right hamstring (June 2-10, 2017). · Signed by D-backs as a free agent (Dec. 15, 2022).
- · Paternity List: April 11-12, 2023.
- Injured List: right shoulder inflammation (Sept. 17, 2023-end of season).

MLB FIRSTS: GAME — Aug. 20, 2015 vs. PHI (ND; 3 ER in 0.2 IP) ♦ STRIKEOUT — Aug. 20, 2015 vs. PHI (D. Brown) ♦ WIN — July 8, 2023 vs. Pirates (0 ER in 2.0 IP).





TEAM HISTORY & RECORDS



RISTIAN MENA O. @cristianmena H/W: B/T: MLB SERVICE SIGNED THRU

0.000

2024

DEC. 21, 2002 (21) SAN FRANCISCO DE MACORIS, D.R. RESIDES
SAN FRANCISCO DE MACORIS, D.R.

2024 RANKINGS

Entered the season rated as the D-backs' No. 11 prospect by MLB Pipeline.

6-2 / 170

R/R

2023 REVIEW

- Combined to go 8-7 with a 4.85 ERA (72 ER in 133.2 IP), .248 opponent average, 64 walks and 156 strikeouts (10.50 K/9.0 IP) over 27 starts between Double-A Birmingham and Triple-A Charlotte.
- Spent most of the season with Birmingham, going 7-6 with a 4.66 ERA (59 ER in 114.0 IP), .234 opponent average and 136 strikeouts in 23 starts.
- Ranked among Birmingham leaders [min. 10 starts] in wins (1st), quality starts (11), strikeouts per 9.0 innings pitched (1st, 10.74), strikeouts (T-1st) and innings (2nd).
- · Ranked among Southern League leaders (Double-A) in quality starts (1st), strikeouts per 9.0 innings pitched (4th) and strikeouts (T-4th).
- Recorded a season-high 11 strikeouts on May 4 @ Chattanooga and struckout 10+ batters on 3 occasions at Double-A.
- Was promoted to Triple-A on Aug. 29 and went 1-1 with a 5.95 ERA (13 ER in 19.2 IP) and 20 strikeouts over 4 starts.
- Entered the season rated as the White Sox's No. 6 prospect by Baseball America and No. 7 by MLB Pipeline.
- Contract was selected by the White Sox to their 40-man roster in November.
- · Went a combined 2-6 with a 3.80 ERA (44 ER in 104.1 IP) and 126 strikeouts over 24 starts between Single-A Kannapolis, High-A Winston-Salem and Double-A Birmingham.
 - 2022

• Split the majority of the season between Kannapolis (11 starts) and Winston-Salem (10 starts) before being promoted to Birmingham in late August for his final 3 starts.

HANDLING THE ROCK

Enjoyed watching and playing basketball with family and friends in the Dominican Republic...he didn't cheer for a particular team, but really enjoyed watching the best point quards in the NBA.



"As kids, we used to try and do the things we saw these amazing point guards do on TV. We tried to replicate the dribbling skills, the ball control and quick drives like Stephen Curry and Chris Paul. That always my favorite position to watch."

CAREER RECORD [+ MILB INJURY REHAB] YEAR ORG TEAM LEVEL 2021 CWS ACL White Sox R 2022 CWS Kannapolis Α CWS Winston-Salem High-A CWS Birmingham 2023 CWS Birmingham AA CWS Charlotte AAA

YOUNGEST ON THE FARM

With Charlotte in 2023, was the youngest starting pitcher in all of Triple-A at 20 years old (DOB: Dec. 21, 2002.

IDOLIZING "ACE"

Grew up idolizing the late Royals pitcher, Yordano Ventura, in the Dominican Republic.

"I'm aggressive like [Ventura]. But I'm more patient, under control and calmed down. I'm never afraid. I think I took that from him."

Mena told James Fegan of The Athletic in 2022.

In 13 games (12 starts) with ACL White Sox, went 1-4 with a 7.82 ERA (42 ER in 48.1) and 62 strikeouts during his first pro season.



MLB HERMANOS

His younger brother, Bryan, is a righthanded pitcher in the Rockies' organization...the 19-year-old pitched in the Arizona Complex League in 2023.

CAREER TRANSACTIONS

• Signed by White Sox as a non-drafted free agent (July 2, 2019) [signed by: • Traded to D-backs for OF Dominic Fletcher (Feb. 3, 2023). Marco Paddy].

ORGANIZATION



GABRIEL MORENO © @gabriel_mo13 H/W: B/T: MLB SERVICE SIGNED THRU 5-11 / 195 R / R 1.061 2024

DOB FEB. 14, 2000 (24) BARQUISIMETO, VEN. RESIDES BARQUISIMETO, VEN.

2023 REVIEW

- Hit .284 (97-for-341)/.339 OBP with 19 doubles, 1 triple, 7 homers, 50 RBI and 29 walks in 111 games in his first season with Arizona.
- Finished first in the Majors [min. 90 games] with a 38.6 caught stealing pct. (22-for-57) while his 22 caught stealings tied for seventh.
- Ranked atop MLB catchers [min. 90 games] in average (.284) behind Willson Contreras/MIL (.291).
- His .284 AVG. ranked second on the team behind only Corbin Carroll (.285).
- Posted the fourth highest batting AVG. in franchise history among catchers [min. 90 games], behind Johnny Estrada (.302/2006) and Miguel Montero (.294/2009; .286/2012).
- Made his first Opening Day roster.
- Hit his first homer as a D-back on April 18 @ Cardinals (2-run HR).
- Placed on the 10-day IL from July 23-Aug.13 (left shoulder inflammation).
- After being reinstated from the IL, hit .311 (37-for-119)/.878 OPS in 37 games and the D-backs went 22-15.
- Recorded his first career grand slam on Aug. 19 @ Padres in Game 2 of the doubleheader and first 5-RBI game in the Majors.
- Posted his first career 4-hit performance on Sept. 15 vs. Cubs (4- for-4 with 1 double).
- Delivered his first career walk-off hit on Sept. 16 vs. Cubs in the bottom of the 13th inning.

POSTSEASON: Hit .238 (15-for-63) with 1 double, 4 homers, 12 RBI and 6 walks over 17 games...led the team in RBI and tied for most homers (also: Alek Thomas).

2023 POSTSEASON HIGHLIGHTS

- Became the first catcher with 4+ homers in a single Postseason age 23 or younger...only Sandy Alomar Jr. has hit more homers (5) in a Postseason.
- Among catchers in their first 17 Postseason games, his 4 homers tied for third most, behind Gary Sanchez (5) and Jason Varitek (5), while his 12 RBI tied for fifth, behind Ivan Rodriguez (15), Benito Santiago (14), Bill Dickey (13) and Yorvit Torrealba (13).
- At 23 years and 256 days, he became the sixth-youngest catcher with a World Series homer, older than: Yogi Berra (22-143), Johnny Bench (22-308), Bill DeLancey (22-313), Tim McCarver (22-362) and Buster Posey (23-218).
- At 23 years and 248 days of age, he became the third-youngest catcher in Postseason history to reach base 4 times in a single game, behind Joe Garagiola (20-240 on Oct. 10, 1946) and Buster Posey (23-207 on Oct. 20, 2010).
- Ranks first on the all-time Postseason list among D-backs' catchers in hits, homers, RBI, runs (6) and extra-base hits (5).
- Hit .319 (22-for-69)/.356 OBP with 1 double, 1 homer and 7 RBI in 25 games over his first 2 stints in the Majors with Toronto.
- Became the third player in Blue Jays history to notch multiple 3-hit performances within his first 5 MLB games on June 17 vs. Yankees (also: Travis Snider in 2008 and Pat Borders in 1988).
- Threw out 7-of-17 (41 pct.) attempted basestealers with Toronto.
- Spent majority of the season with Triple-A Buffalo, batting .315 (75-for-238)/.806 OPS with 16 doubles, 3 homers and 39 RBI in 62 games...threw out 18-of-44 attempted basestealers (41 pct.) with the Bisons.
- Slugged his first career Major League home run on the final day of the 2022 regular season on Oct. 5 @ Orioles in Game 1 of a doubleheader.
- Finished the year rated by Baseball America as the Blue Jays' top prospect and No. 3 overall.

CAREER	RECOR	D [+ Milb Injury	REHAB]
YEAR	ORG	TEAM	LEVEL
2017	TOR	DSL Blue Jays	R
2018	TOR	GCL Blue Jays	R
	TOR	Bluefield	R
2019	TOR	Lansing	Α
2020	TOR	Alternate Training	Site
2021	TOR	New Hampshire	AA
+	TOR	FCL Blue Jays	R
	TOR	Buffalo	AAA
2022	TOR	Indianapolis	AAA
	TOR	BLUE JAYS	MLB
2023+	ΑZ	Reno	AAA
	ΑZ	D-BACKS	MLB

 Won his first NL Rawlings Gold Glove Award® in 2023 and became the first Dbacks' catcher to earn the honors.



- His 20 def. runs saved led all catchers (fifth among position players).
- Ranked first [min. 90 games] with a 38.6 caught stealing pct. (22-for-57)...in 104 games, had a .997 fielding pct. and committed 3 errors in 879 total chances in 854.0 innings.

SUPERSTAR CAMP

Served as the celebrity coach in the D-backs' Superstar Baseball Camp in July 2023 at Chase Field for players ages 7-12.



Played in the Venezuelan Winter League with Lara, the local club he grew up rooting for, during the 2020-21 and '21-22 seasons.

"I've played 2 season there and the experience you gain has helped me in my career. A lot of veterans helped me out. Just the words they shared with me and the little things, I'm so grateful for everything."

IEAM HISTORY & RECORDS

A BOYHOOD IDOL

Fulfilled a lifelong dream when he got the opportunity to meet Venezuelan legend and one of his idols, Miguel Cabrera, during his first call-up to the Major Leagues on June 11, 2022 @ Tigers. "He's a legend to all of us in Venezuela," said Moreno. "A Hall-of-Famer, God-willing. I'm extremely proud to have been able to meet him while making my debut versus Detroit. Extremely proud to be able to exchange a few words with him. It was really exciting."

- Limited to just 35 games between Double-A New Hampshire and Triple-A Buffalo due to a fractured right thumb.
- In 32 games with New Hampshire, hit .373 (47-for-126)/1.092

 OPS with 9 doubles, 1 triple, 8 home runs and 45 RBI.
- Reached base safely in 13 straight games from May 4-23, batting .404 (21-for-52)/1.137 OPS with 4 doubles, 3 homers, 17 RBI and 6 walks, including an 11-game hitting streak.
- Threw out 14-of-32 (44 pct.) attempted basestealers with the Fisher Cats.
- Entered the year rated by Baseball America as the Blue Jays' No. 8 prospect.

FALL LEAGUE

ıÐı

- Played with Mesa in the Arizona Fall League in 2021, hitting .329 (28for-85)/.904 OPS with 11 doubles, 1 homer and 18 RBI over 22 games.
- Selected to participate in the AFL Fall Stars Game at Salt River Fields.

WHAT ALMOST WASN'T

- Almost gave up his baseball dreams at age 9 in the late 2000s when Venezuela was suffering from food shortages, poverty issues, a country-wide energy crisis and economic decline, which took its toll on Moreno's family.
- With 4 children to care for, his father, José, struggled to provide for the family, which forced the youngest Moreno to quit baseball for lack of funds.

"My dad wasn't making much money. He couldn't find much money, and when he did, it was for food, not for baseball."

Gabriel Moreno to MLB.com.

"He picked me up, dropped me off, made everything easier for me. He helped me return to baseball. Thanks to him, I was able to go to the academy that signed me. I'm so grateful for him. He's been like a father to me and his whole family has helped me so much."

Gabriel Moreno to MLB.com about Jose Mejia.

 Moreno's baseball dream was kept alive thanks to Jose Mejia, president of the local "12 de Octubre" baseball school...Mejia believed in his ability so much that he did everything he could to ensure he got back on the field at age 11, including letting him stay at his home for days and becoming his main method of transportation getting to away games.

FROM SHORTSTOP TO BACKSTOP

Grew up playing shortstop throughout his amateur career and was a fan of the Mets' Francisco Lindor...converted to catcher by Blue Jays' scout, Francisco Plasencia, in 2016 at the age of 16 during the signing process.

THE BEAUTIFUL GAME
 Began playing soccer more regularly at age 9 when he was temporarily taken away from baseball due to economic hardships

• He would dribble the ball in his neighborhood and play in pick-up games...his favorite player is Brazilian forward, Neymar, because of what he calls, "an unbelievable talent on the field and the ability to create incredible plays."

Batted .280 (86-for-307)/.822 OPS with 17 doubles, 5 triples, 12 homers and 52 RBI in 82 games with Single-A Lansing.

PERSONAL

Married to Rosmila...has a son, Gabriel Rodrygo.

- Signed by Blue Jays as a non-drafted free agent (Aug. 3, 2016) [signed by: Injured List: left shoulder inflammation (July 23-Aug. 12, 2023).
 Francisco Plasencia].
 Paternity List: Sept. 11-14, 2023.
- Injured List: fractured right thumb (June 30-Sept. 23, 2021).

CAREER TRANSACTIONS

 Traded to D-backs with OF Lourdes Gurriel Jr. for OF/C Daulton Varsho (Dec. 23, 2022).

MLB FIRSTS: GAME - June 11, 2022 @ DET (1-for-4) * HIT - June 11, 2022 @ DET (1B off G. Soto) * HOME RUN - Oct. 5, 2022 @ BAL (3-R off M. Baumann)

PLAYERS



KYLE NELSON

H/W:	B/T:	MLB SERVICE	SIGNED THRU
6-1 / 175	L/L	2.076	2024

JULY 8, 1996 (27) SAN FRANCISCO, CALIF. RESIDES SAN FRANCISCO, CALIF. SCHOOL GALILEO H.S. UC SANTA BARBARA

2023 REVIEW

- Went 7-4 with a 4.18 ERA (26 ER in 56.0 IP) in 68 games (2 starts) in his second season with Arizona.
- Set career highs in games, starts, innings, wins and strikeouts.
- In his first 22 games, went 4-1 with a 1.42 ERA (3 ER in 19.0 IP) and 22 strikeouts.
- Did not allow an earned run in a career high 12-straight home games (9.2 IP) from April 8-May 27, going 2-1 with 11 strikeouts.
- Made his second career start on July 8 vs. Pirates, allowing no hits and striking out 3 in 1.1 innings (last: June 12, 2022 @ Phillies).
- Yielded no walks over a career-best 17 games from June 20-Aug. 8 (15.2 IP, 59 BF)...surpassed his previous mark of 15 in 2022.
- In his last 10 road games, went 1-0 with a 0.77 ERA (1 ER in 11.2 IP), 0.69
 WHIP and 11 strikeouts.

POSTSEASON: Appeared in 5 games, going 0-0 with a 3.60 ERA (2 ER in 5.0 IP)...made his Postseason debut in Game 1 of the NLCS @ Phillies on Oct. 16 (0 ER in 1.1 IP)...was scoreless in 3 of his 5 outings.

Appeared in 43 games in his first season with the D-backs, going 2-1 with a 2.19 ERA (9 ER in 37.0 IP), 1.08 WHIP and .194 opponent average...ranked among NL relievers [min. 40 G] with fewest home runs allowed (T-1st, 1).



- Went 1-0 with a 1.82 ERA (6 ER in 29.2 IP) and 0.98 WHIP in 34 games prior to All-Star break...ranked among NL relievers in ERA (8th) and WHIP (10th).
- Did not issue a walk in 15 straight games (13.1 IP) from April 20-June 10.
- Picked up his first Major League win on May 9 vs. Marlins.
- Made his first career start on June 12 @ Phillies (ND; 0 ER in 1.0 IP).
- Had an 11-game scoreless streak (10.0 IP) from July 10-Sept. 9.
- On the 15-day injured list from Aug. 5-31 (lower back spasms) and reinstated on Sept. 1...appeared in 5 more games before landing back on the 15-day injured list (left elbow inflammation).
- Went scoreless in 11 of his last 12 outings of 2022.
- Made 10 appearances with Cleveland and went 0-0 with a 9.31 ERA (10 ER in 9.2 IP).
- Spent majority of the season with Triple-A Columbus, going 0-1 with 1 save, a 6.66 ERA (19 ER in 25.2 IP) and 30 strikeouts in 25 games.



- Claimed off waivers by the D-backs on Nov. 24.
- Spent most of the year at Cleveland's Alternate Training Site.
- Made his Major League debut on Sept. 10 vs. Royals (4 ER in 0.2
- Optioned back to the Alternate Site on Sept. 16.
- Combined to go 4-4 with 7 saves, a 2.28 ERA, 69 strikeouts, a .169 opponent average and a 0.89 WHIP in 42 games over 3 stops in the Indians' Minor League system.
- Began the season with an 18-game streak without allowing an earned run (22.0 IP).



CAREER	RECORE) [+ Milb Injur	/ REHAB]
YEAR	ORG	TEAM	LEVEL
2017	CLE	Mahoning Valley	SS-A
2018	CLE	Lake County	Α
	CLE	Lynchburg	A-Adv.
2019	CLE	Lynchburg	A-Adv.
	CLE	Akron	AA
	CLE	Columbus	AAA
2020	CLE	Alternate Trainin	g Site
	CLE	INDIANS	MLB
2021	CLE	INDIANS	MLB
	CLE	Columbus	AAA
2022	ΑZ	Reno	AAA
	ΑZ	D-BACKS	MLB
2023	ΑZ	D-BACKS	MLB



On June 28, 2023, Kyle Nelson served lunch to 40 veterans at Catholic Charities of Arizona's MANA House with Ryne Nelson.

WANNA HAVE A CATCH?

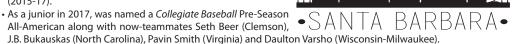
• While awaiting the start of the 2020 Major League season, Nelson stayed in shape by playing catch in various Santa Barbara parks with former University of California, Santa Barbara teammate and fellow Cleveland pitcher Shane Bieber.

"It brought some comfort to both of us to be able to play catch together. We know each other's stuff so well," Bieber said.

 Caught grief from a lady for playing catch at the park during the lockdown.

"They think we're playing catch just to have a catch. I'm like, 'I have to keep up with this. This is my job. I have to stay ready," Bieber added. ORGANIZATION

• Attended the University of California, Santa Barbara for 3 years (2015-17).



- · Was 7-2 with 2.18 ERA and a team-high 10 saves in 2016 to help the Gauchos earn a berth in the College World Series...posted a 3.0-inning save on June 20 vs. University of Miami.
- Did not allow an earned run over a school-record 49.0-inning stretch from 2015-16.

HIGH SCHOOL DAYS

- Is a 2014 graduate of Galileo High School in San Francisco where he played football and baseball.
- As a senior, he threw a no-hitter against Balboa High School on April 9, 2014 but lost 1-0 when the lone run scored
- Set Academic Athletic Association (AAA) records with 3,244 yards passing and 47 touchdowns in his final football season and led Galileo to a city championship.
- · Notable high school alumni include Hall-of-Famers Joe DiMaggio and Tony Lazzeri, who was a part of the 1927 Yankees' "Murderer's Row".

- Signed by Indians as a 15th-round selection in First-Year Player Draft (June Claimed off waivers by D-backs (Nov. 24, 2021). • Injured List (May 18-27, 2022).
 - 27, 2017) [signed by: Carlos Muniz].
- Disabled List: back strain (May 27-June 6, 2018).
- Disabled List: strained left shoulder (July 8-14, 2018).
- · Injured List: blister (July 16-29, 2019).

- · Injured List: lower back spasms (Aug. 5-31, 2022).
- · Injured List: left elbow inflammation (Sept. 13, 2022-end of season).

MLB FIRSTS: GAME — Sept. 10, 2020 vs. KC (4 ER in 0.2 IP) ◆ STRIKEOUT — April 28, 2021 vs. MIN (B. Rooker) ◆ WIN — May 9, 2022 vs. MIA (0 ER in 1.0 IP)





KINE NEESON				
H/W: B/T: MLB SERVICE SIGNED THRU				
6-4 / 186	R/R	1 020	2024	

FEB., 1, 1998 (26)
HENDERSON, NEV.
RESIDES
HENDERSON, NEV.
SCHOOL
BASIC H.S.
UNIVERSITY OF OREGON

2023 REVIEW

- In 27 starts with the D-backs, went 7-8 with a 5.53 ERA (85 ER in 138.1 IP).
- · Made his first Opening Day roster.
- Tossed 5.1 scoreless innings with a career-low 1 hit allowed on May 17 @ Athletics
- On June 25 @ Giants, tossed a career-high-tying 7.0 innings (also: Major League debut on Sept. 5, 2022 @ Padres)...retired 15 consecutive batters after a first-inning walk to J.D. Davis and was 1 strikeout short of tying his career high of 7 set in his Major League debut.
- Optioned to Triple-A Reno on Aug. 13.
- In 4 starts with Triple-A Reno, went 0-1 with a 3.74 ERA (9 ER in 21.2 IP).
- Recalled on Sept. 7.
- Appeared in 2 games in relief and went 1-0 with a 0.00 ERA, 0.53 WHIP, .056 opponent average and 5 strikeouts.
- Faced 17 opponents for the first time: Marlins, Royals, Rockies, Nationals, Giants, Athletics, Phillies, Braves, Tigers, Brewers, Angels, Mets, Blue Jays, Cardinals, Twins, Cubs and White Sox.

POSTSEASON: Made 3 appearances out of the bullpen, going 0-0 with a 5.68 ERA (4 ER in 6.1 IP, 7 K).

- Made 3 starts with Arizona and went 1-1 with a 1.47 ERA (3 ER in 18.1 IP).
- Selected from Triple-A Reno and won his Major League debut on Sept. 5 @ Padres (0 ER in 7.0 IP).
- Did not pitch after Sept. 21 after he was placed on the 15-day injured list (right scapula inflammation).
- At the time of his selection, ranked among Pacific Coast League leaders in wins (1st), starts (1st), strikeouts (2nd, 128), innings (2nd), opponent average (7th, .264), WHIP (7th, 1.39) and ERA (7th).
- Rated by *Baseball America* as the D-backs' No. 6 prospect (No. 8 by MLB Pipeline) at the time of his promotion.
- Went 10-5 with a 5.43 ERA (82 ER in 136.0 IP) in 26 starts with the Aces...was 6-0 over his final 13 Triple-A outings.
- Graded as having the Best Fastball among D-backs farmhands by both MLB Pipeline and *Baseball America* entering the season.

WHAT A DEBUT

- Tied the D-backs record for most scoreless innings (7.0) in a Major League debut (also: Drey Jameson) and tied for the most strikeouts (7) on Sept. 5 @ Padres (also: Zack Godley on July 23, 2015 @ Brewers and Max Scherzer on April 29, 2008 vs. Astros).
- His 7.0 innings also tied for the second most in a debut (also: Drey Jameson), behind Geraldo Guzmán on July 6, 2000 @ Astros (8.0).
- Named D-backs' Minor League Pitcher of the Year after going 7-4 with a 3.17 ERA (41 ER in 116.1IP) with 163 strikeouts and a .206 opponent average over 22 starts between High-A Hillsboro and Double-A Amarillo...tied for fourth among all Minor Leaguers in strikeouts.



- Started the season with Hillsboro, going 4-1 with a 2.52 ERA (11 ER in 39.1 IP) with 59 strikeouts over 8 starts.
- Promoted to Amarillo on June 24 and went 3-3 with a 3.51 ERA (30 ER in 77.0 IP) with 104 strikeouts in 14 starts...finished among Texas League leaders in strikeouts (1st), innings (2nd), opponent average and ERA (4th).
- Began the year rated by *Baseball America* as the D-backs' No. 16 prospect (No. 20 by MLB Pipeline).

CAREER	RECOR	D [+ Mile	B INJURY REHAB]
YEAR	ORG	TEAM	LEVEL
2019	ΑZ	Hillsboro	SS-A
2020	Did	not play - no	MiLB season
2021	ΑZ	Hillsboro	A-Adv.
	ΑZ	Amarillo	AA
2022	ΑZ	Reno	AAA
	ΑZ	D-BACKS	MLB
2023	ΑZ	Reno	AAA
	ΑZ	D-BACKS	MLB

IN THE COMMUNITY



On June 28, 2023, Ryne Nelson along with teammate Kyle Nelson served lunch to 40 veterans at Catholic Charities of Arizona's MANA House.



Visited Banner Children's at Desert Hospital in Mesa on July 25, 2023 with teammate Brandon Pfaadt.



ORGANIZATION

FRESH SIGHT IN 2020

- Diagnosed with Keratoconus (ker-UH-toe-KOH-nus) in college, a condition where the clear tissue on the front of the eye bulges outward, leading to blurry vision and making it difficult to comfortably wear contacts.
- After the cancellation of the Minor League season in May, he had Corneal Cross-Linking surgery on both of his eyes, a procedure where doctors use eye drop medication and ultraviolet (UV) light from a special machine to make the tissues in the cornea stronger and keep it from bulging more.
- Returned for rehab in Arizona 3 weeks after the procedure.



D-backs 2021
Prospect Spotlight
Video on Ryne
Nelson

FIGHTING DUCK

- Attended the University of Oregon from 2017-19.
- Was a 2019 First-Team All-Pac-12 selection after going 3-4 with a 4.29 ERA (31 ER in 65.0 IP) in 23 games (4 starts) with a conference-high 104 strikeouts...finished fourth in the nation with a 14.40 K/9.0 IP.

"I always pitched a little bit in Little League but never was full-time as a pitcher until my junior year of college. I ended up starting on Saturdays and had a couple of guys go down with injuries and then tried to figure out ways to win games, and one of those ways was by moving to the bullpen."

HIGH SCHOOL

- Is a 2016 graduate of Basic High School in Henderson, Nev.
- Named First-Team All-State as a utility player (shortstop and pitcher) as a senior...hit .415 while going 7-2 with a 1.91 ERA and 57 strikeouts to help the team to a state championship win.

CAREER TRANSACTIONS

• Signed by D-backs as a second-round selection (56th overall) in First-Year • Injured List: right scapula inflammation (Sept. 21, 2022-end of season). Player Draft (June 18, 2019) [signed by: Dan Ramsay].

MLB FIRSTS: GAME — Sept. 5, 2022 @ SD (W; 0 ER in 7.0 IP) ◆ STRIKEOUT — Sept. 5, 2022 @ SD (M. Machado) ◆ WIN — Sept. 5, 2022 @ SD (W; 0 ER in 7.0 IP)









JOC PEDERSON X @yungjoc650 O @yungjoc650 H/W: MLB SERVICE SIGNED THRU 2024 (MUTUAL OPTION FOR 2025) 6-1 / 220 L/L 9.028

APRIL 21, 1992 (31) PALO ALTO, CALIF. RESIDES SCOTTSDALE, ARIZ. SCHOOL PALO ALTO H.S.

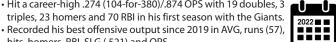
2023 REVIEW

- Batted .235 (84-for-358)/.348 OBP with 14 doubles, 3 triples, 15 homers and 51 RBI over 121 games in his second season with the Giants.
- Tied for the team lead with 11 game-winning RBI (also: Michael Conforto) and was second in walk rate (13.4%), behind Lamont Wade Jr. (14.6).
- Tied his career high with 4 runs on June 11 vs. Cubs.
- Also on June 11, became the first Giant to record 4+ hits, 4+ RBI and 4+ runs in a game since Alex Dickerson on Sept. 1, 2020 @ Rockies, and first to do so at home since Kevin Mitchell and Chris Speier on July 9, 1988 vs. Cardinals.
- Recorded his 20th career multi-homer game on June 11.
- Appeared in 79 games at DH, 32 in left field, 6 in right and 2 at first base.
- Had 2 stints on the injured list from April 12-23 (right wrist inflammation) and May 13-June 6 (right hand contusion).

MOST GAMES PLAYED AMONG NL OF/DH SINCE 2015 [MIN: 50% PT]		
CHARLIE BLACKMON	1,195	
CHRISTIAN YELICH	1,187	
BRYCE HARPER	1,151	
JOC PEDERSON	1,122	
ANDREW MCCUTCHEN	1,102	

MOST HOME RUNS AMONG NL OF/DH SINCE 2015 [MIN: 50% PT]		
BRYCE HARPER	251	
KYLE SCHWARBER	239	
MARCELL OZUNA	210	
CHARLIE BLACKMON	187	
JOC PEDERSON	186	

• Hit a career-high .274 (104-for-380)/.874 OPS with 19 doubles, 3 triples, 23 homers and 70 RBI in his first season with the Giants.



- hits, homers, RBI, SLG (.521) and OPS. · Led the Giants in homers, OPS and SLG...ranked among team leaders in most major offensive categories, including AVG (2nd), RBI (2nd), total bases
- His .874 OPS was just 2 points shy of matching his career-high set in 2019.
- His .521 SLG was nearly 100 points higher from the previous season (.422).
- Batted .278 (92-for-331) with 17 doubles, 3 triples, 21 homers and 59 RBI against right-handers.
- Batted .388 (33-for-85)/1.111 OPS with 4 doubles, 1 triple, 6 homers and 47 RBI with runners in scoring position...ranked second in the Majors in AVG only to Freddie Freeman (.391).
- Started 84 games in left field, 12 in right and 9 at DH.

BEST THINGS IN 3

(2nd, 198) and hits (3rd).

- Recorded his first career 3-homer game on May 24, 2022 vs. Mets, going 4-for-6...collected a careerbest 8 RBI and 13 total bases.
- Became the third player in Oracle Park history to hit 3 homers in a game (also: Kevin Elster/LAD on April 11, 2000 and Pablo Sandoval/ SF on Oct. 24, 2012).
- His 8 RBI tied a San Francisco Giants record (also: Willie Mays/1961, Orlando Cepeda/1961 and Brandon Crawford/2019).

WORLD SERIES VET

- · Won his first World Series with the 2020 Dodgers, hitting .400 (4-for-10)/1.200 OPS with 1 homer 3 RBI and 2 walks over 6 games.
- Won his second World Series in 2021 with the Braves.
- · Played in the 2017 and 2018 World Series with the Dodgers...in 2017, hit .333 (6-for-18) with 2 doubles, 3 homers and 5 RBI over 6 games.

CAREER	RECOR	D [+ Milb Inju	RY REHAB]
YEAR	ORG	TEAM	LEVEL
2010	LAD	AZL Dodgers	R
2011	LAD	Great Lakes	Α
	LAD	Ogden	R
2012	LAD	R. Cucamonga	A-Adv.
2013	LAD	Chattanooga	AA
2014	LAD	Albuquerque	AAA
	LAD	DODGERS	MLB
2015	LAD	DODGERS	MLB
2016	LAD	DODGERS	MLB
+	LAD	Oklahoma City	AAA
2017	LAD	DODGERS	MLB
+	LAD	R. Cucamonga	A-Adv.
+	LAD	Oklahoma City	AAA
2018	LAD	DODGERS	MLB
2019	LAD	DODGERS	MLB
2020	LAD	DODGERS	MLB
2021	CHC	CUBS	MLB
	ATL	BRAVES	MLB
2022	SF	GIANTS	MLB
2023	SF	GIANTS	MLB
+	SF	SAN JOSE	Α

MOST MULTI-HOMER GAMES IN The NL From 2015-2023		
KYLE SCHWARBER	24	
NOLAN ARENADO	23	
PAUL GOLDSCHMIDT	21	
JOC PEDERSON	20	
BRYCE HARPER	20	
MANNY MACHADO	20	

MOST HOME RUNS VS. The NL West from 2015-2023		
NOLAN ARENADO	119	
CHARLIE BLACKMON	85	
PAUL GOLDSCHMIDT	85	
WIL MYERS	78	
JOC PEDERSON	76	
MAX MUNCY	76	

TEAM ISRAEL

Played for Team Israel in the 2023 World Baseball Classic...started in center field in 3 games and hit .111 (1-for-9) with 1 double.



POSTSEASON PEDIGREE

Since 2015, ranks among National League Postseason leaders in games played (2nd, 79), home runs (T-4th, 12), RBI (T-4th, 29), total bases (5th, 94), singles (T-5th, 30), hits (6th, 50) and extra-base hits (T-6th, 20).

TWICE HALL-OF-FAMER

- In 2019, was inducted into the Northern California Jewish Sports Hall of Fame.
- The following year, was inducted into the Southern California Jewish Sports Hall of Fame.
- Hit .238 (102-for-429)/.310 OBP with 19 doubles, 3 triples, 18 homers and 61 RBI in 137 games between the Cubs and Braves.
- Began the season with the Cubs and batted .230 (59-for-256) with 11 doubles, 2 triples, 11 homers and 39 RBI in 73 games.
- Acquired by the Braves for first baseman Bryce Ball on July 15.
- In 64 games with Atlanta, hit .249 (43-for-173)/.325 OBP with 8 doubles, 1 triple, 7 homers and 22 RBI, to help lead them to the World Series title.
- Recorded a career high 11-game hitting streak from July 24-Aug. 5 (games with an AB)...hit .415 (17-for-41)/1.172 with 3 doubles, 1 triple, 2 homers and 9 RBI over the span.

POSTSEASON: Hit .205 (9-for-44) with 3 homers and 9 RBI over 15 games.

- In 149 games, hit .249 (112-for-450)/.876 with 16 doubles, 3 triples, 36 homers and 74 RBI in his sixth season with the Dodgers.
- All 36 homers came off righties, which ranked fourth in MLB.
- Set career highs in AVG, runs (83), hits, homers, RBI and OPS.
- Slugged 9 leadoff homers to pass his previous mark and Dodgers' record of 8 set in 2018.
- Became 1 of 5 Dodgers to ever hit 2 homers on Opening Day on March 28 vs. D-backs (also: Roy Campanella/1954, Raul Mondesi/1995/1999, Yasmani Grandal/2017 and Kiké Hernández/2019...marked his third career homer on Opening Day.
- Delivered his first career walk-off home run on April 15 vs. Reds with a 2-run homer in the bottom of the 9th.
- Became the second player in NL history (also: Larry Walker) to collect an extra-base hit in 6 consecutive at-bats from Sept. 1-4.

POSTSEASON: Hit .267 (4-for-15)/.953 OPS with 2 doubles, 1 homer and 1 RBI in 5 games during the NLDS.

- Hit .248 (98-for-395)/.843 with 27 doubles, 3 triples, 25 homers and 56 RBI over 148 games in his fifth season with the Dodgers.
- Set career marks in AVG, doubles, triples, SLG (.522), extra-base hits (55) and total bases (206).
- Collected a career-best 4 hits on 3 occasions (April 28 @ Giants; June 2 @ Rockies; July 24 @ Phillies).
- In 59 games leading off, hit .309 (17-for-55)/1.174 OPS with 2 doubles, 1 triple, 8 homers and 8 RBI.
- His 8 leadoff homers tied for second most in the Majors (also: Ronald Acuña Jr./ATL and Matt Carpenter/STL), behind only Francisco Lindor/CLE (9).
- His 8 leadoff homers broke the club record of 7 set by Davey Lopes in 1979.
 Among NL left fielders, ranked third with a .992 fielding percentage and tied for fifth with 6 defensive assists.

POSTSEASON: Played in his second consecutive World Series...batted .205 (8-for-39)/.953 OPS with 1 double, 2 homers and 2 RBI over 16 games.

• Named a 2022 National League All-Star strarter for the second time in his career (first



- time via fan vote) [previous: 2015].
- Became the fifth Giants outfielder selected by fan vote (also: Willie Mays/1970-71, Kevin Mitchell/1989-90, Barry Bonds/8x and Melky Cabrera/2012).
- Started in left field and went 0-for-2 in the 3-2 win by the American League.

IN THE DERBY

2019 ■ 1

- Participated in his first Home Run Derby in 2015 as a rookie @ Great American Ballpark in Cincinnati.
- Reached the final round, where he fell to the Reds' Todd Frazier.
- Was the seventh Dodger to participate in the Derby and just the second LA Dodger rookie (also: Mike Piazza/1993).
- Competed in his second Home Run Derby in 2019 @ Progressive Field in Cleveland.
- Hit 39 home runs in the semifinals, but fell short to Vladimir Guerrero Jr.'s 40.

JOC POP VS. EVERYONE

- Coming into his 11th season in MLB, has homered against 28 of the 30 teams in the Majors.
- Entering 2024, has yet to homer against the Tigers or Athletics, whom the D-backs play from May 17-19 and June 28-30, respectively.
- Has homered in 24 of the 30 ballparks in the Majors...has not homered @ Boston, Detroit, Kansas City, Minnesota, Oakland or Texas.

STELLAR ROOKIE SEASON

- In 2015, batted .210 (101-for-480)/.346 OBP with 19 doubles, 1 triple, 26 homers and 54 RBI over 151 games in his first full season in the Majors.
- Named an All-Star via player voting and earned the start in left field after replacing Matt Holliday due to injury...became the first Dodger rookie position player to start in an All-Star Game.
 Hit 20 homers before the All-Star break, which was the second most ever among NL rookies, behind Dave Kingman/SF (21, 1972) and Albert Pujols/STL (21, 2001).
- His 26 homers tied with Kris Bryant/CHC for most homers by a rookie in 2015...also tied for second most by a rookie in franchise history, behind Mike Piazza's 35 in 1993.
- Led MLB rookies in walks (92) and ranked among NL rookies in runs (3rd, 67) and hits (10th).
- Homered in 5 straight games from May 31-June 3, setting a Dodgers rookie record and tying the franchise record for consecutive games with a home run (also: 5 others).

POSTSEASON: In 5 games (2 starts) during the NLDS against the Mets, went 0-for-4 with 4 walks.



THE CHAMP IS HERE!

- In his playing time in Los Angeles, he and his oldest brother, Champ, who has Down syndrome, teamed up with New Era to design a hat with the family motto "Live like a Champ" on it.
- A portion of the proceeds from cap sales went toward Best Buddies International, a nonprofit organization dedicated to finding and creating opportunities for people with intellectual and developmental disabilities (IDD).
- The IDD community that Best Buddies serves includes, but is not limited to, people with Down syndrome, autism, Fragile X, Williams syndrome, cerebral palsy, traumatic brain injury and other undiagnosed disabilities.

"A lot of times people say, 'I am sorry your brother has Down syndrome," Pederson said in a 2016 article in The Players' Tribune. "And I'm like, 'Really? No, it's a blessing, and I wouldn't be the person I am without him.' There is nothing to be sorry about. I am extremely lucky.

"Champ supports us in everything we do, so we make sure we're always there whenever possible when he is doing something. We rally together because ever since we were little, Champ's been there cheering us on."

ROAMING THE GRIDIRON

 In addition to being a top baseball prospect at Palo Alto (Palo Alto, Calif.) High School, was also a top performer on the football team at wide receiver.



- Was teammates with current Raiders wide receiver, Davante Adams...Pederson led the team with 30 catches, 650 yards receiving and 9 touchdowns compared to Adams' 25 receptions, 484 yards and 7 touchdowns.
- Also competed on the gridiron against current Mariners outfielder and former teammate with the Giants, Mitch Haniger.

PALO ALTO HS NOTABLES

Aside from Pederson and Davante Adams, former NFL quarterback, college coach and current Los Angeles Chargers head coach, Jim Harbaugh, also played football at Palo Alto High School...other notables include: folk singer Joan Baez and actor/filmmaker James Franco.

PERSONAL

Married to Kelsey...has 4 children: daughter Poppy and sons Wilder, Rhodes and Fitz.

Named the starting left fielder in the 2013 All-Star Futures Game on July 14 @ Citi Field.



BIG LEAGUE FAMILY

- His father, Stu, was drafted in 1981 by the Dodgers and played in 8 games in 1985...Stu was also a lefthanded outfielder and attended Palo Alto High School.
 - Older brother, Tyger, was also drafted by the Dodgers in 2013 out of Palo Alto H.S. before playing at the University of Pacific.
- Younger sister, Jacey, played soccer at UCLA from 2016-2020.

CAREER TRANSACTIONS

- Signed by Dodgers as an 11th-round selection in First-Year Player Draft (Aug. 16, 2010) [signed by: Orsini Hill].
- Disabled List: strained right shoulder (June 25-July 8, 2014).
- · Disabled List: sprained right shoulder (June 29-July 18, 2016).
- Disabled List: strained right groin (April 24-May 4, 2017).
- · Disabled List: concussion (May 24-June 12, 2017).
- Paternity Leave List: (Sept. 8-11, 2020).
- Bereavement List: (Sept. 16-21, 2020).
- Signed by Dodgers as an 11th-round selection in First-Year Player Draft Injured List: left wrist tendinitis (April 21-May 3, 2021).
 - · Traded to Braves for INF Bryce Ball (July 15, 2021).
 - Injured List: concussion (July 29-Aug. 5, 2022).
 - Bereavement List: (Oct. 5-6, 2022).
 - Injured List: right wrist inflammation (April 12-22, 2023).
 - Injured List: right hand contusion (May 13-June 5, 2023).
 - · Signed by D-backs as a free agent (Jan. 30, 2024).





GERALDO PERDOMO

@geraldoperdomo93

H/W: B/T: MLB SERVICE SIGNED THRU
6-2 / 203 S / R 2.015 2024

DOB OCT. 22, 1999 (24) SANTO DOMINGO, D.R. RESIDES SANTO DOMINGO, D.R.

2023 REVIEW

- Hit .246 (100-for-407) with 20 doubles, 4 triples, 6 homers, 47 RBI and 64 walks over 144 games in his third season with Arizona.
- Set career highs in most major offensive categories, including hits, doubles, triples, homers, RBI, runs (71), walks and stolen bases (16).
- Led the Majors with 14 sacrifice hits, 2 more than in 2022 when he finished tied for first with 12.
- Finished with the best fielding pct. among shortstops (99.1) and his 1 throwing error tied with Francisco Lindor/NYM for the fewest...his 3 fielding errors tied for the fourth fewest [min. 100 games].
- Finished third among all shortstops in OBP (.353) and fifth in walks (64) [min. 100 games].
- With runners in scoring position, ranked second among shortstops in OPS (.948) behind Corey Seager/TEX (1.223) and fifth in avg. (.313) [min. 90 PA].
- · Made his second Opening Day Roster.
- Appeared in 116 games at shortstop, 28 at second base and 16 at third.

POSTSEASON: In 17 games at shortstop, hit .275 (14-for-51)/.362 OBP with 2 homers, 4 RBI and 7 walks.

 Named as an All-Star for the first time in 2023, replacing Cubs shortstop Dansby



shortstop Dansby
Swanson...came in as a defensive substitution in the bottom of the sixth inning at shortstop and went

- 0-for-1 with a walk. Before the All-Star break, ranked among NL shortstops in OBP (1st, .378), AVG (3rd, .271), walks (3rd, 37), SLG (6th, .409), RBI (7th, 33) and runs (8th, 38) [min. 65 games].
- Made just 2 errors over 579.0 innings and led all shortstops with a 99.2 fielding pct.

2023 POSTSEASON

- Recorded the second-longest postseason hitting streak in club history at 8 games after passing Lourdes Gurriel Jr. (7) and Stephen Drew (7).
- His 14 hits passed Drew (12 in 2007) for second-most hits by a D-backs shortstop in a single postseason... trails Tony Womack for first place (17 in 2001).
- Ranked among team leaders in runs (T-2nd, 10), AVG (3rd), OBP (3rd) and walks (3rd) [min 50 PA].
- Did not commit an error over 152.1 innings.

FOR MAMÁ WITH AMOR

His mother, Fatima, traveled to Phoenix in 2023 to see him play in the Majors for the first time... she came onto the field and stood next to him during the national anthem...witnessed the Postseason run all the way to the World Series and described the experience with her son as an indescribable dream.



- In his first full season in MLB, played 148 games and hit .195 (84-for-431) with 10 doubles, 2 triples, 5 homers and 40 RBI.
- Ranked among NL rookies in walks (2nd, 50), runs (3rd, 58), stolen bases (7th, 9), hits (8th) and RBI (8th).
- Made his first Opening Day roster.
- Made 131 starts at shortstop, 5 at third base and 2 at second.
- Entered the season ranked as the D-backs' No. 4 prospect by Baseball America and No. 8 by MLB Pipeline.
- Rated by Baseball America as being the organization's Best Defensive Infielder for the fourth consecutive year (2019-21) to start the season.

CAREER	RECOR	D [+ Milb Injl	JRY REHAB]
YEAR	ORG	TEAM	LEVEL
2017	ΑZ	DSL D-backs	R
2018	ΑZ	AZL D-backs	R
	ΑZ	Missoula	R-Adv.
	ΑZ	Hillsboro	SS-A
2019	ΑZ	Kane County	Α
	ΑZ	Visalia	A-Adv.
2020	ΑZ	Alternate Train	ing Site
	ΑZ	Instructional Le	eague
2021	ΑZ	D-BACKS	MLB
	ΑZ	Amarillo	AA
	ΑZ	Reno	AAA
2022	ΑZ	D-BACKS	MLB
2023	ΑZ	D-BACKS	MLB

BEST FIELDING PCT. AMONG MLB SHORTSTOPS IN 2023 [MIN. 115 GAMES]		
GERALDO PERDOMO / AZ	.991	
EZEQUIEL TOVAR / COL	.988	
CARLOS CORREA / MIN	.987	
MIGUEL ROJAS / LAD	.986	
XANDER BOGAERTS / SD	.985	
FRANCISCO LINDOR / NYM	.981	

2023 CHASE PCT. LEADER: THE MAJORS [MIN. 450 PA / SOURCE: 1	
JUAN SOTO / SD	15.4
MOOKIE BETTS / LAD	16.5
GERALDO PERDOMO / AZ	16.8
LARS NOOTBAAR / STL	17.0
JACK SUWINSKI / PIT	17.8
LAMONT WADE JR. / SF	18.0

IN MEMORY OF HIS IDOL

Began his youth career as a pitcher before switching to shortstop at the suggestion of his late cousin, Yewri Guillen, who Perdomo looked up to and learned the game from growing up...Guillen played shortstop but tragically lost his life at age 18 in 2011 in a motor accident in the Dominican Republic. Perdomo credits Guillen with instilling the love for the game in him as well as developing his maturation and work ethic.

"I loved being a pitcher," Perdomo said. "I'm now a shortstop because of him. I fell in love with the position and I am the person I am today because of him."

FIRST IN GRAND FASHION

- Became the second D-back in franchise history to hit a grand slam as their first career home run on June 7, 2022 @ Reds and first since Alfredo Marte on July 25, 2014 vs. Phillies (Buddy Kennedy became the third on June 19 vs. Twins) [source: Elias Sports Bureau].
- Was the second player in 2022 and fifth since 2020 whose first career home run was a grand slam [source: Elias Sports Bureau].
- Played in 11 games over 2 stints with the D-backs in his first Major League season, going 8-for-31 (.258).
- · Made his Major League debut on April 3 @ Padres as a defensive replacement at shortstop.



- Hit .333 (7-for-21) with 3 doubles, 1 triple and 1 RBI in 7 games after being recalled from Triple-A Reno on Sept. 26.
- Batted .341/.992 OPS in his final 33 Minor League games...combined to hit .238 (71-for-298) with 8 doubles, 5 triples, 6 home runs an 35 RBI in 85 overall games with Double-A Amarillo and Reno.
- Entered the season ranked as the D-backs' No. 3 prospect (No. 75 overall) by Baseball America and by MLB Pipeline.

BACK TO THE DRAWING BOARD

- Was placed on the D-backs' Development List on July 8, 2021, and spent a month at Salt River Fields to retool his swing.
- Returned to Double-A Amarillo on Aug. 5 and hit .341/.992 OPS in his final 33 Minor League games.

"That approach that I have now from the development list, that's the best thing that happened to me," Perdomo said. "I'm more mature. And I'm more ready, honestly."

RIP MAMBA

Grew up idolizing the Lakers' Kobe Bryant as an avid basketball player/fan.

"I used to love watching basketball and baseball when I was little. Kobe was my favorite NBA player. Whenever we played basketball on the streets of the D.R., I would pretend to be him. He gave me the swagger to believe I could go up against anybody even if they were better, older or bigger than me. I always thought I was the best out there."

BIG LEAGUE FAMILY TIES

Is cousins with former Brewers and Padres pitcher Luis Perdomo...Geraldo faced him for the first time on Sept. 1, 2022 vs. Brewers and singled.

"He is really like my brother more than my cousin," Perdomo said. "We are really close. I have faced him plenty of times in live batting practice and, I gotta tell you, it wasn't easy."

CAREER TRANSACTIONS

• Signed by D-backs as a non-drafted free agent (July 2, 2016) [signed by: Junior Noboa and Elvis Cruz].

MLB FIRSTS: GAME - April 3, 2021 @ SD (0-for-1) • HIT - April 6, 2021 @ COL (1B off Y. Almonte) • HOME RUN - June 7, 2022 @ CIN (grand slam off J. Solomon)



LIDOM BALL

Played for the first time in the Dominican Winter League with Aguilas during the 2022-23 season.

100+ CLUB

Was 1 of 2 rookie shortstops to play 100+ games in 2022 along with Jeremy Peña/HOU.



I AM IRON MAN

Looked up to Cal Ripken Jr. because he was the "Iron Man" who never missed a

game...his favorite shortstops were Brandon Crawford and Francisco Lindor for their defensive prowess.

 Spent the entire season at the D-backs' Alternate Training Site.



- Rated as the No. 2 prospect by Baseball America (72 overall) and No. 4 by MLB Pipeline (82).
- Tabbed as possessing the Best Strike Zone Discipline in Arizona's system by Baseball America.

As an 18-year-old, hit .322/.438 OBP/.460 SLG with 7 doubles, 5 triples, 4 homers, 24 RBI and 43



runs scored in 57 games between Rookie-Level AZL D-backs, Rookie-Adv. Missoula and Short-Season A Hillsboro.

FALL LEAGUER

- · Was the fourth-youngest Arizona Fall League participant (19) in 2019 and hit .317 with Salt River.
 - Played in the Rising Stars Game.

PLAYERS

COACHES & STAFF



JACE PETERSON © @jace_ryan_peterson H/W: B/T: MLB SERVICE SIGNED THRU 6-2 / 214 L / R 7.142 2024

DOB
MAY 9, 1990 (33)
LAKE CHARLES, LA.
RESIDES
LAKE CHARLES, LA.
SCHOOL
HAMILTON CHRISTIAN SCHOOL
MCNEESE STATE UNIVERSITY

2023 REVIEW

- Batted .183 (17-for-93) with 3 doubles, 2 triples, 9 RBI and 11 walks over 41 games with Arizona.
- Acquired from Oakland for RHP Chad Patrick at the trade deadline.
- In 92 games with the A's, hit .221 (62-for-281) with 7 doubles, 2 triples, 6 homers, 28 RBI and 36 walks.
- Appeared in the most games (134) and recorded the most RBI (37) since 2015 (152 and 52).
- Made 87 starts at third base and 16 at second during the season.
- Made his D-backs debut on Aug. 1 @ Giants and hit safely in 4 of his first 5 starts.
- Had 2 triples in a game for the first time in his Major League career on Aug. 25...became the tenth different D-back (12 times overall) to record 2 triples in a game (last: Eduardo Escobar; July 22, 2019).

POSTSEASON: Appeared in 3 games with the D-backs...made his debut in in Game 1 of the NLDS @ Dodgers on Oct. 7 as a defensive substitution at third base in the ninth inning...recorded his first World Series at-bat in Game 2 of the World Series @ Rangers on Oct. 28.

- Hit .236 (68-for-288) with 14 doubles, 2 triples, 8 home runs, 34 RBI, 33 walks and 12 stolen bases.
- Set career highs in home runs (8) and slugging pct. (.382).
- Was 12-for-13 (92.3%) in stolen base attempts and reached double figures in steals for the second consecutive season and fourth time in his career.
- Owned an 8-game hitting streak from June 23-July 3 (.385, 10-for-26).
- Placed on the 10-day injured list (sprained left elbow) from July 23-Aug. 26.
- Made 78 of his 81 starts in games in which the opponent started a right-handed pitcher...hit .230 (59-for-256) with 8 home runs, 29 RBI and a .696 OPS vs. righties.
- Batted .247 (64-for-259) with 11 doubles, 1 triple, 6 home runs, 31 RBI, 38 walks and 10 stolen bases in 94 games and over 3 stints with the Brewers.



- Was on the 10-day injured list (left thumb nerve injury) from April 22-May 23.
- Designated for assignment on May 24 and outrighted to Triple-A Nashville on May 26.
- Hit .236 (13-for-55) with 4 doubles, 5 home runs, 19 RBI and 9 walks in 17 games with Nashville.

HELPING HAND

Assisted in 2020 Hurricane Laura relief efforts in his hometown of Lake Charles, LA...helped to raise over \$50,000.

Signed as a free agent with the Yankees on Jan. 2...was claimed off waivers by the Orioles on April 24.



- Batted .239 (126-for-528) with 23 doubles, 5 triples, 6 home runs. 52 RBI, 56 walks and 12 stolen bases with the Brayes.
- Hit his first Major League home run on May 16 @ Marlins, a grand slam off Mat Latos.
- Became the fourth player in franchise history to hit a grand slam for his first career homer, joining Vic Correll (1974), Barry Bonnell (1977) and Marcus Giles (2001).

i	CAREER	RECORI) [+ Milb Injur	Y REHAB
Ì	YEAR		TEAM	LEVEL
	2011	SD	Eugene	SS-A
	2012	SD	Fort Wayne	Α
	2013	SD	Lake Elsinore	A-Adv.
	2014	SD	San Antonio	AA
			El Paso	AAA
		SD	PADRES	MLB
	2015	ATL	BRAVES	MLB
				AAA
		ATL	BRAVES	MLB
	2017		Gwinnett	AAA
			BRAVES	MLB
	2018	NYY	Scranton/W-B	AAA
		NYY	YANKEES	MLB
		BAL	Orioles	MLB
	2019	BAL	Norfolk	AAA
		BAL	ORIOLES	MLB
	2020	MIL	BREWERS	MLB
	2021 +	MIL	Nashville	AAA
		MIL	BREWERS	MLB
	2022 +	MIL	Wisconsin	High-A
		MIL	BREWERS	MLB
	2023	OAK	ATHLETICS	MLB
		ΑZ	D-BACKS	MLB



Has played every position except catcher in his career, which includes 43 at first base, 345 games at second base, 283 at third base, 8 at shortstop, 100 in left field, 1 in center field, 61 in right field, 6 at pitcher, 6 at designated hitter.

FALL BALLER

Played for Surprise in the 2014 Arizona Fall League, batting .262 (22-for-84) with 4 doubles, 1 triple, 9 RBI, 14 walks and 8 stolen bases in 22 games.

WELCOME TO THE SHOW

Made his Major League debut on April 25, 2014 vs. Padres, entering the game at third base in the sixth inning...collected his first career hit in his first at-bat (single off S. Strasburg).

PERSONAL

Married to Brianna...has 2 daughters, Marley and Maya.

THAT'S ONE ATHLETIC FAMILY

- Wife Brianna played soccer at University of Oregon from (2011-2014).
- Is the brother-in-law of Mallory Swanson, who plays for the United States Women's National Soccer team and is married to Dansby Swanson, short-

CAREER TRANSACTIONS

- Signed by Padres as a Competitive Balance A selection in First-Year Player
 Signed by Orioles as a free agent (Nov. 20, 2018). Draft (June 11, 2011) [signed by: Kevin Ellis].
- · Disabled List: concussion (May 11-May 23, 2012).
- · Disabled List: sprained left ankle (July 29-Aug. 6, 2013).
- · Disabled List: strained right ankle (Aug. 19-Sept. 29, 2013).
- · Traded to Braves with LHP Max Fried, INF Dustin Peterson and OF Mallex Smith for OF Justin Upton and RHP Aaron Northcraft (Dec. 19, 2014).
- · Signed by Yankees as a free agent (Jan 2, 2018).
- · Claimed off waivers by Orioles (April 24, 2018).

- - stop for the Cubs.

 - Signed by Orioles as a free agent (July 19, 2019).
 - · Signed by Brewers as a free agent (Dec. 17, 2019).
 - · Injured List: left thumb nerve injury (April 22-May 24, 2021).
 - Injured List: viral infection (July 27-Aug. 2, 2021). · Injured List: sprained left elbow (July 20-Aug. 26, 2022).
 - · Signed by Athletics as a free agent (Dec. 13, 2022).
 - · Traded to D-backs with cash for RHP Chad Patrick (July 31, 2023).

MLB FIRSTS: GAME - April 25, 2014 @ WSH (1-2) * HIT - April 25, 2014 @ WSH (1B off S. Strasburg) * HOME RUN - May 16, 2015 @ MIA (Grand Slam off M. Latos)





BRANDON PFAADT			
Full Name: Brandon Pfaadt (FOUGHT) ∑ @b_pfaadt			
H/W:	B/T:	MLB SERVICE	SIGNED THRU
6-4 / 226	R/R	0.097	2024

DOB
OCT. 15, 1998 (25)
LOUISVILLE, KY.
RESIDES
LOUISVILLE, KY.
SCHOOL
TRINITY H.S.
BELLARMINE UNIVERSITY

2023 REVIEW

- Went 3-9 with a 5.72 ERA (61 ER in 96.0 IP) in 18 starts with Arizona.
- Entered the season rated as the D-backs' No. 4 prospect by The Athletic (No. 38 overall) and MLB Pipeline (No. 59 overall) and No. 5 by Baseball America.
- Made his Major League debut on May 3 @ Rangers (7 ER in 4.2 IP)...was the second D-backs starting pitcher to make their MLB debut @ Rangers and first @ Globe Life Field (last: Nelson Figueroa on June 3, 2000).
- Struck out Josh Jung in the second inning for his first career strikeout.
- Was the first D-backs starter to make his debut in 2023.
- At the time of his selection, ranked among Pacific Coast League leaders in strikeouts (T-1st), WHIP (2nd), ERA (5th), win percentage (5th, .667), opponent average (T-5th, .245) and innings pitched (10th).
- Optioned to Triple-A Reno on May 27 and recalled on June 29.
- Optioned to Triple-A Reno on June 30...in his last start with the Aces on July 16, earned the win @ Las Vegas, tossing 5.2 shutout innings with 8 strikeouts and allowing 6 hits and 2 walks.
- Recalled on July 22.
- Earned his first Major League win on August 25 vs. Reds (2 ER in 5.1 IP, 5 K).
- Recorded 3 career-high-tying 8-strikeout games on Aug. 13 vs. Padres and back-to-back on Sept. 22 @ Yankees and Sept. 27 @ White Sox.
- Owned a 12.2 inning scoreless streak from 8/13/23 vs. SD (2nd inning) 8/25/23 vs. CIN (2nd inning).
- Opponents hit .180 (24-for-133) with 47 strikeouts off his sweeper.
- Appeared in 1 game in relief, the first of his career, on Sept. 10 vs. Cubs (4 ER in 6.0 IP).
- Went 6-2 with a 3.71 ERA (25 ER in 60.2 IP) in 12 starts with the Aces.

POSTSEASON: Appeared in 5 Postseason games, going 0-1 with a 3.27 ERA (8 ER in 22.0 IP) and 26 strikeouts.

 \bullet Made his Postseason debut in Game 1 of the NL Wild Card on Oct. 3 @ Brewers (3 ER in 2.2 IP).

2023 POSTSEASON HIGHLIGHTS

- Appeared in 5 Postseason games, going 0-1 with a 3.27 ERA (8 ER in 22.0 IP) and 26 strikeouts.
- Made his Postseason debut in Game 1 of the NL Wild Card on Oct. 3 @ Brewers (3 ER in 2.2 IP).
- Was the second-youngest (24-353) pitcher to start a Postseason game in franchise history, behind Daniel Hudson (24-207 on Oct. 2, 2011 @ Brewers) [source: Elias Sports Bureau].
- Became the third D-backs rookie to start a Postseason game (also: Josh Collmenter/2011 vs. MIL and Micah Owings/2007@ COL [source: Elias Sports Bureau].
- Tossed 4.1 scoreless innings in his second career Postseason start and first
 @ Chase Field on Oct. 11 vs. Dodgers in NLDS Game 3.
- Became the youngest (24-361) D-backs' pitcher to start a home Postseason game in franchise history (previous: Josh Collmenter (25-239) vs. Brewers on Oct. 4, 2011 in NLDS Game 3) [source: Elias Sports Bureau].
- Tossed 5.2 scoreless innings in his first career start vs. Phillies @ Chase Field on Oct. 19 in Game 3 of the NLCS (2 H, 0 BB, 9 K).
- Became the first pitcher in MLB history to allow 0 runs and 0 walks in consecutive Postseason starts (source: @ESPNStatsInfo).
- Became the second pitcher in franchise history to strike out 9+ batters without a walk in a Postseason game (also: Curt Schilling, 2001 World Series Game 7) and the fourth Rookie pitcher in MLB Postseason history to record 8+ strikeouts without a walk.





Visited Banner Children's in Mesa on July 25, 2023 with Ryne Nelson.



• Named the D-backs' Minor League Pitcher of the Year after going 11-7 with a 3.83 ERA



- (71 ER in 167.0 IP), 218 strikeouts, 1.16 WHIP and a .251 opponent average in 29 starts with Double-A Amarillo and Triple-A Reno...led all organization farmhands in wins, ERA and strikeouts.
- Was the first Minor League pitcher to reach the 200-strikeout milestone since 2011 and his 218 strikeouts were the most in the Minors since Brandon Claussen/NYY in 2001 (220).
- Struck out 10+ batters 5 times, including a career-high-tying 12 strikeouts on June 23 @ Corpus Christi.

BASEBALL OPERATIONS

- Combined to go 8-7 with a 3.21 ERA (47 ER in 131.2 IP), 160 strikeouts and 28 walks over 22 starts between Single-A Visalia, High-A Hillsboro and Double-A Amarillo.
- Ranked among all Minor Leaguers in innings (2nd) and strikeouts (7th) and finished Top 10 in the farm system in innings (1st), wins (T-2nd), strikeouts (2nd) and starts (3rd).
- Promoted to High-A Hillsboro on June 22 after just 7 starts (3.12 ERA; 14 ER in 40.1 IP) with Single-A Visalia...tossed his first career complete game shutout on July 14 vs. Vancouver.
- Promoted to Amarillo on Aug. 16 after 9 starts (2.48 ERA; 16 ER in 58.0 IP) with the Hops...went 1-1 with a 4.59 ERA (17 ER in 33.1IP) in 6 starts for the Sod Poodles.
- Ranked as the No. 4 High-A West League prospect by Baseball America following the season.

CAPE COD DAYS

Went 2-1 with a 2.81 ERA in 9 games (2 starts) with Wareham of the 2019 Cape Cod League.

HIGH SCHOOL DAYS

Attended Trinity High School in Louisville, Ky.

A BELLARMINE FAMILY

- Attended Bellarmine University for 3 years...older brother, Brady, was a senior catcher during his freshman season and younger brother, Brett, was a freshman infielder in his junior year.
- Was the second-highest draft pick in school history behind Todd Wellemeyer (4th round, 2000) and 9th all-time.
- His father, Brian, played soccer at Bellarmine, his grandfather, Bob, played baseball in the 1960s (later attended grad school at Arizona State) and aunts Martha and Krysteen played field hockey and softball respectively.
- His mother, Staci, played basketball, but at the University of Louisville.

CAREER TRANSACTIONS

• Signed by D-backs as a fifth-round selection in First-Year Player Draft (June 29, 2020) [signed by: Jeremy Kehrt].

MLB FIRSTS: GAME - May 3, 2023 @ TEX (ND; 7 ER in 4.2 IP) ◆ STRIKEOUT - May 3, 2023 @ TEX (J. Jung) ◆ WIN - Aug. 25, 2023 vs. CIN (2 ER in 5.1 IP)









EMMANUEL RIVERA

@emmanuelpulpokc

H/W:	B/T:	MLB SERVICE	SIGNED THRU
6-2 / 225	R/R	2.026	2024

JUNE 29, 1996 (27)
MAYAGUEZ, P.R.
RESIDES
MAYAGUEZ, P.R.
SCHOOL
EUGENIO MARIA DE HOSTOS H.S.
UNIVERSIDAD INTERAMERICANA

2023 REVIEW

- In his second season with Arizona, hit .261 (67-for-257) with 13 doubles, 4 homers, 29 RBI and 22 walks over 83 games.
- Made his season debut with the D-backs on April 25 vs. Royals.
- Hit .379 (11-for-29)/.921 OPS with 3 doubles and 5 RBI in 8 games at DH.
- In his first 22 starts, batted .382 (34-for-89)/.932 OPS with 9 doubles, 1 homer and 14 RBI.
- Ranked fifth in the Majors among third baseman with a .295 average with runners in scoring position [min. 85 games].
- Hit in 5+ consecutive games in 4 separate spans during the season.
- Hit .330 (37-for-112)/.994 OPS with 9 doubles, 3 triples, 5 home runs and 25 RBI in 28 games over 2 stints with Triple-A Reno.

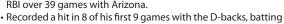
POSTSEASON: In 13 games (4 starts), hit .235 (4-for-17) with 1 double, 3 RBI and 1 walk.

TEAM P.R.

Selected to play for Team Puerto Rico in the 2023 World Baseball Classic and helped lead the team to the Quarterfinals...hit .278 (5-for-18) with 1 triple and 5 RBI in 5 games.



• Batted .227 (30-for-132) with 8 doubles, 6 home runs and 18 RBI over 39 games with Arizona.





- .355 (11-for-31)/1.268 OPS with 3 doubles, 4 homers and 6 RBI.

 Had his first-career multi-homer game on Aug. 13 @ Rockies...tied a singlegame career high with 3 hits (Aug. 11 vs. Pirates and Sept. 2 vs. Brewers).
- Acquired from the Royals for RHP Luke Weaver on Aug. 1.
- Ended the season with a 41-game errorless streak since July 12...committed just 4 errors in 85 games at third base, tied for fewest at that position in MLB (also: Jace Peterson/MIL) [min. 80 G].
- Hit. 237 (47-for-198) with 8 doubles, 3 triples, 6 homers and 22 RBI in 63 games over 2 stints with the Royals...began the season with Triple-A Omaha and appeared in 20 games.
- Placed on 60-day injured list (fractured left wrist) from Oct. 2-end of season.
- In his first Major League season with the Royals, hit .256 (23-for-90) with 4 doubles, 1 homer and 5 RBI in 29 games.
- Singled in each of his first 2 plate appearances in his Major League debut on June 28 @ Red Sox to become the fourth Royal to do so in his debut (also: Irving Falu on May 6, 2012, Don Slaught on July 6, 1982 and Fred Rico on Sept. 1, 1969 [GM 1]).
- Hit his first Major League home run on Aug. 20 @ Cubs off Zach Davies, becoming the first Royal to hit his first homer @ Wrigley Field.
- Spent most of the season with Triple-A Omaha, batting .286 (73-for-255) with 17 doubles, 2 triples, 19 homers and 57 RBI in 63 games.
- On the 10-day injured list from June 30-Aug. 3 (left hamate fracture).
- Hit .258 (128for-496) with 18 doubles, 2 triples, 7
 - 2019 121
 - homers and 57 RBI in 131 games with Double-A Northwest Arkansas.
- Led the Texas League in games played and ranked sixth in hits.
- Named the third baseman on the 2022 Baseball Digest/eBay MLB Rookie All-Star Team.
- Named 2017 Single-A Lexington Player of the Year after leading the South Atlantic League in AVG. (.310) and hits (144)...ranked fifth in OBP (.364) and SLG. (.468).

CAREER RECORD [+ MILB INJURY REHAB] YEAR ORG TEAM LEVEL 2015 KC **AZL** Royals R 2016 KC Burlington R 2017 Lexington Α 2018 KC Wilmington A-Adv. <u>+ K</u>C **AZL** Royals R **NW Arkansas** 2019 KC AA 2020 Did not play - no MiLB season 2021 KC Omaha AAA KC **ROYALS** MLB + KC **NW Arkansas** AA2022 KC Omaha AAA KC **ROYALS** MI B ΑZ **D-BACKS** MLB 2023 ΑZ Reno AAA ΑZ **D-BACKS MLB**



- Has played 8 seasons with his hometown club, Mayaguez, in the Puerto Rican Winter League since 2016
- Represented Puerto Rico for the fourth straight year in the 2024 Caribbean Series hosted in Miami.
- Also competed in the Caribbean Series in 2021 (Mazatlán, Mexico), 2022 (Santo Domingo, D.R.) and 2023 (Venezuela).

"I'm proud to be able to play for my hometown club, the team that I always wanted to play for as a kid. The first time I put on that uniform was a very special moment for my family and I."

LIKE "THE CAPTAIN"

Grew up a Derek Jeter fan due to him playing shortstop throughout his amateur career and the immense popularity of the Yankees in his native Puerto Rico.

TEAM HISTORY & RECORDS

FATHER TO SON

Began playing baseball at age 4 and credits his father for introducing him to the game and teaching him everything he knows...played shortstop throughout his amateur career until he signed with the Royals and was transitioned to third base.

"Every day I would sit and wait with my glove for my dad to get home from work. He made me into a ball player. I have loved baseball since I was a kid. Everything I learned is thanks to him. Now I spend more time at the ballpark than at home."

"EL PULPO"

Was given the nickname "El Pulpo" (The Octopus) as a youngster thanks to his defensive skills...his father, Miguel, who played locally as an amateur in Puerto Rico, was also nicknamed "El Pulpo."

THE CONFINES WERE FRIENDLY

Stepped foot in his first Major League stadium as a child while competing in a youth tournament held @ Wrigley Field...in 2021, he hit his first big league home run with Kansas City @ Wrigley Field.

CAREER TRANSACTIONS

- Signed by Royals as a 19th-round selection in First-Year Player Draft (June Injured List: fractured left wrist (June 30-Aug. 3, 2021). 13, 2015) [signed by: Johnny Ramos].
- · Disabled List: strained right oblique (May 26-July 6, 2018).
- - · Traded to D-backs for RHP Luke Weaver (Aug. 1, 2022).
 - · Injured List: fractured left wrist (Oct. 2, 2022-end of season).

FIRSTS: GAME - June 28, 2021 @ BOS (2-for-4) ◆ HIT - June 28, 2021 @ BOS (1B off G. Richards) ◆ HOME RUN - Aug. 20, 2021@ CHC (solo off Z. Davies)







EDUARDO RODRIGUEZ

H/W: B/T: MLB SERVICE SIGNED THRU

6-2/ 220 L/L 8.070 2027
(OPTION FOR 2028)

DOB APRIL 7, 1993 (30) VALENCIA, VEN. RESIDES MIAMI, FLA.

2023 REVIEW

- In his second season with Detroit, went 13-9 with a 3.30 ERA (56 ER in 152.2 IP), 143 strikeouts, .227 opponent average and 1.15 WHIP over 26 starts.
- Posted career bests in ERA, opponent average and WHIP while tossing 150.0+ innings for the third time in his career.
- Made his second consecutive Opening Day start for the Tigers and led the team in starts, quality starts (14), wins and strikeouts.
- Marked the fourth time in his last 5 seasons to win 13+ games and seventh in his last 8 to notch 20+ starts.
- His 13 wins were the most by a Tiger since Justin Verlander won 16 in 2016.
- Tossed 8.0 shutout innings with 4 hits allowed, no walks and 10 strikeouts in Game 2 of the doubleheader vs. Guardians on April 18...became just the third pitcher in franchise history to throw 8.0+ scoreless frames with no walks and 10+ strikeouts (also: Bill Donovan on June 27, 1908 vs. St. Louis Browns and Max Scherzer on June 17, 2012 vs. Rockies).
- Retired the first 20 batters @ Orioles on April 23 to become the first Tiger to accomplish the feat since Jordan Zimmermann (6.2 IP) @ Blue Jays in 2019.
- Recorded 6 consecutive starts with 5.0+ innings and 1 run or fewer allowed from April 12-May 10, the longest streak of his career...tied Michael Fulmer (May 21-June 17, 2016) and Al Benton (April 19-May 20,1945) for the second-longest streak in Tigers history...over that stretch, went 4-0 with a 0.43 ERA (2 ER in 41.2 IP) and 41 strikeouts...according to the Elias Sports Bureau, his 0.43 ERA tied Doug Fister for the second-lowest by a Tigers pitcher over a 6-start span since 1913, trailing only Al Benton (0.33 ERA in 1945).

THE LONE TIGER

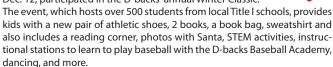
 According to the Elias Sports Bureau, in 2023 became the first Tiger in franchise history to record back-to-back starts of 7.0+ shutout innings with no walks and 6+ strikeouts (April 18 vs. Cleveland [GM2] and April 23 @ Orioles).



• Was the first pitcher in the Majors to accomplish the feat since Jacob de-Grom from June 29-July 5, 2019.

A KIND HEART

 Just 1 day after his introductory D-backs news conference on Dec. 12, participated in the D-backs' annual Winter Classic.





CAREE	RECOR	D [+ Milb injur	Y REHAB]
YEAR	ORG	TEAM	LEVEL
2010	BAL	DSL Orioles 1	R
2011	BAL	GCL Orioles	R
	BAL	Aberdeen	SS-A
2012	BAL	Delmarva	Α
2013	BAL	Frederick	A-Adv.
	BAL	Bowie	AA
2014	BAL	Bowie	AA
	BOS	Portland	AA
2015	BOS	Pawtucket	AAA
	BOS	RED SOX	MLB
2016	BOS	Pawtucket	AAA
	BOS	RED SOX	MLB
2017	BOS	RED SOX	MLB
-	+ BOS	Portland	AA
	+ BOS	Pawtucket	AAA
2018 -	+ BOS	Portland	AA
	BOS	RED SOX	MLB
2019	BOS	RED SOX	MLB
2020	Did r	not play - injured	
2021	BOS	RED SOX	MLB
2022 -	+ DET	Lakeland	Α
	+ DET	Toledo	AAA
	DET	TIGERS	MLB
2023 -	+ DET	Toledo	AAA
	DET	TIGERS	MLB



Selected to pitch for Team Venezuela in the 2023 World Baseball Classic... marked the first time rep-

resenting his country at any competition and helped lead the team to the quarterfinals.

In his lone start vs. Nicaragua, went decisionless, yielding 1 run over 2.0 innings with 3 strikeouts in the 4-1 win at loanDepot park.

"It was a phenomenal feeling. I felt proud and it was a beautiful moment for us, the feeling was inexplainable. I have played in the World Series, in rivalry games in [the Venezuelan Winter League], but I have never experienced such an impressive atmosphere as that. It was on another level."

BASEBALL OPERATIONS

A POSTSEASON ARM

 Appeared in the Postseason 3 times with Boston: 2017 Division Series (1 G); 2018 Division Series, League Championship Series and World Series (7 G-1 GS); 2021 ALDS and ALCS (3 GS).



- Was a member of the 2018 World Champion Red Sox and made the start in Game 4 @ Dodgers...posted a no-decision after allowing 4 runs over 5.2 innings with 6 strikeouts in the 9-6 win.
- In 4 starts, is 1-1 with a 5.40 ERA (11 ER in 18.1 IP), 0.98 WHIP, .203 opponent average and 20 strikeouts.

- In his first season with the Tigers, went 5-5 with 4.05 ERA (41 ER in 91.0 IP) in 17 starts.
- Made his first career Opening Day start on April 8 vs. White Sox (ND; 3 ER in 4.0 IP).
 - Became first Detroit starting pitcher to make his Tigers debut on Opening Day since Kenny Rogers in 2006.
 - Allowed 1 run over 6.2 innings with 8 strikeouts on May 7 @ Astros, marking the fifth time in his Major League career tossing 6.0+ innings while giving up 1 hit.
- In his next start, threw 6.2 scoreless innings vs. Orioles, marking the third time posting consecutive starts of 6.2+ innings and 1 earned run or fewer allowed.
- Posted 4 straight quality starts to finish the season (Sept. 17-Oct. 4), going 2-0 with a 2.88 ERA (8 ER in 25.0 IP).
- Made 31 starts in 32 games after missing the 2020 season, going 13-8 with a 4.74 ERA (83 ER in 157.2 IP) with 185 strikeouts in his final season with the Red Sox.
- Posted career bests in strikeouts per 9.0 innings (10.56) and strikeout-to-walk ratio (3.94).
- Led Boston in wins, ranked second in starts, innings and strikeouts.
- Ranked among AL pitchers in FIP (3rd, 3.32), strikeouts per 9.0 innings (4th) [min. 150.0 IP] and fWAR (10th, 3.8).
- Posted a 4-0 record with a 3.52 ERA (9 ER in 23.0 IP) and 26 strikeouts in April...was the first Red Sox pitcher to win his first 4 starts of a season since Rick Porcello (5 in 2018).
- Tossed 4.0 innings on May 23 @ Phillies, snapping his streak of 36 consecutive starts of 5.0+ innings, which at the time was the longest active streak in the Majors.

POSTSEASON: Made 3 starts, 2 in the ALDS and 1 in the ALCS, going 1-1 with a 4.97 ERA (7 ER in 12.2 IP), 0.95 WHIP, .208 opponent average and 14 strikeouts.

STELLAR 19 IN '19

- Went 19-6 with a 3.81 ERA (86 ER in 203.1 IP) and 213 strikeouts in 34 games and was named the Red Sox's Most Valuable Pitcher by the Boston chapter of the BBWAA for the second time in his career (also: 2015).
- Finished sixth in voting for the American League Cy Young Award.
- Posted career highs in starts, wins, innings pitched and strikeouts.
- Tied for the Major League lead in starts while his 19 wins were third most.
- Also ranked ninth among AL pitchers in ERA and strikeouts.
- Among left-handed starters in the Majors, was only 1 of 4 to toss 200.0+ innings and record 200+ strikeouts (also: Madison Bumgarner/SF, Patrick Corbin/WSH and Mike Minor/TEX).
- The Red Sox were 26-8 (.765) in his starts...only Gerrit Cole/HOU had 25+ team wins in his starts (Astros went 26-7 in his starts).
- Had the third-most games (13) among AL pitchers with 6.0+ innings and 1 run or fewer allowed, behind Cole and Justin Verlander/HOU with 15 each.
- Boasted a perfect 5-0 record with a 2.03 ERA (7 ER in 31.0 IP) and 29 strikeouts over his 5 starts in July.
- Went 5-1 with a 1.20 ERA (6 ER in 45.0 IP) over 7 starts from Aug. 17-Sept. 19 while yielding 1 run or fewer in 6 of those games.

GERRIT COLE 86 JOSÉ BERRÍOS 66 EDUARDO RODRIGUEZ 63 JUSTIN VERLANDER 63 SHANE BIEBER 60 MARCO GONZALEZ 60 BEST WIN PCT. IN THE AMERICAN LEAGUE FROM 2018-23

MOST WINS IN THE AMERICAN LEAGUE FROM 2018-23

| DEST WIN POL. IN THE AWERICAN | LEAGUE FROM 2018-23 | JUSTIN VERLANDER | .741 | GERRIT COLE | .723 | CHRIS BASSITT | .667 | CHRIS BASSITT | .660 | EDUARDO RODRIGUEZ | .656

BURST ON THE SCENE IN '15

- In his rookie season, became the first pitcher in MLB history to toss 6.0+ innings and allow no more than 1 run and 3 hits or fewer in each of his first 3 games in the Majors...no other pitcher matched the feat until Bryce Miller /SEA in 2023
- According to the Elias Sports Bureau, he was also the first pitcher to begin a career with 3 straight starts of 6.0+ innings, 7+ strikeouts and 1 earned run or fewer since the earned run became an official stat in 1912.
- Became the first pitcher in Red Sox history to pitch at least 7.2 innings and allow no runs, yield 3 hits or fewer and strikeout 7+ in a debut.

• Wears No. 57 in honor of fellow Venezuelan and left-handed
pitcher, Johan Santana. Began wearing the number as a youth
and at the Major League level in 2018refers to Santana as
his idol and Venezuela's premier pitcher during his era.



- He points to Santana's style of pitching as a left-hander that first drew him to watch and learn from the 2-time Cy Young winner.
- Was a dream come true when the 2 met in the Orioles' organization and developed a close friendship.

NEARLY A NO-NO

Carried a no-hitter into the eighth inning that was broken up by Marcus Semien's 2-out single on Sept. 4, 2016 @ Athletics.

"GUALO"

Given the nickname "Gualo" by his family after they found it funny that his little brother, Luis, could not pronounce Eduardo when he began to speak...the nickname stuck and he placed it on the back of his jersey in Boston during Players' Week.

PERSONAL

Married to Catherine...has 2 children: Annie and Ian.

DRGANIZATION

THE LEFTY LENDS A HELPING HAND

As originally reported by Peter Abraham of The Boston Globe in 2019:

When a team of Little League kids (8-10-year-old division) from Maracaibo, Venezuela, qualified for the Latin America championship tournament in Mexico, Rodriguez paid the airfare so the team could attend. The team had appealed for help from the government and other sources in Venezuela but struck out each time. They even slept on the streets of Caracas while on a fundraising trip but found no assistance in a country devastated by poverty. It appeared likely at one point that the team wouldn't get to Mexico. Rodriguez got word of their plight and arranged for the tickets. The team arrived in Mexico after the opening ceremony, but won the tournament by beating Guatemala, Panama, Puerto Rico, and Mexico twice before swamping Curacao, 13-5, in the championship game. They arrived back in Maracaibo to a celebration attended by 2,000 people at Edgar Ferrer Stadium and were given the name "The Heroes of San Miguel" for the part of the city they're from.

- Signed by Orioles as a non-drafted free agent (Jan. 28, 2010) [signed by: Bereavement List (May. 2-5, 2018). Calvin Maduro].
- · Disabled List: sprained left knee (April 18-May 21, 2014).
- Traded to Red Sox for LHP Andrew Miller (July 31, 2014).
- · Disabled List: right patella subluxation (April 2-May 30, 2016).
- · Paternity Leave List: (April 17-19, 2017).
- Disabled List: dislocated right knee (June 2-July 16, 2017). · Disabled List: right knee ligament reconstruction (March 26-April 7, 2018).
- Disabled List: sprained right ankle (July 15-Sept. 1, 2018).
- · Injured List: (July 14-Oct. 30, 2020).
- · Injured List: left elbow inflammation (March 29-April 7, 2021).
- · Injured List: sprained left ribcage (May 19-Aug. 18, 2022).
- · Injured List: left index finger tendon (May 29-July 4, 2023). · Signed by D-backs as a free agent (Dec. 8, 2023).

MLB FIRSTS: GAME — May 28, 2015 @ TEX (W; 0 ER in 7.2 IP) ◆ STRIKEOUT — May 28, 2015 @ TEX (P. Fielder) ◆ WIN — May 28, 2015 @ TEX (W; 0 ER in 7.2 IP)





BASEBALL OPERATIONS





ANDREW SAALFRANK					
Full Name: Andrew Saalfrank (SAUL-frank) 💥 @Ballfrank_23 🔘 @andrewsaalfrank_					
H/W:	B/T:	MLB SERVICE	SIGNED THRU		
		Full Name: 💥 ®Ballfra	Full Name: Andrew Saalfrank (S.		

0.028

2024

AUG. 18, 1997 (26)
FORT WAYNE, IND.

RESIDES
FORT WAYNE, IND.

SCHOOL

INDIANA UNIVERSITY BLOOMINGTON

2024 RANKINGS

Entered the season rated as the D-backs' No. 25 prospect by MLB Pipeline.

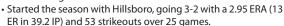
2023 REVIEW

- In 10 games with Arizona, went 0-0 with a 0.00 ERA (0 ER in 10.1 IP).
- Spent the majority of the season between Double-A Amarillo and Triple-A Reno, going a combined 8-2 with 2 saves, a 2.53 ERA (18 ER in 64.0 IP) and 93 strikeouts over 44 games.
- Started the season with Amarillo and was promoted to Triple-A after 21 games.
- Selected on Sept. 4 and made his Major League debut on Sept. 5 vs. Rockies, tossing 1.2 hitless innings in relief.
- Did not surrender a hit in 4 of his 5 home games (3-for-23).
- Allowed no extra-base hits in his 10 appearances (41 BF).
- Held opponents to a .160 avg. (4-for-25) off his sinker, with no extra-base hits and a 27.6 whiff pct.
- Limited lefties to a .077 avg. (1-for-13) and .143 OBP with just 1 walk. **POSTSEASON:** Made his Postseason debut and earned his first Postseason win in Game 2 of National League Wild Card @ Brewers on Oct. 4...in 11 Postseason appearances, went 0-0 with a 3.18 ERA (3 R-2 ER in 5.2 IP).

HEY ROOKIE!

His 11 appearances are the most by any D-back rookie in the Postseason and are the most by any rookie reliever in the Postseason since Trevor Rosenthal/STL (10 in 2013).

• Went 4-2 with a 3.52 ERA (21 ER in 53.2 IP) and 70 strikeouts between High-A Hillsboro and Double-A Amarillo.



Promoted to Amarillo on July 26 and went 1-0 with a 5.14 ERA (8 ER in 14.0 IP) with 17 strikeouts over 13 games.



CAREER	RECOR	D [+ Milb Inj	URY REHAB]
YEAR	ORG	TEAM	LEVEL
2019	ΑZ	ACL D-backs	R
2019	ΑZ	Hillsboro	SS-A
2020	Did r	not play - No Mi	iLB season
2022	ΑZ	Hillsboro	High-A
	ΑZ	Amarillo	AA
2023	ΑZ	Amarillo	AA
	ΑZ	Reno	AAA
	ΑZ	D-BACKS	MLB

Missed the entire 2021 season after undergoing Tommy John surgery on April 19.



Went a combined 0-2 with a 3.55 ERA (5 ER in 12.2 IP) and 22 strikeouts in 8 games (5 starts) in his first profession.



outs in 8 games (5 starts) in his first professional season between Rookie-ACL D-backs and Short-Season A Hillsboro.

GO HOOSIERS!

- Attended Indiana University Bloomington from 2017-2019.
- Over 3 seasons as a Hoosier, went 11-5 with a 3.81 ERA (63 ER in 149.0 IP) and 188 strikeouts in 47 games (24 starts).
- Named the 2019 Big Ten Pitcher of the Year, going 8-1 with a 2.84 ERA (23 ER in 73.0 IP) with 98 strikeouts in 15 games (12 starts).

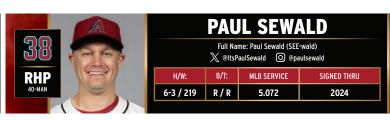
SNACK ROUTINE

Ate the same thing before every game of the 2023 season; a peanut butter and jelly and banana sandwich. In the middle of the game he would have a Rice Krispie Treat and Red Bull.

"It's not a superstition. I just know what works for me. I felt good out there so why stop it."

CAREER TRANSACTIONS

• Signed by D-backs as a sixth round selection in First-Year Player Draft (June • Injured List: torn ulnar collateral ligament (May 4, 2021-end of season). 19, 2019) [signed by: Jeremy Kehrt].



MAY 26, 1990 (33) LAS VEGAS, NEV RESIDES LAS VEGAS, NEV. SCHOOL BISHOP GORMAN HS UNIVERSITY OF SAN DIEGO

2023 REVIEW

- · Acquired by Arizona from Seattle at the trade deadline for INF Josh Rojas, INF Ryan Bliss and OF Dominic Canzone.
- In 20 games with the D-backs, went 0-1 with 13 saves, a 3.57 ERA (7 ER in 17.2 IP) and 20 strikeouts.
- In 45 games with the Mariners, went 3-1 with 21 saves, a 2.93 ERA (14 ER in 43.0 IP). 1.02 WHIP and 60 strikeouts.
- Set career highs in saves (34) and matched his career-high in games (65).
 - Ranked among AL save leaders in April (3rd, 7) and July (T-3rd, 7)...ranked among NL save leaders in August (T-5th, 7) and September (T-3rd, 6).
- Made his D-backs debut on Aug. 5 @ Twins and struck out the side.
- Recorded a save in 13 of his last 14 opportunities from Aug. 6-Sept. 27.
- Did not allow an earned run in 8 of 9 road games with Arizona, including his last 7.
- Limited hitters to a .220 average (22-for-100) with runners on base.
- Opponents hit .191 (18-for-94) off his sweeper, with 33 strikeouts and a 30.9 whiff pct.
- Held hitters to a .220 average (28-for-127) off his 4-seam, with 47 strikeouts and a 28.4 whiff pct.

POSTSEASON: Earned back-to-back saves in the NL WC series @ Brewers... notched first career Postseason save in Game 1 of NL WC @ Brewers.

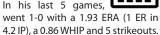
• Had 4 consecutive Postseason saves from Oct. 3-11.

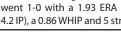
2023 POSTSEASON HIGHLIGHTS

- · His 6 saves were the most by a D-backs' pitcher in a single Postseason infranchise history, ahead of Byung-Hyun Kim (3 in 2001).
- Sewald's 6 saves mark the 17th time in MLB Postseason history where a pitcher has collected 6+ saves in a single Postseason (11th time to collect at least 6)...the most collected in a single Postseason is 7 (6 times - Greg Holland/KC in 2014, Koji Uehara/BOS in 2013, Brad Lidge/PHI in 2008, Robb Nen/SF in 2002, Troy Percival/ANA in 2002 and John Wetteland/NYY in 1996.
- Went 5-4 with 20 saves, a 2.67 ERA (19 ER in 64.0 IP), 0.77 WHIP, 72 strikeouts and a .146 opponent average.
- · Held opponents scoreless in 50 of 65 appearances.
- Recorded 5 outings with 3+ strikeouts.
- Appeared in a season-high 3-consecutive games from May 21-23, tossing 2.1 scoreless innings with 2 strikeouts.
- Recorded a save in 5 consecutive outings from June 23-July 3.

داء

- · Earned his first career Major League win on Sept. 24 vs. Marlins.
- 2019 · In his last 5 games,





SAVE IT

Earned his first Major League save on Aug. 22, 2018 vs. Giants.

BASEBALL FAMILY

· Father, Mark, is a former college baseball pitcher who was drafted out of high school by the Red Sox

2022 🔳 🔳

He bypassed signing a contract to pitch at Loyola Marymount before joining the workforce.

CAREER	RECOR) [+ Milb IN	JURY REHAB]
YEAR	ORG	TEAM	LEVEL
2012	NYM	Brooklyn	SS-A
2013	NYM	Savannah	Α
2014	NYM	St. Lucie	A-Adv.
	NYM	Binghamton	AA
2015	NYM	Binghamton	AA
2016	NYM	Las Vegas	AAA
2017	NYM	Las Vegas	AAA
	NYM	METS	MLB
2018	NYM	Las Vegas	AAA
	NYM	METS	MLB
2019	NYM	Syracuse	AAA
	NYM	METS	MLB
2020	NYM	METS	MLB
2021	SEA	Tacoma	AAA
	SEA	MARINERS	MLB
2022	SEA	MARINERS	MLB
2023	SEA	MARINERS	MLB
	ΑZ	D-BACKS	MLB

SAVE-sational

- · Recorded 2 saves in one day on July 13, 2022 when the Mariners played a split doubleheader vs. Nationals.
- Became only the second player in Mariners franchise history to record saves in both games of a doubleheader, joining Mike Schooler, who saved both games at Baltimore on May 6, 1989.
- The saves marked his 11th and 12th of the season, setting a then-new career high.

SEWALD IN SEATTLE

Made his 100th career appearance with the Mariners on July 25, 2022 vs. Rangers (0 ER in 1.0 IP).

FORKS UP

- Met his wife, Molly, while he was pitching in the Arizona Fall League and she was attending Arizona State University.
- · Sewald's younger brother, Johnny, was selected by the Astros in the 14th round of the 2015 MLB draft out of Arizona State University.

COLLEGE ACCOLADES

- Attended the University of San Diego for 4 years (2009-2012).
- Was teammates with fellow Las Vegas native and Rockies outfielder Kris Bryant.

ORGANIZATION

TEAM HISTORY & RECORDS

JUMP AROUND

His warm-up song is "Jump Around" by American hip hop group, House of Pain.

"First of all, it's simply a great hype up song, that made me think of it first. But it really caught my attention seeing a video of the student section at Wisconsin football games and thinking 'that would be the coolest feeling ever if fans did that for me one day' and then to see it happen in the NLCS was truly one of the coolest moments I've ever had."

TEE TIME

Is and avid golfer and tries to play as much as he can. Notes his favorite course he's ever played on as Pine Valley Golf Club in New Jersey.

"I took up golf when I got to professional baseball. For the first time in my life, I didn't have to go to school, and I didn't have baseball practice in the offseason. I had so much time on my hands, so I took up golf, got the bug and now I love it. I play on maybe every other road trip. I try to play every road trip but sometimes I don't get out there."

#VEGASBORN

Is an avid fan of the Las Vegas Golden Knights and was a season ticket holder for the first five years of the franchises expansion in 2017.

PERSONAL


Married to Molly... Has 2 daughters: Chloe and Hayden.

CAREER TRANSACTIONS

- Signed by Mets as a 10th-round selection) in the First-Year Player Draft Paternity Leave List (Aug. 12-Aug. 15, 2021). (June 15, 2012) [signed by: Fred Mazuca].
- Disabled List: right knee bruise (April 10-May 15, 2013).
- Signed by Mariners as a free agent (Jan. 8, 2021).

- · Injured List (April 20-April 27, 2022).
- Traded to D-backs for INF Josh Rojas, OF Dominic Canzone and INF Ryan Bliss (July 31, 2023).

MLB FIRSTS: GAME — April 8, 2017 vs. MIA (ND; 2 ER in 0.1 IP) ◆ STRIKEOUT — May 2, 2017 @ ATL (B. Phillips) ◆ WIN — Sept. 24, 2019 vs. MIA (0 ER in 1.0 IP)



IEAM HISTORY & RECORDS



DOB
FEB. 6, 1996 (28)
JUPITER, FLA.
RESIDES
JUPITER, FLA.
SCHOOL
PALM BEACH GARDENS H.S.
UNIVERSITY OF VIRGINIA

2023 REVIEW

- In his fourth season with Arizona, hit .188 (36-for-191) with 5 doubles, 7 homers and 30 RBI in 69 games.
- Made 24 starts at DH, 20 in right field and 7 at first base.
- Hit his first grand slam in the Majors on April 17 @ Cardinals...also marked his second 4-RBI game (also: Aug. 12, 2021 vs. Padres).
- Collected his first career walk-off with a ninth-inning walk on May 6 vs. Nationals.
- Optioned to Reno on June 29...recalled on Sept. 1...optioned on Sept. 11.
- Batted .318 (76-for-239) with 14 doubles, 2 triples, 9 homers and 49 RBI in 62 games with the Aces.
- Named Pacific Coast League Player of the Week on Sept. 18 after hitting .529 (9-for-17)/1.520 OPS with 1 double, 2 homers and 8 RBI in 4 games.
- · Activated for the Postseason on Oct. 2.

POSTSEASON: Hit .300 (3-for-10) with 1 walk in 11 Postseason games... made his first Postseason start at DH in Game 5 of the NLCS vs. Phillies... recorded his first Postseason hit as a pinch-hitter in Game 3 of the NLCS vs. Phillies.

- Limited to 75 games in his second full season with Arizona, batting .220 (54-for-245) with 9 doubles, 9 home runs, 33 RBI and 28 walks.
- Made 40 starts in right field, 18 at DH and 8 at first base.
- Homered in back-to-back games on 2 occasions in May (May 3-4 @ Marlins and May 23-24 vs. Royals).
- Hit his first career pinch-hit homer on May 21 @ Cubs.
- Had a career-high 4 hits on June 26 vs. Tigers.
- Optioned to Triple-A Reno on July 1...played 2 games with the Aces before going on the injured list from July 4-Sept. 19 (sprained right wrist).
- Reinstated from the injured list on Sept. 20 and recalled from Reno on Sept.
 23...hit .313 (10-for-32) with 3 doubles and 2 RBI in his final 10 games with the D-backs.
- Named the D-backs' Rookie of the Year by the Arizona chapter of the BBWAA after batting .267 (133-for-498) with 27 doubles, 4 triples, 11 home runs and 49 RBI in his first full season with Arizona.



- Ranked among NL rookies in triples (T-1st), hits (3rd), doubles (3rd), walks (3rd, 42), total bases (3rd, 201), extra-base hits (T-3rd, 42) and RBI (5th).
- His 83 first-half hits were second most by an Arizona rookie to Travis Lee (96 in 1998)
- Hit 12th first-pitch, leadoff homer in club history on April 25 @ Braves [GM 1].
- 14-game hitting streak (.420; 21-for-50) from May 20-June 3 was the third longest by a D-backs rookie all-time.
- Ranked fourth in the Majors with 34 hits in May.
- Entered the season ranked as the D-backs' No. 9 prospect by *Baseball America*...also tabbed as having the Best Strike-Zone Discipline.

UVA HALL OF FAMER

- Was inducted into the Virginia Baseball Hall of Fame on January 21, 2023.
- Was 1-of-5 Class of 2023 inductees to be recognized during the program's signature preseason event, "Step Up to the Plate" held at John Paul Jones Arena.

2022 WINTER LEAGUE

Played in the Dominican Winter League with Licey during the 2022-23 season, batting . 292 (14 for 48) in 15 games.

CAREER	RECOR	D [+ Milb IN	JURY REHAB]
YEAR	ORG	TEAM	LEVEL
2017	ΑZ	Hillsboro	SS-A
2018	ΑZ	Visalia	A-Adv.
2019	ΑZ	Jackson	AA
2020	ΑZ	Alternate Trai	ning Site
	ΑZ	D-BACKS	MLB
2021	ΑZ	D-BACKS	MLB
2022	ΑZ	D-BACKS	MLB
	ΑZ	Reno	AAA
2023	ΑZ	D-BACKS	MLB
	ΑZ	Reno	AAA

COMMUNITY IMPACT





On Nov. 20, 2023, Pavin Smith joined the D-backs when they donated 1,000 turkeys to St. Mary's Food Bank to help them feed more families for Thanksgiving.

HOLIDAY CHEER

Participated in the 25th annual D-backs Winter Classic Holiday Party @ Chase Field on Dec. 5, 2022...helped distribute shoes and threw whiffle ball batting practice to the local children in attendance.

90



- In 2021, made 42 starts at first base, 42 in right field, 29 in center and 9 in left...had never played center field in his professional career prior to the season.
- Played multiple defensive positions in a game 34 times, including 3 positions on 4 occasions.
- Was 1 of 4 players to make 25 starts in at least 3 different positions, including 1 infield and 1 outfield spot, joining teammate Josh Rojas, Kris Bryant/CHC-SF and Luis Arraez/ MIN [source: Elias Sports Bureau].

WHAT'S IN A NAME?

- · Is named after Corey Pavin, the 1991 PGA Tour Player of the Year and 1995 U.S. Open winner.
- · Dad, Tim, was a golf agent, representing Pavin and Gary Player among others.

Hit .270 (10-for-37) with 1 home run and 4 RBI 2020 in 12 games in his first season with Arizona... selected from the Alternate Training Site on Sept. 10.



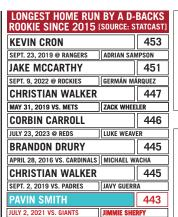
- · Batted .291 with 29 doubles, 6 triples, 12 homers and 67 RBI in 123 games for Double-A Jackson.
- · Named a Southern League postseason All-Star and MiLB.com's SL Player of the Month for July.

2019

• Earned SL Player-of-the-Week honors twice: July 8-14 and Aug. 19-25.

WHAT A DAD After serving as President of Garv

Player Enterprises from 2000-07, his dad, Tim, switched to medical sales so that he could have more time to





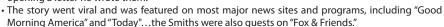
FALL LEAGUE

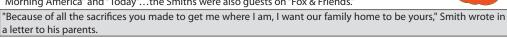
Played for Salt River of the Arizona Fall League in 2018, batting .250 with 8 RBI and 10 runs scored in 17 games.

RED-HEADED SANTA

• For Christmas 2018, used part of his draft signing bonus to pay off the mortgage and home-equity loan on his parents' house in Jupiter, Fla....he posted a video on his Twitter account of his parents opening a letter he wrote them.

watch Pavin play baseball.





WAH-HOO-WAH

- Played 3 seasons at the University of Virginia (2015-17), batting .325 with 41 doubles, 6 triples, 28 home runs, 178 RBI and 100 walks in 187 games...was teammates with Jake McCarthy from 2016-17
- Helped lead the Cavaliers to a College World Series title in 2015, hitting .302 with 7 RBI in the NCAA Tournament... hit a game-tying, 2-run home run off Walker Buehler and then a go-ahead, and eventual game-winning, single in the series-clinching Game 3 win over Vanderbilt.
- In 2015, led UVA in hits (83), becoming the first freshman in school history to do so since 1984.
- Earned First-Team All-ACC honors as a junior in 2017 and was a semi-finalist for the Golden Spikes Award after a season in which he had more home runs (13) than strikeouts (12).
- After being drafted in 2017, he made a "significant commitment back to the baseball program" at Virginia.

"I didn't ask him for that," Brian O'Connor, University of Virginia's head baseball coach, told the Arizona Republic. "And I'm sure his parents didn't ask him to pay off their mortgage, either. But he's a very giving, gracious, thoughtful person."

DRAFT DAY DIARY

- Was selected seventh overall by the D-backs in 2017...the only other No. 7 pick by the D-backs was Archie Bradley in 2011.
- · His best friend and college roommate, Adam Haseley, was selected by the Phillies 1 spot behind him (No. 8)...the outfielder made his Major League debut in 2019.
- Other notable first-round picks to come out of UVA include Ryan Zimmerman (2005) and Sean Doolittle (2007).

HIGH SCHOOL DAYS

- Is a 2014 graduate of Palm Beach Gardens High School in Jupiter, Fla. where he garnered First-Team All-Conference honors 3 times and was First-Team All-State as a senior.
- As a senior, hit .395 with 7 home runs, 30 RBI and just 7 strikeouts...also was 5-0 with a 0.66 ERA.

CHOWDAHEAD

Spent the summer of 2016 playing with the Harwich Mariners of the Cape Cod Baseball League, batting .318 with 7 doubles, 4 homers, 18 RBI and 16 runs scored in 38 games.

ALMOST A ROCKIE

Was drafted in the 32nd round by the Rockies in 2014 but opted to attend the University of Virginia instead.

PERSONAL

Married to Amanda...has a daughter, Cheney.

CAREER TRANSACTIONS

• Signed by D-backs as a first-round selection (seventh overall) in First-Year- • Injured List: sprained right wrist (July 4-Sept. 19, 2022). Player Draft (June 21, 2017) [signed by: Rick Matsko].

MLB FIRSTS: GAME - Sept. 12, 2020 vs. SEA (1-for-4) ♦ HIT - Sept. 12, 2020 vs. SEA (18 off Y. Hirano) ♦ HOME RUN - Sept. 25, 2020 vs. COL (solo off A. Ramos)







MEDIA

BASEBALL OPERATIONS



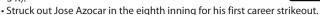
ER STRZELECKI Full Name: Peter Strzelecki (STREZ-lecky) X @_PistolPete11 B/T: MLB SERVICE SIGNED THRU 6-2 / 216 R/R 1.003 2024

RESIDES
PALM BEACH, FLA. SCHOOL SANTALUCES COMMUNITY HS UNIVERSITY OF SOUTH FLORIDA

OCT. 24, 1994 (29)

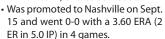
2023 REVIEW

- Appeared in 10 games with Arizona, going 0-0 with a 0.00 ERA (0 ER in 10.1 IP), a 1.06 WHIP and .189 opponent average.
- Acquired from the Brewers for LHP Andrew Chafin at the trade deadline on Aug. 1.
- Recalled from Triple-A Reno on Aug.19...optioned on Aug. 20...recalled on Oct. 2.
- Appeared in 30 games with the Brewers, going 2-1 with a 2.83 ERA (11 ER in 35.0 IP), 1 save and 40 strikeouts.
- Won his Major League debut on June 2 vs. Padres (1 ER in 2.0 IP



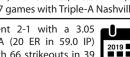
- Went 4-0 with a 2.84 ERA (10 ER in 31.2 IP) with 3 saves, a 0.88 WHIP, .168 opponent average and 50 strikeouts in 27 games with Triple-A Nashville.
- Split the season betwwen Double-A Biloxi and Triple-A Nashville.

• In 36 games with Biloxi, went 0-2 with a 3.45 ERA (18 ER in 47.0 IP) and 65 strikeouts.



Went 2-1 with a 3.05 ERA (20 ER in 59.0 IP) with 66 strikeouts in 39 games between Single-

A Wisconsin and Single-A Advanced Carolina.





· Combined to go 2-2 with a 5.52 ERA (18 ER in 29.1 IP) and 41 strikeouts in 23 games



in his first professional season between Rookie-AZL Brewers and Short-season A Helena.

BIG LEAGUE BRO

His younger brother, Joe, pitched in the Marlins organization in 2018.

FLORIDA BALL

- · Attended University of South Florida from 2017-18.
- Over 2 seasons at USF, went 12-8 with a 3.33 ERA (59 ER in 159.2 IP) and 164 strikeouts over 29 starts.
- Played 1 season at Palm Beach State College.

ComPETE

Collaborated with 2 childhood friends, Ben Fagan and Dalton Scragg, to produce a line of apparel featuring his mantra, "ComPETE," with the goal of raising funds for St. Jude Children's Research Hospital.

CAREER TRANSACTIONS

 Signed by Brewers as a non-drafted free agent (June 13, 2018) [signed by: Traded to D-backs for LHP Andrew Chafin (Aug. 1, 2023). Mike Burns]. · Injured List: strained left oblique (Sept. 19-29, 2023).



EUGENIO SUÁREZ Pronunciation: AY-you-hay-nee-oh @eugenio_suarez7 H/W: B/T: MLB SERVICE SIGNED THRU

9.061

2024

JULY 18, 1991 (32) PUERTO ORDAZ, VEN. RESIDES
PINECREST, FLA.

2023 REVIEW

• Played in a career-high 162 games, hitting .232 (139-for-598) with 29 doubles (career best), 22 homers and 96 RBI in his second season with Seattle.

5-11 / 213

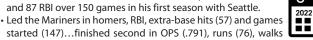
R/R

- Was 1 of just 4 players in the Majors to play in 162 games in 2023 (also: Matt Olson/ATL, Marcus Semien/TEX and Juan Soto/SD)...became the first infielder in Mariners history to play in every game (fifth overall player).
- Led the American League with 11 sacrifice flies, 1 behind Major League leaders Cody Bellinger/CHC (12) and Will Smith/LAD (12).
- Finished tied for third in MLB with 11 Outs Above Average (OAA) with Manny Machado/SD and Ryan McMahon/COL, behind Ke'Bryan Hayes/PIT (17) and Maikel Garcia/KC (13) [Source: Baseball Savant].
- Tied for the fewest infield throwing errors among MLB third basemen with 1 (also: Maikel Garcia/KC) [min. 100 games].
- Was the only MLB third baseman to record 200+ infield assists with 1 throwing error or fewer...his 268 infield assists were fourth-most in MLB, behind Austin Riley/ATL (287), Alex Bregman (281) and Ryan McMahon/COL (274).
- Reached base safely in a career-best 21 straight games from April 2-26, hitting .284 (23-for-81) with 3 doubles, 2 homers, 15 RBI, 8 walks and 3 HBP during the span.
- Homered in 3 consecutive games from July 17-19 to mark the sixth time accomplishing the feat in his career.
- Collected a RBI in a career-high 10 straight games (13 RBI) from July 28-Aug. 4 and batted .310 (13-for-42) with 2 doubles and 2 homers in the span.

	,		
BEST FIELDING PCT. AMONG MLB THIRD BASEMEN FROM 2021-23 [MIN: 300 GM]			
MATT CHAPMAN	.982		
KE'BRYAN HAYES	.980		
EUGENIO SUÁREZ	.973		
NOLAN ARENADO	.972		
ALEX BREGMAN	.971		

MOST GAMES PLAYED IN MLB From 2016-23		
PAUL GOLDSCHMIDT	1,153	
FREDDIE FREEMAN	1,134	
MANNY MACHADO	1,132	
EUGENIO SUÁREZ	1,131	
NOLAN ARENADO	1,127	

• Hit .236 (128-for-543) with 24 doubles, 2 triples, 31 home runs and 87 RBI over 150 games in his first season with Seattle.





- (73) and total bases (249) [min.100 games]. · Ranked among third basemen in the Majors in homers (3rd), walks (3rd), SLG. (6th, .459), RBI (7th), OPS (7th), runs (7th) and XBH (7th).
- Slugged 30+ home runs for the second consecutive season...excluding the 2020 season, has recorded 25+ homers for the fifth consecutive season.
- · Hit his first career walk-off homer in the bottom of the 11th inning vs. the Blue Jays on July 8.

'22 PLAYOFF STANDOUT

- Batted .350 (7-for-20) with 2 doubles, 1 homer and 3 RBI in 5 games. · Delivered multi-hit efforts in his
- first 3 games of the Postseason.
- Hit safely in 4 of his 5 games and reached base in all 5, including 2 doubles and 1 homer.
- Recorded 200th career home run on May 16, 2022 @ Blue

Jays...enters the 2024 season 4 homers shy of 250.

Collected his 1,000th career hit on Sept. 7, 2022 vs. White Sox with his first of 2 homers that game.

CARE	R RECOR	D [+ Milb inju	RY REHAB]
YEAR	ORG	TEAM	LEVEL
2009	DET	VSL Tigers	R
2010	DET	VSL Tigers	R
2011	DET	GCL Tigers	R
	DET	Connecticut	SS-A
2012	DET	West Michigan	A
2013	DET	Lakeland	A-Adv.
	DET	Erie	AA
2014	DET	Erie	AA
	DET	Toledo	AAA
	DET	TIGERS	MLB
2015	CIN	Louisville	AAA
	CIN	REDS	MLB
2016	CIN	REDS	MLB
2017	CIN	REDS	MLB
2018	CIN	REDS	MLB
	+ CIN	Louisville	AAA
2019	CIN	REDS	MLB
2020	CIN	REDS	MLB
2021	CIN	REDS	MLB
2022	SEA	MARINERS	MLB
2023	SEA	MARINERS	MLB



Selected to play for Team Venezuela in the 2023 World Baseball Classic... marked the first time representing his country



at any level and batted .500 (7-for-14)/1.247 OPS with 1 homer and 6 RBI over 4 games while helping Venezuela reach the Quarterfinals.

WINTER LEAGUE

Has played in 4 seasons with Caracas of the Venezuelan Winter League from 2012-15 and 2022-23.

BEST THINGS IN 3

- · Together with Jesse Winker, became the first duo in MLB history to be part of back-to-back-to-back homers on 2 separate teams.
- The duo combined with Julio Rodriquez to slug consecutive homers on June 21, 2022 @ Athletics... combined to hit 3 in a row with the Reds on May 5, 2019 vs. Giants.

PLAYERS

SEÑOR "GOOD VIBES ONLY"

- Early in his amateur career in Venezuela, his father, Alejandro Felipe (who played locally as an amateur), instilled in him a cheerful, positive outlook toward life and playing baseball.
- Throughout his playing days in the Minor Leagues and in the Majors, he adopted the phrase "Good Vibes Only" (Solo Mucha Buenas Energías) when describing his mind-set and approach to the daily grind and ebbs and flows of playing professional baseball.
- During his years in Cincinnati and Seattle, he had t-shirts printed with his slogan on the front and gave them to his teammates to wear in the clubhouse and during pre-game.

"That's me, I try to be that happy guy. I don't focus on bad things. I try to focus on being happy. This game is so hard and you don't have time to take that. I just take the good moments and try to be happy and bring the good vibes only. I keep it there. I try to enjoy the moment and enjoy my game and what I do. That's what [teammates] can always expect from me. I always smile no matter what."

A COLORFUL STYLE

 Began to have fun with his hairstyle during his time with the Reds and, with his wife's help and approval, decided to start dying his hair in 2017.

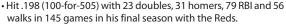


· Among his colors of choice have been silver, white and most recently half of his head blonde and the other part black.

"I always try to do something different, to try to feel like myself and what I am. That's just me. I believe in that a lot. I like being me."

"GEE-NOO"

In his first years in the Minor Leagues, his teammates had a hard time pronouncing his first name, Eugenio, so they shortened it to "Geno," an easier version and the nickname has stuck throughout his years in the Majors.



- Recorded his third career 30+-homer season in the Majors.
- Became the first primary third baseman in Reds history to hit 30+ homers in 3 different seasons.
- Recorded his 1,000th career game on Oct. 2 @ Pirates and punctuated the day with his 31st homer of the season.
- Ranked third on the team in games, starts (134), homers, RBI and walks.
- Made 9 starts in the leadoff spot, which marked his only career appearances at the top of the lineup.
- Hit his first leadoff homer on May 27 @ Nationals off Stephen Strasburg.

ADMIRATION

Originally came up through the Tigers' organization as a shortstop and admired Omar Vizguel and Derek Jeter...was a fan of Vizquel for his prowess as a defender and the way he made everything look so easy... looked up to Jeter as model of what a player should be, for the way he displayed maturity, professionalism and elegance.

STELLAR IN 2019

• Named the Reds' Most Valuable Player by the Cincinnati chapter of the BBWAA for the second consecutive season after batting .271 (156-for-575) with 22 doubles, 2 triples, 49 homers and 103 RBI in 159 games.



- Set career highs in starts (152), hits, homers, SLG (.572), OPS (.930), extra-base hits (73) and total bases (329).
- Finished second in the Majors in home runs, 4 behind Pete Alonso/NYM... led MLB with 29 homers and the NL in SLG (.684) after the All-Star break.
- His 49 homers were the most by a third baseman since Alex Rodriguez/NYY hit 52 of his 54 homers while playing third in 2007.
- His 49 homers tied Ted Kluszewsk (1954) for the second-most in Reds' history, behind George Foster's 52 (1977)...passed Hall-of-Famer Tony Pérez's record for homers (39 in 1970) while playing third base for the Reds.
- Hit a franchise-record 15 homers in the first inning, which led the Majors.
- Won the Luis Aparicio Award, given to MLB's best Venezuelan player.

• Named the Reds' Most Valuable Player by the Cincinnati chapter of the BBWAA after batting .283 (149-for-527) with 22 doubles, 2 triples, 34 homers and 104 RBI over 143 games.

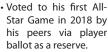


- Posted career highs in AVG, hits, homers, RBI, SLG (.526), OPS (.892), extra-base hits (58) and total bases (277).
- · Led the team in homers, RBI, SLG and OPS.
- Finished second to Nolan Arenado/COL in the NL Louisville Slugger® Silver Slugger Award™ race among third basemen.
- Recorded his first career 30 homer and 100 RBI season...was 1 of 7 NL hitters to reach the feat.
- Became 1 of just 4 Reds' third basemen to ever hit 30+ homers (also: Todd Frazier, Tony Pérez (2x) and Deron Johnson.
- · Homered in a career-high 5 straight games from July 23-27 to tie the alltime franchise record (also: 7 others).

MOST HOME RUNS IN THE MAJORS IN 2019 PETE ALONSO / NYM 53 **EUGENIO SUÁREZ / CIN** 49 JORGE SOLER / KC 48 **CODY BELLINGER / LAD** 47 MIKE TROUT / LAA 45 CHRISTIAN YELICH / MIL 44

MR. SEPTEMBER Named NL Player of the

Month in September 2019 after hitting .337 with 2 doubles, 1 triple, 10 homers and 18 RBI in 25 games...led the NL in OBP (.455), SLG (.747) and OPS (1.202) and ranked second in homers.





- Entered the game for Nolan Arenado and went 0-for-1 with a HBP.
- Hit .312/.973 OPS with 17 doubles, 2 triples, 19 homers and 71 RBI before the 2018 All-Star break.

BASEBALL OPERATIONS

 Participated MLB's Japan All-Star Series with Nippon Profes-



sional Baseball following the 2018 season from Nov. 8-15.

- · The competition featured a best-of 6-game series that was played in 3 different cities in Japan by an MLB squad made up of current standouts versus Japan's national team.
- · Japan won the series, taking 5 of the 6 games.

PERSONAL

Married to Génesis...has 2 daughters, Nicolle and Melanie.

Enjoys reading history books, particularly related to military history.



Hit .260 (139-for-534) with 25 doubles, 2 triples, 26 homers and 82 RBI in 156 games.

- · Set career highs in homers, RBI, runs (87), walks (84), OBP (.367), SLG (.461) and OPS (.828).
- · Ranked third among third basemen with a .976 fielding percentage behind Anthony Rendon/WSH (.979) and Nolan Arenado/COL (.979).
- Recorded a career high 16-game on-base streak from Aug. 9-25, including a career high 10-game hitting streak.

Received the Reds' 2017 "Good Guy Award" by the local chapter of the BBWAA, which recognizes the player who most fosters a positive relationship with the media.

AN EMPHATIC FIRST!

Made his Major League debut with the Tigers on June 4, 2014 vs. Blue Jays...on June 7 vs. Red Sox, became the 23rd player in franchise history to record a home run for his first Major League hit (solo off John Lester)...on deck, the first person waiting to congratulate him was Miguel Cabrera, his countryman and a player he grew up revering.

"It's a moment I will never forget. And to have Miggy there to be the first person to shake my hand was very special. For all of us, he is not only a great player but a mentor in this game."

CAREER TRANSACTIONS

- Signed by Tigers as a non-drafted free agent (Oct. 9, 2008) [signed by: Ale Paternity Leave List: (Sept. 15-18, 2020).
- jandro Rodriguez].
- Traded to Reds with RHP Jonathan Crawford for RHP Alfredo Simon (Dec.
- · Disabled List: fractured right thumb (April 9-25, 2018).
- Traded to Mariners with OF Jesse Winker for RHP Justin Dunn, OF Jake Fraley and LHP Branson Williamson (March 14, 2022).
- · Injured List: fractured right index finger (Sept. 17-26, 2022).
- Traded to D-backs for RHP Carlos Vargas and C Seby Zavala (Nov. 22, 2023).

MLB FIRSTS: GAME - June 4, 2014 vs. TOR (0-for-1) ♦ HIT - June 7, 2014 vs. BOS (HR off J. Lester) ♦ HOME RUN - June 7, 2022 vs. BOS (solo off J. Lester)







APRIL 28, 2000 (23)
CHICAGO, ILL.
RESIDES
PHOENIX, ARIZ.
SCHOOL
MOUNT CARMEL H.S.

2023 REVIEW

- Hit .230 (86-for-374) with 17 doubles, 5 triples, 9 homers, 39 RBI and 19 walks over 125 games in his second season with Arizona.
- · Made his first Opening Day roster.
- Ranked ninth in the Majors among center fielders in defensive runs saved with 5 [source: the fielding bible].
- Was second on the team with 278 OF putouts, behind Corbin Carroll's 293... tied for second in OF assists (5) with Carroll, behind Lourdes Gurriel Jr. (8).
- Finished 9-for-10 in stolen base attempts (90.0).
- Went 4-for-8 (.500) as a pinch-hitter with 1 triple and 1 RBI.
- Recorded the second 4-hit effort of his career on April 8 vs. Dodgers, going 4-for-4 with a triple and RBI (also: Aug. 30, 2022 vs. Phillies).
- Hit his longest homer of the season on April 19 @ Cardinals (432 ft.), matching his career best set in 2022.
- Homered in consecutive days for the first time in his MLB career on June 8-9.
- Recorded a career-high 5 RBI on Sept. 6 vs. Rockies after going 2-for-4 with a 3-run homer and walk.
- In 26 games with Triple-A Reno, hit .348 (39-for-112)/.927 OPS with 6 doubles, 2 triples, 3 homers, 31 RBI and 12 walks.

POSTSEASON: Batted .222 (12-for-54) with 1 double, 4 homers, 6 RBI, 4 walks and 2 stolen bases in 17 games.

2023 POSTSEASON POP

- His 4 homers were tied with Gabriel Moreno for the team lead and most by a D-back in a single Postseason...was 1 shy of tying Chris Young's franchise record for most career Postseason homers with 5.
- In Game 4 of the NLCS vs. Phillies, became the fourth D-back in club history
 to deliver a pinch-hit homer in the Postseason and the ninth player in MLB
 history with a game-tying, pinch-hit homer in the eighth inning or later of
 a Postseason game...at 23 years old, became the youngest player to do so.
- Homered in Games 4 and 5 of the NLCS, marking the second time in the Postseason where he homered in consecutive games (also: NLWC Game 2 @ Brewers and NLDS Game 1 @ Dodgers)...became the first in franchise history to homer in consecutive games twice in a Postseason and was the fourth and fifth instance of consecutive Postseason homers by a D-back.

FOR THE VETS

Participated in the 2023 D-backs Celebrity Golf Classic at Talking Stick Golf Club...the proceeds benefited non-profits that impact the lives of veterans, including USO Arizona, Folds of Honor and many others.



- Hit .231 (88-for-381) with 17 doubles, 1 triple, 8 homers, 39 RBI, 22 walks and 4 stolen bases over 112 games in his first season.
- Ranked among NL rookies in doubles (T-6th), hits (7th), total bases (9th, 131), runs (T-8th, 45) and RBI (9th).
- Selected from Triple-A Reno on May 8 and made his MLB debut vs. Rockies. • Hit his first career home run on May 11 vs. Marlins (solo off Sandy Alcántara).
- Collected his first 2-homer performance on June 3 @ Pirates, becoming the second-youngest D-back with a multi-homer game.
- · Had a 12-game hitting streak from June 8-20.
- Hit .322 (37-for-115)/.936 OPS with 11 doubles, 1 triple, 4 homers, 19 RBI and 5 stolen bases over 27 games with the Aces.
- Entered season rated by MLB Pipeline as D-backs' No. 1 prospect (18th overall)...rated No. 3 by *Baseball America* and graded Best Defensive Outfielder.

CAREER	RECOR	D [+ Milb Inju	IRY REHAB]
YEAR	ORG	TEAM	LEVEL
2018	ΑZ	AZL D-backs	R
	ΑZ	Missoula	R-Adv.
2019	ΑZ	Kane County	Α
	ΑZ	Visalia	A-Adv.
2020	ΑZ	Alternate Train	ing Site
2021	ΑZ	Amarillo	AA
	ΑZ	Reno	AAA
2022	ΑZ	Reno	AAA
	ΑZ	D-BACKS	MLB
2023	ΑZ	D-BACKS	MLB
	ΑZ	Reno	AAA

Played for Team Mexico in the 2023 World Baseball Classic and helped lead them to the Semi-



finals against eventual champs, Japan...started 5 games in center field and batted .200 (4-for-20) with 1 walk and 2 stolen bases...ranked second on the team with 6 runs scored, behind Randy Arozarena (8).

 Was a finalist for the NL Rawlings Gold Glove Award® in 2022 (CF).



 Among NL center fielders, his 6 defensive runs saved were tied for fourth best and his 6 Outs Above Average were fifth most.

HE'S ELECTRIC

- In 2022, earned MLB's Electric Play of the Week award (June 6-12) after leaping at the left-center field wall and robbing Reds' Joey Votto of a home run in the bottom of the first inning @ Great American Ball Park.
- Merrill Kelly, who was pitching, showed his gratitude by surprising him with a Louis Vuitton backpack that retails for more than \$2,000.

"He definitely didn't have to do that. I expect that for me. I'm not expecting anything in return for doing what I've always done in the outfield...the first thing I wanted to get when I got to the big leagues was buying a nice bag so I'm not traveling with the Nike bag anymore. Merrill took care of that."

Alek Thomas told The Athletic

MOTHER'S DAY DEBUT

Made his Major League debut on Mother's Day, May 8, 2022 @ Chase Field...collected his first Major League hit (double) with his mom, Marcela, in attendance along with dad, Allen, and other family and friends.

"I've been in this [baseball] world for a really long time and I thought I had experienced everything, but this one was definitely a game changer. It was everything."

Marcela Thomas to Bally Sports Arizona postgame

Dad, Allen, was the White Sox' Director of Strength and Conditioning from 2004-2021, which led to Alek being a mainstay in the Chicago clubhouse.



"I've been around a lot of the guys...Jim Thome was a big guide for me, having the same mental approach and being a good guy on and off the field. Adam Engel, I spent a lot of time with. Adam Eaton, Juan Pierre, Andruw Jones, Todd Frazier, Tim Anderson, Jose Abreu. The whole team, pretty much, from 2003 to now."

"I think I've lived sort of a professional life from being with my dad for the past however long he's been in the game. It's not too different. Being a player is obviously different, but having my own locker is pretty much the only thing that's different, so there's not really too much that stands out."





Scan the QR code to watch Alek discuss his relationship with his father & growing up around baseball.

"HEY, DAD!"

• Hit a home run in front of his father, Allen, during a Spring Training game against the White Sox on March 20, 2019.

"I told my dad, 'Hey, you better believe I'm hitting a home run tomorrow, no matter who is on the mound." His father responded, "(Lucas Giolito) is on the mound so you'd better get ready."

"It was a funny moment, a cool moment. I was telling my dad, 'I told you I was going to hit one."

Allen said: "The phone rings and it's [Executive VP of the White Sox] Kenny Williams telling me to smile, but I didn't want to because we were getting crushed."

• Father and son also exchanged lineup cards before the game at home plate.

THE NEXT GENERATION

Served as the Celebrity Coach in the D-backs' Superstar Baseball Camp in September 2022 @ Chase Field for players ages 7-12.

GIVING BACK

Helped deliver 150 new bikes and hel-

mets to underpriveleged kids at the Boys and Girls Club in June 2022, sponsored by Blue Sky Pest Control and the Phoenix Fire Dept.

Spent the entire season at the D-backs' Alternate Training Site...also participated in Arizona's fall Instructional League.

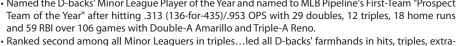


· Was a member of Team USA's goldmedal winning 2017 18U Team at the World Baseball Softball Confederation (WBSC) Baseball World Cup in Thunder Bay, Ontario (Canada).

Teammates included Jarred Kelenic, Kumar Rocker and Brice Turang.

"I worked myself up to being here. I deserved to be there at the end of the day. I put all the work in during the offseason. It was surreal being there. It was life-changing. I cherished every moment of being there."

· Named the D-backs' Minor League Player of the Year and named to MLB Pipeline's First-Team "Prospect





- base hits (59), total bases (243) and runs (86).
- Following his promotion to Reno on Aug. 16, finished Top 10 in Triple-A in total bases (1st, 98), hits (2nd, 55), extrabase hits (T-2nd, 23), triples (T-2nd, 4), average (3rd, .369), OPS (3rd, 1.092), slugging (4th, .658) and OBP (7th, .434).
- Began the year rated by MLB Pipeline as the D-backs' No. 4 prospect and No. 5 by Baseball America...also cited by Baseball America as the fifth-best prospect in Triple-A West after the season.
- Hit .300 with 23 doubles, 7 triples, 10 home runs, 55 RBI and 15 stolen bases over 114 games with Single-A Kane County and Single-A Adv. Visalia.
- Notched a season-high 5 hits on July 2 @ Peoria and hit for the cycle on July 3 @ Peoria.
- Entered the season as the D-backs' No. 7 prospect by MLB Pipeline and No. 8 by Baseball America... named as Midwest League's Best Defensive Outfielder following the season.



 Participated in 2 Major League Baseball All-Star Futures Games: 2019 @ Progressive Field and 2021 @ Coors Field.



· Was the fifth D-back to make multiple Futures Game appearances (also: Chad Tracy, Conor Jackson, Carlos Gonzalez and Tyler Skaggs).

MOUNT CARMEL HIGH

- · A 2018 graduate of Mount Carmel High School in Chicago, Ill....played baseball, football and basketball.
- Named 2017 Gatorade Illinois Baseball Player of the Year after batting .470 with 5 triples, 11 home runs, 43 RBI and 59 runs in 35 games.
- Played quarterback, running back and wide receiver for Frank Lenti, the winningest high school football coach in Illinois history...ranks among the school's Top 20 list in both passing and receiving yards.
- · Listed by Baseball America as the No. 1 MLB draft prospect from Illinois and 57th overall in 2018.

CELEBRATING HERITAGE

Selected to play in the annual Double Duty Classic hosted by the White Sox at Guaranteed Rate Field, an event which celebrates the history and traditions of Negro League Baseball and showcases the next generation of innercity baseball players.

"You don't know how many greats have come before you. I'm white, black and Mexican. It's all part of me. My dad is from a mixed family. My grandpa actually broke the color barrier at his high school in North Carolina. Playing in this game and for Negro League baseball, it's really special."

ALMOST A HORNED FROG

Committed to Texas Christian University to play both football and baseball.

"The coaching staff really caught my eye. The facilities are great and a lot of great players and big league players come out of TCU. They just prepare you for the major leagues."

"On the football side, I have a good relationship with offensive coordinator (Sonny) Cumbie, and they were on board with playing two sports. Some schools are iffy about that but they were 100 percent on board and that really caught my eye."

CAREER TRANSACTIONS

• Signed by D-backs as a second-round selection in First-Year Player Draft (June 12, 2018) [signed by: Nate Birtwell].

MLB FIRSTS: GAME — May 8, 2022 vs. COL (1-for-3) ♦ HIT — May 8, 2022 vs. COL (2B off G. Márquez) ♦ HOME RUN — May 11, 2022 vs. MIA (solo off S. Alcántara).









TEAM HISTORY & RECORDS





	RYAN THOMPSON			
ı	X @R_Thompson15			
ı	H/W:	B/T: MLB SERVICE SIGNED THRU		SIGNED THRU
ı	6-6 / 210	R/R	3.095	2024

DOB
JUNE 26, 1992 (31)
TURNER, ORE.
RESIDES
TURNER, ORE.
SCHOOL
CASCADE H.S.
CHEMEKETA COMMUNITY COLLEGE
CAMPBELL UNIVERSITY

2023 REVIEW

- In 13 games with the D-backs, went 0-0 with 1 save, a 0.69 ERA (1 ER in 13.0 IP), 0.54 WHIP, 1 walk allowed and 9 strikeouts.
- Set career bests in opponent average (.185) and WHIP (0.91).
- Began the season with the Rays and went 1-2 with a 6.11 ERA (12 ER in 17.2 IP) and 1.19 WHIP in 18 games before being designated for assignment on Aug. 16.
- Signed by the D-backs to a Minor League contract on Aug. 19...was assigned to Triple-A Reno and did not allow a hit in 2 games (2.2 IP) with 4 strikeouts with the Aces.
- Recalled on Aug. 27.
- Made his D-backs debut on Aug. 27 vs. Reds and recorded his first save since June 2, 2022 @ Rangers.
- Became the 11th D-back to earn a save in his D-backs debut and first since Chris Devenski on April 4, 2021.
- Was scoreless in his first 10 games with the D-backs (10.0 IP) with just 2 hits and 1 walk allowed and a 0.30 WHIP.
 - Boasted a 0.75 ERA (1 ER in 12.0 IP) in September, with 8 strikeouts and a 0.58 WHIP.
- After joining Arizona, did not allow a hit to a right-handed batter in his first 10 games (21 BF) and yielded just 1 walk.
- Over 13 games, limited hitters to a .140 average (6-for-43) with a 0.54 WHIP since Aug. 27.
- Was scoreless in 8 home games (7.2 IP) with only 3 hits and 1 walk allowed.
- Opponents hit .182 (8-for-44) with runners on in 21 games.
- Held opponents to .239 (16-for-67) off his sinker and .097 (3-for-31) off his slider with a 38.2 whiff pct...the averages were the lowest of his career.

POSTSEASON: Made 3 scoreless consecutive appearances from Oct. 3-9 (0 ER in 4.0 IP) and Oct. 23-27 (0 ER in 3.2 IP).

- Allowed his first run of the Postseason in his fourth appearance in NLDS Game 3 vs. Dodgers (2 ER in 1.0 IP).
- Dating back to Oct. 13, 2020, owns 7 straight scoreless Postseason road games (8.0 IP)
- Appeared in 47 games with the Rays before suffering a seasonending stress reaction in his right elbow.
 - the 2022
- Did not allow an earned run in his first 11 appearances of the season (0 ER in 9.0 IP, 34 BF).
- Tossed a scoreless sixth inning on April 11 vs. A's in his first relief outing in the Majors since June 27, 2021 vs. Angels.
- Went 3-2 with a 2.38 ERA (9 ER in 34.0 IP) and 37 strikeouts in 36 games with the Rays.
- Placed on the 10-day IL (right shoulder inflammation) on June 28.
- Underwent thoracic outlet decompression surgery on Sep 30, 2021 (performed by Dr. Pearl in Dallas).

CAREER	RECORE) [+ Milb Injur	Y REHAB]
YEAR	ORG	TEAM	LEVEL
2014	HOU	Tri-City	Α
2015	HOU	Quad Cities	High-A
	HOU	Lancaster	AA
2016		Lancaster	AAA
	HOU	Corpus Christi	MLB
2017	HOU	Corpus Christi	AAA
	HOU	Fresno	MLB
2018	Injure	ed - Did not play	
2019	TB	Charlotte	AAA
	TB	Montgomery	MLB
2020	TB	Alternate Trainin	ng Site
2021 +	TB	FCL Rays	R
	TB	Durham	AAA
	TB	RAYS	MLB
2022	TB	Durham	AAA
	TB	RAYS	MLB
2023	TB	Durham	AAA
	TB	RAYS	MLB
	ΑZ	Reno	AAA
	ΑZ	D-BACKS	MLB



AUTOGRAPH HOUND

- Ryan's dad took him on a weekend trip to Seattle each year to attend a Mariners series and Ryan would wait at the visiting hotel for players to sign.
- During one of the series, he ran at full speed up a down direction escalator to reach Derek Jeter.

"One year when we went, the Yankees were in town. It was around two in the morning. I was going down the escalator, turned around and looked up and Jeter and Tanyon Sturtze were right there. I was not going the miss the opportunity, so I turned around and starting sprinting as fast as I could up the escalator. I made it to the top step, tripped and hit my face on the metal grate. Jeter and Sturtze turned and went 'oooohhhh!. I got up and was bleeding. I asked if I could have their autograph. They were like, 'kid, it aint worth it.' Jeter didn't sign for me, but the next day I was waiting for him outside and he signed for me."

• Appeared in 25 games (1 start) over 3 stints with the Rays in his first Major League season in 2020.

- Made his Major League debut on July 24, 2020 vs. Blue Jays (0 ER in 2.0 IP).
- Made his first career start on Aug. 8, 2020 vs. Yankees (0 ER in 2.0 IP, 1 H, 1 K).
- Earned his first Major League win on Aug. 9, 2020 vs. Yankees.
- Recorded his first career save on Sept. 19, 2020 @ Orioles...became the 12th Rays pitcher with a save, to tie the MLE record (also:1973 Rangers).

THANKS DAD!

In 2020, with no fans allowed inside Tropicana Field, Ryan's father, Ed, flew to St. Petersburg to watch his Major League debut from Ferg's Sports Bar & Grill near the ballpark.

"This whole journey has been mine and my dad's together. This is what he wanted to do. When I was growing up, he set me up to live his dream for him. When I got 10 or 12 or so it became my dream as well and we've lived it out together. We've been together every step of the way."

"For him to not be there for my debut was killing him so he was like I am going to fly in anyways and I'm going to be as close to the stadium as I can to feel like I'm there. It was pretty cool and we got to meetup afterwards in the parking lot. I didn't want to be that guy that got covid and got everyone sick so we were at a distance waving."

• Went 1-1 with a 2.70 ERA (7 ER in 23.1 IP) in 16 games (5 starts) between Single-A Charleston and Double-A Montgomery in his first season with the Rays.

 Made his season debut on May 21 (0 ER in 1.0 IP, 3 K) after returning from Tommy John surgery.



Missed the entire 2018 season after undergoing Tommy John surgery on January 1.



COLLEGE DAYS

- Attended Chemeketa Community College (Ore.) from 2011-2012.
- Transferred to Campbell University (N.C.) and attended from 2013-2014.
 - Named to the Louisville Slugger All-American team as a junior and senior.
 - Named Big South Pitcher of the Year as a junior and finished runner-up for the Gregg Olson Breakout Player of the Year Award.

DOUBLE-OH THOMPSON

- Is a James Bond fan and notes *Casino Royale* as the best Bond movie and *Moonraker* as the best book.
- Was once top rated nationally in James Bond trvia.

"There were a bunch of different categories. In James Bond, I was ranked No. 1 in Oregon and No. 3 in the country. The questions were timed. You would face somebody. A question would pop up and whoever would answer it right would get the most points and I never lost."

CAREER TRANSACTIONS

- Signed by Astros as a 23rd round selection in First-Year Player Draft (June 11, 2014) [signed by: Tim Bittner].
- Disabled List: strained right triceps (April 27-May 15, 2017).
- Disabled List: strained right elbow (April 5-Sept. 19, 2018).
- Selected by Rays in the Triple-A phase of the Rule 5 Draft (Dec. 13, 2018).
- Disabled List: right elbow surgery (April 4-May 21, 2019)
- Signed by Astros as a 23rd round selection in First-Year Player Draft (June Disabled List: fractured right ankle (June 22-Aug. 8, 2019).
 - Injured List: right shoulder inflammation (June 28, 2021-end of season).
 Injured List: right elbow inflammation (Aug. 27, 2022-end of season).
 - Injured List: strained right ribcage (April 13-28, 2023).
 - Signed by D-backs as a free agent (Aug. 19, 2023).

MLB FIRSTS: GAME — July 24, 2020 vs. TOR (0 ER in 2.0 IP) ◆ STRIKEOUT — July 28, 2020 vs. ATL (D. Swanson) ◆ WIN — Aug. 9, 2020 vs. NYY (0 ER in 1.0 IP)





PLAYERS



CHRISTIAN WALKER H/W: MLB SERVICE SIGNED THRU 6-0 / 208 R/R 5.124 2024

MARCH 28, 1991 (32) RESIDES COLUMBIA, S.C. SCHOOL KENNEDY-KENRICK H.S. UNIVERSITY OF SOUTH CAROLINA

2023 REVIEW

- Hit .258 (150-for-582)/.830 OPS with 36 doubles, 2 triples, 33 homers and 103 RBI in 157 games in his seventh season with Arizona...received the Dbacks' "Good Guy Award" by the Arizona chapter of the BBWAA, which recognizes the player who most fosters a positive relationship with the media.
- Set career highs in hits, doubles, RBI and stolen bases (11).
- For a second consecutive season, led the team in games, doubles, homers, RBI, extra-base hits (71) and sacrifice flies (8).
- Ranked among National League first basemen in extra-base hits (6th), doubles (T-8th) and RBI (T-10th).
- Posted a career high 13-game hitting streak from June 16-29, hitting .400 (20-for-50)/1.195 OPS with 8 doubles, 3 homers, 12 RBI and 5 walks in that span (previous: 9 games in 2019).
- Recorded career bests with 11 total bases and 6 RBI on Sept. 26 @ White Sox, going 3-for-5 with a triple and 2 homers.
- Collected his 100th career homer in the Majors on May 31 vs. Rockies...on June 14 vs. Phillies, hit the 100th homer of his D-backs career.
- Was 11-for-11 on the season in stolen bases.

POSTSEASON: Batted .217 (13-for-60)/.360 OBP with 5 doubles, 1 homer, 7 RBI, 13 walks and 6 stolen bases in 17 games.

FIRST-RATE COMPANY

- Recorded his first career 30+ home run and 100+ RBI season in 2023, becoming the first D-back to reach the feat since Eduardo Escobar (35/118) in 2019...became the first D-backs first baseman to do so since Paul Goldschmidt (36/120) in 2017.
- Was 1 of just 3 first basemen in the Majors to record 30+ and 100+ in 2023 (also: Pete Alonso/NYM and Matt Olson/ATL).
- Became the only first baseman since Paul Goldschmidt and Anthony Rizzo in 2015 to record 30+ homers, 100+ RBI, 35+ doubles and 10+ stolen bases in a season...has only been accomplished by 11 first basemen in MLB history and 1 other D-backs first baseman (Goldschmidt).

2023 POSTSEASON HIGHLIGHTS

- Reached base in 15 straight games, which ranks second all-time in franchise history, behind Ketel Marte's 21 games since 2017...was the longest Postseason on-base streak for a first baseman since Max Muncy (15) in 2020.
- · Led the team in walks (13) and stolen bases (6)...set the club record for most walks in a Postseason (previous: Reggie Sanders 9 in 2001) and owns the club record for career Postseason walks (13) ahead of Steve Finley (12).
- Recorded a pair of 3-hit efforts in Game 3 of the Wild Card @ Brewers and Game 4 of the World Series vs. Rangers.

CAREER	RECOR	D [+ MiLB II	NJURY REHABI
YEAR	ORG	TEAM	LEVEL
2012	BAL	Aberdeen	SS-A
2013	BAL	Delmarva	A
	BAL	Fredrick	A-Adv.
	BAL	Bowie	AA
2014	BAL	Bowie	AA
	BAL	Norfolk	AAA
	BAL	ORIOLES	MLB
2015	BAL	Norfolk	AAA
	BAL	ORIOLES	MLB
2016	BAL	Norfolk	AAA
2017	ΑZ	Reno	AAA
	ΑZ	D-BACKS	MLB
2018	ΑZ	Reno	AAA
	ΑZ	D-BACKS	MLB
2019	ΑZ	D-BACKS	MLB
2020	ΑZ	D-BACKS	MLB
2021	ΑZ	D-BACKS	MLB
+	- AZ	Reno	AAA
2022	ΑZ	D-BACKS	MLB
2023	ΑZ	D-BACKS	MLB

FIRST BASEMAN FWAR LEADERS FROM 2022-23 [MIN. 270 GAMES]		
FREDDIE FREEMAN	15.0	
PAUL GOLDSCHMIDT 10.7		
MATT OLSON	9.9	
YANDY DÍAZ	8.5	
CHRISTIAN WALKER	8.0	
PETE ALONSO	6.6	

A STELLAR QUARTET

Together with Corbin Carroll, Lourdes Gurriel Jr. and Ketel Marte were 1 of 2 quartets of teammates in MLB to each accrue 25+ doubles, 2+ triples, 20+ homers, 60+ RBI and 30+ walks in 2023 (also: Braves; R. Acuña Jr., O. Albies, M. Olson, A. Riley).

SCOOPING UP HARDWARE

- Won back-to-back National League Rawlings Gold Glove Awards® in 2022-23.
- Became the D-backs' fifth back-to-back winner (also: OF Steve Finley in 1999-2000, 2B Orlando Hudson 2006-07, RHP Zach Greinke 2016-19 and SS Nick Ahmed 2018-19).
- Finished the season with a career-high .998 fielding pct. (2 Errors in 1,154 TC).
- Led all first basemen in Outs Above Average (12) and runs prevented (9) for the second consecutive season...his 9 defensive runs saved ranked second among first basemen, behind only Carlos Santana/PIT-MIL (11).
- · Won the defensive Fielding Bible Award for first base by Sports Info Solutions for the second straight year, joining Matt Olson and Albert Pujols as the only players to win the Award in back-to-back years...he and Paul Goldschmidt (2013, '15, '17) are the only D-backs first basemen to win the award.
- Earned his first National League Rawlings Gold Glove Award® in 2022 after leading all first basemen with 17 defen-

OUTS ABOVE AVG. LEADERS AT FIRST FROM 2019-23 [SOURCE: STATCAST]		
CHRISTIAN WALKER	45	
PAUL GOLDSCHMIDT	14	
ANTHONY RIZZO	13	
MATT OLSON	9	
CARLOS SANTANA	8	

FOR THE KIDS

Served as Celebrity Coach in D-backs' Superstar Baseball Camp in April of 2023 @ Chase Field for players ages 7-12.

- Named D-backs' Player of the Year by the Arizona chapter of the BBWAA after hitting .242 with 25 doubles, 2 triples, 36 home runs, 94 RBI and 69 walks in 160 games...set career highs in games, triples, homers, RBI and walks.
- Ranked among MLB leaders in homers (7th) and AB/HR (9th, 16.19).
- His 23 solo home runs ranked third in the NL.
- His 18 homers when the team was behind tied Juan Soto for most in the NL.
- Tied for fifth in club history with 36 home runs in a season (also: Paul Goldschmidt in 2013 and '17).
- His 21 homers on the road tied for the third most by a D-back in franchise history (also: Paul Goldschmidt in 2018).
- His .235 isolated power (SLG minus AVG) was a career high [min. 50 PA] while his 19.6 strikeout pct. was a career low.
- Homered in a career-high 3 straight games (May 16-17 and Aug. 14-16).
- Ended the season with a career-best .996 fielding pct. (5 Errors in 1,192 TC).

SILVER SLUGGER FINALIST

Was a 2022 NL Louisville Slugger® Silver Slugger Award™ finalist with Paul Goldschmidt (STL) [*won the award], Freddie Freeman (LAD), Pete Alonso (NYM) and Matt Olson (ATL).

160+ CLUB

Was 1-of-8 players in the Majors to play 160+ games in 2022 and became just the sixth D-back in franchise history to play 160+ games in a season and first since Paul Goldschmidt in 2013 (160).

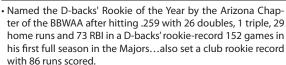
DOUBLEHEADER DINGERS

Became the third D-back ever to homer in both games of a doubleheader on May 17 @ Dodgers (also: Luis Gonzalez on Sept. 23, 2000 @ Giants and Matt Williams on April 16, 1998 @ Cardinals).

Played in 115 games due to a pair of stints on the injured list and hit .244 (98-for-401) with 23 doubles, 1 triple, 10 home



- runs and 46 RBI.
 Posted a .993 fielding pct. (6 E in 816 TC).
- Had a .768 OPS in the second half (.620 mark before the All-Star break).
- On the 10-day injured list twice with right oblique issues: April 12-May 2 (strained right oblique) and May 12-28 (right oblique soreness).
- Hit .271 with 18 doubles, 1 triple, 7 homers and 34 RBI in 57 games with Arizona...ranked third in the NL in doubles.
- Finished eighth in MLB with 83 hard-hit balls (95+ mph).
- Had an RBI in a career-high 5 straight games from Aug. 24-29 (10 RBI total).





2018

2020 🔳 🔳

ıÐı

- Ranked among NL rookies in home runs (2nd), RBI (2nd), total bases (2nd, 252), runs scored (T-2nd), slugging pct. (3rd, .476), OPS (3rd, .824), average (4th) and doubles (4th).
- Finished second among D-backs rookies all-time in home runs, RBI, slugging pct., OPS and total bases [min. 350 PA].
- His 3.2 WAR was the highest by any D-backs rookie in franchise history
- His 27 homers were third most by a NL rookie first baseman since 2010, behind Pete Alonso (52/2019) and Cody Bellinger 30/2017) [stats as 1B only].
- Was the runner up for the NL Rawlings Gold Glove Award®.
- Hit .163 with 2 doubles, 3 home runs and 6 RBI in 37 games over 5 stints in his second season with the D-backs.
- Hit 2 pinch-hit home runs (both off Clayton Kershaw/LAD).
- Suffered a facial fracture on Sept. 24 vs. Dodgers and was placed on the 60-day disabled list on Sept. 29.
- Batted .299 with 18 home runs and 71 RBI in 84 games with Triple-A Reno.
- Named Pacific Coast League Player of the Week for July 9-15.

His 36 homers in 2022 were the second most by a first baseman in the Majors, behind Pete Alonso/NYM (40).



2021 to 2022

Recorded the largest increase in home runs (+26) and RBI (+48) from 2021 to 2022 among players with at least 400 at-bats [source: Elias Sports Bureau].



MVP...MVP...MVP

- Named 2017 Pacific Coast League MVP after batting .309 with 32 homers and 114 RBI with the Aces.
- Selected to the PCL mid- and postseason All-Star Team, and ranked among the Minor League leaders in RBI (1st), extra-base hits (1st, 75) and home runs (T-2nd).

TOP CHEF

- Loves cooking...watches numerous cooking shows on TV and YouTube and will try recipes that he finds.
- · Filmed a "mystery box" cooking segment video with his wife, Amanda, for the D-backs' YouTube channel in May 2020.

THE WALKER FARM

- Has 2 dogs, Jax and Millie...@jaxandmaeeveryday on Instagram.
- Also has 2 cats, Kit and Dottie, named after the sisters from the movie "A League of Their Own."

BIG STAGE

His 28 career hits in the College World Series are tied with Dustin Ackley for the most all-time...was named to the CWS All-Tournament Team in 3 straight seasons (2010-12).



Enjoys woodworking... made the majority of the furniture in his house in Columbia, S.C.

and spent the 2020/21 offseason building a greenhouse.

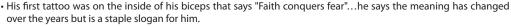


A member of the University of South Carolina baseball team that won 2 national titles (2010-11) and

was the national runner-up in 2012.

INK'D UP

- Has a full sleeve of tattoos on his left arm (7 total).
- · Has a realistic sugar skull on his forearm as a tribute to his father who passed away in 2016...in the eyes of the skull are pot marigolds, which were his dad's birth month flower.



"The more tattoos I seem to get, the less they seem to mean. It's more about the artwork in the tattoo. For a while it was about making sure the saying was perfect and debating on if I really wanted it or not. If you get with a good artist and it's something you're passionate about, it's going to turn out well."

HALL OF FAME CONNECTIONS

Born and raised in Norristown, Pa....other Norristown natives include Hall of Famers Tommy Lasorda (baseball), Mike Piazza (baseball) and Geno Auriemma (college basketball). | Fla., beating 16-year-old Bryce Harper. | (Pa.) High School in 2006.

HR DERBY DAYS

Won the 2009 International Power Showcase High School Home Run Derby at Tropicana Field in Tampa,

PERSONAL

Married to Amanda...the couple met as freshmen at Kennedy-Kenrick Catholic



Named to the following All-Star Teams: 2012 New York-Penn League (midseason), 2014 Eastern League (mid- and postseason) and 2017 Pacific Coast League (mid- and postseason).

Hit third cycle in Triple-A Reno history on May 13, 2017 vs. New Orleans.



THE FUTURE

Participated in the 2013 MLB All-Star Futures Game at Citi Field.

Named Baltimore's 2014 Brooks Robinson Minor League Player of the Year.

CAREER TRANSACTIONS

- Signed by Orioles as a fourth-round selection in the First-Year Player Draft
 Claimed off waivers by Reds (March 6, 2017).
- (July 6, 2012) [signed by: Chris Gale].
- Disabled List: stress reaction in back (Aug. 9-Sept. 12, 2012).
- Disabled List: strained back (Aug. 12, 2013-end of season).
- · Claimed off waivers by Braves (Feb. 25, 2017).

- - · Acquired by D-backs for cash considerations (March 28, 2017).
 - Disabled List: facial fracture (Sept. 29, 2018-end of season).
 - Injured List: strained right oblique (April 12-May 2, 2021).
- Injured List: right oblique soreness (May 12-28, 2021).

MLB FIRSTS: GAME — Sept. 17, 2014 vs. TOR (1-for-3) ♦ HIT — Sept. 17, 2014 vs. TOR (2B off J. Happ) ♦ HOME RUN — Sept. 20, 2014 vs. BOS (solo off R. De La Rosa)







Full Name: Matthew Blake Walsto @blake_walston H/W: B/T: MLB SERVICE SIGNED THRU 6-5 / 175 L/L 0.000 2024

JUNE 28, 2001 (22) RESIDES
WILMINGTON, N.C. SCHOOL NEW HANOVER H.S.

2024 RANKINGS

Entered the season rated as the D-backs' No. 27 prospect by MLB Pipeline.

2023 REVIEW

- Went 12-6 with a 4.52 ERA (75 ER in 149.1 IP) in 30 starts with Triple-A Reno.
- Ranked among Triple-A pitchers in starts (T-1st, 30), wins (T-2nd, 12) and innings pitched (2nd, 149.1).
- Named the D-backs Minor League Pitcher of the Month for May, going 4-1 with a 3.10 ERA (10 ER in 29.0 IP) and 22 strikeouts in 5 starts with the Aces.
- Entered the season rated as the D-backs No. 19 prospect by MLB.com.
- Combined to go 8-3 with a 4.79 ERA (66 ER in 124.0 IP) and 137 strikeouts over 25 starts between High-A Hillsboro and Double-A Amarillo.



- Was promoted to Amarillo on May 1 after just 4 starts with Hillsboro (1-0, 2.55 ERA)...made 21 starts with the Sod Poodles, going 7-3 with a 5.16 ERA (61 ER in 106.1 IP).
- Went 5-0 with a 2.89 ERA (18 ER in 56.0 IP) with 60 strikeouts in his final 10 starts with Amarillo.
- Entered the season as the D-backs' No. 4 prospect (99th overall) by MLB Pipeline (No. 5/93rd overall by Baseball America).

CHANGEUPS AND FOOTBALL

2022 Amarillo pitching coach Shane Loux said Walston's changeup emerged as "by far his best secondary pitch," in part thanks to some work the former high school quarterback put in throwing the football around before games.

"Walston said the release on the football was similar to what he wanted to feel with his changeup," Loux said. "As he threw the football and turned his hand over to get the spiral, he found a changeup that had some really good sink to it. He was able to get under some bats with it."

- Went 4-5 with a 3.76 ERA (40 ER in 95.2 IP) over 19 starts between Single-A Visalia and High-A Hillsboro.
- Collected 11 strikeouts on July 20 @ Eugene (1 ER in 8.0 IP).
- Entered the season as the D-backs' No. 5 prospect by MLB Pipeline (No. 8 by Baseball America).

GATORADE PLAYER OF THE YEAR

Named the 2018-19 Gatorade North Carolina High School Baseball Player of the Year.

"Walston is somebody who was dominant on the mound from start to finish," said Nick Raynor, head coach of Topsail High School. "Even without his best stuff, he would find a way to pitch and get batters out. But his stuff was some of the best you will ever see at the high school level, especially from a southpaw."

NEW HANOVER HISTORY

Became the first player from New Hanover to be selected in the first round of the MLB Draft out of high school since the Red Sox selected Trot Nixon seventh overall in 1993.

CAREER	RECOR	D [+ Milb Inj	URY REHAB]
YEAR	ORG	TEAM	LEVEL
2019	ΑZ	ACL D-backs	R
	ΑZ	Hillsboro	SS-A
2020	ΑZ	Alternate Train	ning Site
2021	ΑZ	Visalia	Α
	ΑZ	Hillsboro	High-A
2022	ΑZ	Hillsboro	High-A
	ΑZ	Amarillo	AA
2023	ΑZ	Reno	AAA

FALL BALLER

Tossed 3.0 scoreless innings in 1 start for the Salt River Rafters in the 2023 Arizona Fall League.

· Invited to his first MLB Spring Training as a non-roster invitee but did not appear in a game...was assigned to the Alter-

nate Training Site.



- · Ranked as the D-backs No. 5 prospect by MLB.com Pipeline (No. 6 by Baseball America).
- •Went 0-0 with a 2.45 ERA in 6 games (5 starts) between the AZL Dbacks and Short-Season Hillsboro.



NC STATE COMMIT

Signed a national letter of intent to play baseball on scholarship at North Carolina State University prior to being drafted in 2019.

 Attended New Hanover High School in Wilmington, NC.

 Served as starting quarterback for 3 seasons, winning a 3A State Championship in 2017 and throwing for a New Hanover

County record 9,185 passing yards.



CAREER TRANSACTIONS

• Signed by D-backs as a first-round selection (26th overall) in First-Year Player Draft (June 19, 2019) [signed by: George Swain].

SASEBALL OPERATIONS



LUKE ALBRIGHT			
@ @lukealbright8			
H/W:	B/T:	MLB SERVICE	SIGNED THRU
6-4 / 215	R/R	0.000	2024



2023 REVIEW

- Went 8-5 with a 5.46 ERA (68 ER in 112.0 IP) and 136 strikeouts over 25 starts with Double-A Amarillo.
- Ranked among Sod Poodles leaders in wins (1st), strikeouts (1st), starts (T-1st), quality starts (2nd, 5) and innings pitched (2nd).
- In 13 road starts, went 6-1 with a 3.84 ERA (27 ER in 63.1 IP) and 76 strikeouts.
- Went 4-0 with a 3.58 ERA (13 ER in 32.2 IP) and 39 strikeouts over 6 starts from May 14-June 11.
- Held left-handers to .237 (42-for-177) and surrendered only 1 homer.
- Recorded the first 10+-strikeout performance of his career on Aug. 1 vs. Corpus Christi (W; 4 ER in 5.0 IP).

CAREER HIGHLIGHTS

- In 2022, went 6-10 with a 5.49 ERA (75 ER in 123.0 IP) in 26 starts with High-A Hillsboro.
- Went 2-0 with a 3.47 ERA (9 ER in 23.1 IP) and 22 strikeouts over 6 starts with Single-A Visalia in 2021.

MISC./PERSONAL

- Selected by the D-backs in the sixth round of the 2021 First-Year Player draft out of Kent State University.
- Became the highest drafted player from Kent State since 2017 (Jake Latz, 5th round, Rangers).
- Was the third Kent State player selected by the D-backs since 2011 (also: Andrew Chafin in 2011 and George Roberts in 2013).
- Also lettered 2 years in football at Fishers (Ind.) High School.



2023 REVIEW

- Was a non-roster invitee to Spring Training with the Rockies…began the season with Triple-A Albuquerque, going 1-0 with a 7.20 ERA (36 ER in 45.0 IP) and 50 strikeouts in 24 relief appearances before being released on July 1.
- Signed by the Mariners to a Minor League contract on July 14...assigned to Triple-A Tacoma and went 5-2 with a 4.66 ERA (30 ER in 58.0 IP) in 14 games (10 starts).
- Played his first season in the Dominican Winter League with league champion Licey...in 6 starts, went 1-1 with a 3.00 ERA (9 ER in 27.0 IP) and 30 strikeouts.
- Signed a Minor League contract with the D-backs in December.

CAREER HIGHLIGHTS

- In 4 seasons in the Majors, has gone 5-10 with a 5.89 ERA (63 ER in 96.1 IP) in 33 games (15 starts) with the Padres (2019), Indians/Guardians (2019-22) and Orioles (2022).
- In 2022, made the Opening Day roster for the second straight season with the Guardians...split time between the Guardians and Orioles, going 1-0 with a 5.87 ERA (5 ER in 7.2 IP) and 7 strikeouts in 7 relief appearances.
- In 2021, pitched in a career-best 14 games (11 starts) with Cleveland and went 2-7 with a 6.26 ERA (35 ER in 50.1 IP).
- Made his Major League debut on June 18, 2019 vs. Brewers while with the Padres and recorded his first win (W; 0 ER in 7.0 IP).
- Named the 2018 Texas League Pitcher of the Year.

MISC./PERSONAL

- Selected by Boston in the eighth round of the 2015 First-Year Player draft out of IMG Academy in Bradenton, Fla.
- · Is active with The Miracle League, a foundation that helps physically challenged children and adults play baseball.
- Committed to play baseball at the University of South Carolina before signing with the Red Sox.

EXECUTIVES



	ALDERI ALMUKA JK.			
١	@albertalmorajr			
ı	H/W:	B/T:	MLB SERVICE	SIGNED THRU
	6-2 / 190	R/R	5.110	2024
90				



2023 REVIEW

- Missed the Major and Minor League seasons while recovering from surgery (right rotator cuff and shoulder labrum).
- Played with Santurce of the Puerto Rican Winter League, hitting .216 (29-for-134) with 5 doubles, 2 triples and 12 RBI in 36 games.

CAREER HIGHLIGHTS

- Played 7 seasons in the Majors with the Cubs (2016-20), Mets (2021) and Reds (2022), hitting a career .259 (386-for-1,491) with 76 doubles, 5 triples, 33 homers and 163 RBI over 600 games.
- In 2022 with the Reds, hit .223 (48-for-215) with 10 doubles, 1 triple, 5 homers and 29 RBI in 64 games.
- Recorded a career-best 12 homers in 2019 with the Cubs.
- Set career highs in 2018 in games (152), hits (127), doubles (24) and walks (24).
- Was part of the 2016 World Series Chicago Cubs...scored the eventual game-winning run in the 10th inning of Game 7 after coming in as a pinch-runner.

MISC./PERSONAL

- Signed by the D-backs in February to a Minor League free agent contract with an invite to Spring Training.
- Selected by the Cubs in the first round (sixth overall) of the 2012 First-Year Player Draft.
- Married to Krystal...has 2 kids: A.J. and Antino.



2023 REVIEW

- Hit .251 (94-for-374) with 20 doubles, 1 triple, 6 homers and 44 RBI in 112 games with the White Sox.
- Made his 15th consecutive Opening Day start on March 30 @ Astros (14 at shortstop 2009-22 and 1 at second).
- Recorded his 2,000th career hit on April 5 vs. Giants.
- Appeared in his 2,000th career game on June 21 vs. Rangers.
- Ended the season ranked among active leaders in stolen bases (1st, 347), games (2nd, 2,059), hits (4th, 2,091), triples (5th, 51), doubles (8th, 380) and runs (9th, 1,058).
- Recorded his 100th career homer on Aug. 18 @ Rockies and third leadoff shot... also marked his first career homer on the first pitch of a game.
- Made 60 starts at second base, 43 at shortstop and 3 at third base.

CAREER HIGHLIGHTS

- Played 15 seasons in the Majors with the Rangers (2009-20), A's (2021-22) and White Sox (2022-23), hitting a career
 .269 (2,091-for-7,772) with 380 doubles, 51 triples, 102 homers and 775 RBI over 2,059 games.
- Was a 2-time American League All-Star with the Rangers in 2010 and 2012.
- Appeared in 2 World Series with the Rangers in 2010 and 2011.
- Owns the fourth-longest, career-opening streak in MLB history of appearing just at shortstop (1,914 games), trailing only Hall-of-Famers Derek Jeter (2,674), Luis Aparicio (2,583) and Ozzie Smith (2,511).
- Has recorded 150+ hits in a season 9 times in his career.
- Led all American League shortstops in putouts 5 times in his career and twice in assists.
- Has recorded 150+ hits in a season 9 times in his career.
- Has stolen home 9 times in his career, which are the most by a player since 2010, ahead of Bryce Harper (7).

MISC./PERSONAL

- Signed by the D-backs in March to a Minor League free agent contract with an invite to Spring Training.
- Married to Cori...has 3 children: Elvis, Lucía and Michael.
- Resides in Frisco, Texas...is a native of Maracay, Venezuela.



RILE DACKHUS			
💥 @BackhusKyle 🔘 @kylebackhus			
H/W:	B/T:	MLB SERVICE	SIGNED THRU
6-4 / 185	L/L	0.000	2024

DOB
JAN. 31, 1998 (26)
COLLEGE STATION, TEXAS
SCHOOL
WILLIS HS
SAM HOUSTON STATE UNIVERSITY

2023 REVIEW

- Spent most of the season with Double-A Amarillo, going 5-4 with 10 saves (team lead), a 3.76 ERA (23 ER in 55.0 IP) and 64 strikeouts in 40 relief appearances in his second stint with the Sod Poodles.
- At Amarillo, held left-handed hitters to .221 (15-for-68) with 5 extra-base hits over 36 games.
- With runners in scoring position with Amarillo, held hitters to .203 (13-for-64) and yielded just 3 walks in 24 games.
- Recorded a season-best 9 straight games (10.2 IP) without an earned run from May 18-June 11...was 0-1 with 2 saves, 14 strikeouts and 4 walks in the span and 21 strikeouts.
- Was scoreless in 12 of his final 13 games with the Sod Poodles, going 2-1 with 4 saves, a 1.40 ERA (3 ER in 19.1 IP).
- Promoted to Triple-A Reno on Aug. 26 and went 0-1 with a 3.29 ERA (5 ER in 13.2 IP) and 12 strikeouts in 11 games.

CAREER HIGHLIGHTS

- Converted to a back-end reliever in 2022 and went 3-5 with 6 saves, a 3.27 ERA (19 ER in 52.1 IP) and 78 strikeouts over 40 games between High-A Hillsboro and Double-A Amarillo.
- In 29 games with Hillsboro in 2022, went 1-3 with 3 saves, a 3.00 ERA (13 ER in 39.0 IP) and 61 strikeouts.
- Promoted to Double-A Amarillo on Aug. 5, 2022 and went 2-2 with 3 saves, a 4.05 ERA (6 ER in 13.1 IP) and 17 strikeouts over 11 games with the Sod Poodles.
- Appeared in 4 games with Salt River in the 2022 Arizona Fall League and went 0-0 with a 2.08 ERA (1 ER in 4.1 IP) and 5 strikeouts.
- In 2021, combined to go 2-0 with a 4.50 ERA (13 ER in 26.0 IP) and 24 strikeouts between Single-A Visalia (5 starts) and High-A Hillsboro (2 starts).

MISC./PERSONAL

- Signed as a non-drafted free agent by the D-backs on July 20, 2021.
- Played 5 seasons @ Sam Houston State University from 2017-21...as a freshman, earned the Game 1 start in Sam Houston's first-ever NCAA Super Regional vs. Florida State...went 1-0 with a 1.69 ERA in the NCAA Tournament.





DOB
JAN. 7, 1991 (33)
INDIANAPOLIS, IND.
SCHOOL
BROWNSBURG H.S.

2023 REVIEW

- Hit .202 (22-for-109) with 3 doubles, 1 homer and 9 RBI in 47 games in his first season with the Cubs.
- Collected his lone homer on June 20 @ Pirates (solo off Johan Oviedo).
- Recorded 5 multi-hit games for the Cubs.
- Posted an 18.9% caught stealing percentage (7-for-37).
- Designated for assignment on Aug. 19...signed as a Minor League free agent with the Dodgers and was assigned to Triple-A Oklahoma City, where he hit .227 (5-for-22) with 1 double, 1 RBI and 5 walks in 7 games.
- Signed as a Minor League free agent with the D-backs in December.

CAREER HIGHLIGHTS

- In 2022 with the Tigers, batted .221 (62-for-281) with 10 doubles, 1 homer and 16 RBI over 94 games.
- His 20 caught stealings in 2022 were second in the AL, behind Cal Raleigh/SEA (25) and ranked tied for third in the Majors (also: Keibert Ruiz/WSH).
- Is a 2-time NL Rawlings Gold Glove winner at catcher (2017 and 2020) with Cincinnati...became the third Reds' catcher ever to win the award (also: Johnny Edwards in 1963-64 and Johnny Bench in 1968-77).
- Is 1 of 27 catchers in MLB history to win multiple Gold Gloves.
- Caught Reds' pitcher Wade Miley's no-hitter on May 7, 2021 @ Guardians.
- Was the Reds' nominee for the Roberto Clemente Award in 2018 and 2020.
- Played 8 seasons with the Reds from 2014-21 and hit .248 (561-for-2,265)/.324 OBP with 115 doubles, 6 triples, 51 homers and 261 RBI over 744 games.

MISC./PERSONAL

Selected by the Reds in the 10th round of the 2009 First-Year Player draft out of Brownsburg (Ind.) High School.

EXECUTIVES



	② @jrcastgo93					
ı	H/W:	B/T:	MLB SERVICE	SIGNED THRU		
Į	5-11 / 222	R/R	1.158	2024		



2023 REVIEW

- Did not pitch during the regular season due to recovery from Tommy John surgery performed on Aug. 8, 2022.
- Went 3-4 with a 5.58 ERA (19 ER in 30.2 IP) and 34 strikeouts over 19 games (4 starts) with Jalisco in the Mexican
- In 4 starts, went 0-2 with a 4.70 ERA (8 ER in 15.1 IP) and 14 strikeouts.
- His season debut with Jalisco on Oct. 13 marked his first game since May 31, 2022 vs. Braves.

CAREER HIGHLIGHTS

- · Went 3-2 with a 5.68 ERA (28 ER in 44.1 IP) over 11 games (9 starts) in his second season with Arizona, before suffering his season-ending injury on May 31, 2022 (strained right elbow) and undergoing Tommy John surgery.
- In 9 starts in 2022, went 3-2 with a 5.66 ERA (26 ER in 41.1 IP)...was 3-1 with a 4.13 ERA (15 ER in 32.2 IP), 1.10 WHIP and .231 opponent avg. in his first 7 starts.
- In his first season with Arizona in 2021, went 2-2 with a 4.93 ERA (25 ER in 45.2 IP) in 14 games (7 starts)...recorded his first career win on Aug. 18 vs. Phillies (1 ER in 5.1 IP).
- Became the D-backs' 13th Mexico-born player (11th pitcher).
- Claimed off waivers by the D-backs on Jan. 29, 2021.
- Made his Major League debut with the Astros on Aug. 4, 2020 @ D-backs, pitching a perfect ninth inning.
- Went 0-1 with a 6.75 ERA (8 ER in 10.2 IP) in 8 games in relief with Houston in his first season in the Majors.
- Won a bronze medal with the Mexican national team at the 2019 WBSC Premier12 tournament.
- Signed by the Astros as a non-drafted free agent on July 2, 2015.

MISC./PERSONAL

Has a daughter, Emily, who was born on April 23, 2022, the same day he recorded a 5-2 win vs. Mets.



JOSÉ CASTILLO @65josecastillo H/W: B/T: MLB SERVICE SIGNED THRU 6-6 / 252 L/L 4.011 2024



2023 REVIEW

- Appeared in 1 game for the Padres (4 ER in 0.1 IP).
- Began the season on the 15-day injured list (strained left rotator cuff) and made his season debut with Triple-A El Paso on May 9.
- In 22 games with El Paso, went 1-3 with 2 saves, a 9.82 ERA (20 ER in 18.1 IP) and 22 strikeouts before being designated for assignment in late July.
- Traded to the Marlins for cash considerations and spent the rest of the season with Triple-A Jacksonville.
- Went 3-1 with a 5.59 ER (12 ER in 19.1 IP) and 26 strikeouts in 14 games with Jacksonville.
- Pitched in his third season with Magallanes of the Venezuelan Winter League and went 0-1 with a 2.28 ERA (6 ER in 23.2 IP) and 25 strikeouts in 22 games.
- Signed by the D-backs as a Minor League free agent in December.

CAREER HIGHLIGHTS

- Made his lone appearance with the Padres on Aug. 24, 2022 vs. Guardians, his first game in the Majors since 2019.
- In 2022 with Triple-A El Paso, went 3-2 with 3 saves, a 2.91 ERA (14 ER in 43.1 IP) and 58 strikeouts in 43 games.
- · Missed the 2021 season after having Tommy John surgery in March and did not pitch in 2020 (strained left lat).
- Limited to just 1 game with San Diego in 2019 after being placed on the 60-day IL in March (strained left forearm flexor) and again in August (torn ligament in left hand).
- In his first Major League season in 2018, went 3-3 with a 3.29 ERA (14 ER in 38.1 IP), 0.91 WHIP, .170 opponent avg. and 52 strikeouts for the Padres...became the third pitcher in club history to strikeout the first 3 batters faced in his debut on June 2, 2018 vs. Reds.
- Played for Team Venezuela in the 2017 World Baseball Classic.



DAKOTA CHALMERS				
X @DakotaChalmers				
H/W:	B/T:	MLB SERVICE	SIGNED THRU	
6-3 / 175 R / R 0.000 2024				



2023 REVIEW

Was out of baseball and did not pitch.

CAREER HIGHLIGHTS

- Split time in 2022 between Triple-A Oklahoma City and Gastonia of the Atlantic League.
- In 13 games with Oklahoma City, went 1-0 with an 8.31 ERA (12 ER in 13.0 IP) and 15 strikeouts.
- Went 1-2 with a 6.87 ERA (29 ER in 38.0 IP) and 51 strikeouts in 11 games (7 starts) with Gastonia.
- Was on the Twins' 40-man roster from 2019-21 before being designated for assignment...was claimed off waivers by the Cubs.
- Played for Salt River in the Arizona Fall League in 2019 and went 1-2 with a 5.09 ERA (10 ER in 17.2 IP) and 25 strikeouts in 6 starts.
- Has pitched in 4 organizations since 2015: Athletics (2015-18), Twins (2019-21), Cubs (2021) and Dodgers (2022).

MISC./PERSONAL

- Signed by the D-backs as a Minor League free agent in January.
- Selected by the Athletics in the third round of the 2015 First-Year Player draft out of high school.



2023 REVIEW

- Was a non-roster invitee to Spring Training with the Yankees.
- Hit .247 (129-for-523)/.331 OBP with 24 doubles, 2 triples, 25 homers and 89 RBI over 137 games with Triple-A Scranton/Wilkes-Barre.
- · Among International League leaders, ranked fifth in RBI, tied for sixth in total bases and tied for ninth in homers.
- Ranked among team leaders in games (1st), hits (1st), doubles (1st), RBI (1st), total bases (1st, 232), homers (2nd) and runs (2nd, 82) and extra-base hits (2nd, 51).
- Played his second season in the Venezuelan Winter League with Zulia...hit .336 (43-for-128) with 13 doubles, 5 homers and 26 RBI in 35 games.
- Signed by the D-backs to a Minor League contract in November.

CAREER HIGHLIGHTS

- Spent most of 2022 at Double-A Somerset, batting .289 (69-for-239)/.963 OPS with 16 doubles, 19 homers and 52 RBI in 64 games.
- In 2021, combined to hit .267 (96-for-359)/.849 OPS with 21 doubles, 3 triples, 15 homers and 73 RBI over 101 games between Single-A Tampa (65) and High-A Hudson Valley (36).
- Played for Surprise in the Arizona Fall League in 2021, batting .275 (19-for-69)/.884 OPS in 20 games.
- Originally signed by the Yankees in 2015 out of Venezuela.

EXECUTIVES



	AURIAN DEL CASTILLO				
ı	Z	X @Adrianl	DelCast 🔘 @adria	ın_delc	
ı	H/W:	B/T:	MLB SERVICE	SIGNED THRU	
ı	5-11 / 208	L/R	0.000	2024	
9					



2023 REVIEW

- Started the season at Double-A Amarillo, hitting .273 (60-for-222)/.891 OPS with 13 doubles, 1 triple, 12 homers and 45 RBI over 63 games.
- Promoted to Triple-A Reno in mid-July and hit .248 (34-for-137)/340 OBP with 6 doubles, 1 triple, 2 homers and 23 RBI in 37 games with the Aces.
- Started in 68 games at catcher and 29 at designated hitter between Amarillo and Reno...in 70 games at catcher, posted a 24.1 caught stealing percentage (12-for-87).
- Played his first season in the Puerto Rican Winter League with Santurce...hit .204 (10-for-49) with 4 RBI in 15 games.

CAREER HIGHLIGHTS

- In 2022, hit .199 (57-for-286) with 17 doubles, 2 triples, 7 homers and 30 RBI in 77 games with High-A Hillsboro.
- Hit .244 (19-for-78) with 6 doubles, 2 triples, 1 homer and 14 RBI in 22 games in at Single-A Visalia in 2021.

MISC./PERSONAL

- Selected by the D-backs in the second round of the 2021 First-Year Player draft out of the University of Miami. Played at the University of Miami 2019-21.
- Originally selected by the White Sox in the 36th round of the 2018 First-Year Player draft out of high school but did not sign.



2023 REVIEW

- Began the season with High-A Hillsboro and hit .308 (80-for-260)/.868 OPS with 17 doubles, 3 triples, 8 homers and 37 RBI in 67 games.
- Promoted to Double-A Amarillo on July 13 and hit .217 (30-for-138) with 6 doubles, 1 triple, 1 homer and 13 RBI in 37 games.
- In 70 games at catcher between Hillsboro and Amarillo, posted a 27.0 caught stealing percentage (30-for-111).
- Played his first game in the Venezuelan Winter League with Aragua (0-for-5).
- Finished the season rated as the Dbacks' No. 25 prospect by MLB Pipeline.

CAREER HIGHLIGHTS

- In 2022 with Low-A Visalia, hit. 221 (58-for-263)/.323 OBP with 18 doubles, 2 homers and 24 RBI over 78 games.
- In his first stint at Single-A Dunedin (TOR) in 2021, hit .146 (6-for-41) with 1 homer and 6 RBI in 12 games.

- Acquired by the D-backs along with fellow Single-A prospect, left-hander Yaifer Perdomo, as part of the Joakim Soria trade in 2021.
- Signed by the Blue Jays as a non-drafted free agent in 2018.



TRISTIN ENGLISH				
X @English_Tristin \bigcirc @tristinenglish				
H/W:	H/W: B/T: MLB SERVICE SIGNED THRU			
6-0 / 208 R / R 0.000 2024				



2023 REVIEW

- Began the season with Double-A Amarillo and hit .333 (22-for-66)/1.148 OPS with 7 doubles, 6 homers and 20 RBI in 18 games.
- Promoted to Triple-A Reno on May 5 and hit .293 (94-for-321) with 20 doubles, 17 homers and 73 RBI in 84 games.
- Started 60 games at first base, 19 in right field, 13 at designated hitter and 8 in left.
- Played his first season in the Dominican Winter League with Licey...hit .243 (9-for-37) with 3 doubles and 2 RBI in 10 games.
- Finished the season rated as the Dbacks' No. 30 prospect by MLB Pipeline.

CAREER HIGHLIGHTS

- Began the 2022 season on the injured list (lumbar impingement) and was activated on May 4...combined to hit .269 (103-for-383)/.352 OBP with 16 doubles, 1 triple, 12 homers and 49 RBI over 104 games with High-A Hillsboro and Double-A Amarillo.
- Started in 33 games at third base, 24 at first, 22 in right field, 12 in left and 9 at DH.
- In his first full season at High-A in 2021, hit .242 (73-for-302)/.322 OPS with 15 doubles, 10 homers and 48 RBI in 83 games.

MISC./PERSONAL

- Selected by the D-backs in the third round of the 2019 First-Year Player draft out of Georgia Tech.
- Originally selected by the Indians in the 39th round of the 2015 First-Year Player draft but did not sign.
- Underwent Tommy John surgery in 2017 as a sophomore at Georgia Tech.





DOB
JAN. 26, 1992 (32)
LA HABRA, CALIF.
SCHOOL
CHINO HILLS H.S.
UNIVERSITY OF OREGON
CAL POLY POMONA UNIVERSITY

2023 REVIEW

- In 14 games with the Twins, hit .179 (5-for-28) with 1 double, 2 homers and 4 RBI over 3 stints.
- Was a non-roster invitee to Spring Training for the third consecutive season.
- Appeared in 8 games in right field, 4 in left and 2 at designated hitter.
- Designated for assignment in June then outrighted to Triple-A St. Paul.
- Spent most of the season with St. Paul and batted .242 (72-for-298) with 18 doubles, 1 triple, 14 homers and 65 RBI in 79 games.

CAREER HIGHLIGHTS

- In 2022 with the Twins, hit .233 (35-for-150) with 3 doubles, 9 homers and 18 RBI in 66 games...set career marks in major offensive categories, including games, hits, homers and RBI.
- Recorded a pair of 2-homer games in 2022...the first of his career on April 30 @ Rays, then June 3 @ Blue Jays.
- Made his lone Opening Day roster in 2021 with Minnesota and batted .232 (23-for-99) with 8 doubles, 5 homers and 10 RBI in 36 games.
- Played 5 seasons in the Majors with the Dodgers (2019), Phillies (2020) and Twins (2021-23), hitting a career .225 (78-for-347) with 17 doubles, 19 homers and 41 RBI over 158 games.

- · Signed by the D-backs in Februaty to a Minor League free agent contract with an invite to Spring Training.
- Selected by the Dodgers in the 28th round of the 2015 First-Year Player Draft out of Cal Poly Pomona University.

DRGANIZATION



JOSH GREEN				
@ @joshtg22				
H/W:	B/T:	MLB SERVICE	SIGNED THRU	
6-3 / 211 R / R 0.000 2024				

DOB AUG. 31, 1995 (28) BATON ROUGE, LA.
SCHOOL PARKVIEW BAPTIST H.S. SOUTHEASTERN LOUISIANA UNIVERSITY

2023 REVIEW

- Began the season with Double-A Amarillo and went 1-0 with 5 saves, a 2.05 ERA (7 ER in 30.2 IP) and 0.91 WHIP in 21 games...placed on the injured list from May 9-June 1 (right elbow inflammation).
- Recorded a season-high 12 straight scoreless games (15.1 IP) from June 3-July 8...went 1-0 with 5 saves, a 0.78 WHIP
 and 13 strikeouts in the span.
- Promoted to Triple-A Reno on July 13 and went 6-1 with a 6.75 ERA (26 ER in 34.2 IP) in 18 games.
- Played his first season in the Mexican Winter League with Jalisco...went 2-1 with 11 saves, a 0.93 ERA (3 ER in 29.0 IP), 0.93 WHIP and 30 strikeouts in 28 games.

CAREER HIGHLIGHTS

- Went a combined 1-3 with a 7.02 ERA (46 ER in 59.0 IP) in 38 games between Double-A Amarilo and Triple-A Reno.
- In his first season with Reno in 2021, went 8-4 with a 7.34 ERA (81 ER in 99.1 IP) in 26 games (15 starts).
- In his 15 starts for Reno, went 6-4 with a 6.99 ERA (59 ER in 76.0 IP).
- Combined to go 11-5 with a 2.71 ERA (38 ER in 126.1 IP) and 1.19 WHIP in 22 starts between High-A Visalia and Double-A Jackson in 2019.

MISC./PERSONAL

- Selected by D-backs in the 14th round of the 2018 First-Year Player draft out of Southeastern Louisiana University.
- Attended Southeastern Louisiana from 2015-18.



2023 REVIEW

- Hit .242 (81-for-335) with 17 doubles, 17 home runs, 70 RBI and 41 walks in 99 games with Triple-A Worcester.
- Played for Barranquilla of the Colombian Winter League and hit .231 (6-for-26) with 1 double and 2 RBI in 6 games before being selected to play in the Dominican Winter League.
- Appeared in 18 games with Cibao in the LIDOM and hit .232 (13-for-56) with 2 doubles, 3 RBI and 7 walks.

CAREER HIGHLIGHTS

- Batted .261 (107-for-410) with 27 doubles, 17 homers and 63 RBI in 105 games with Triple-A Worcester in 2022.
- In 2021, combined to hit .284 (103-for-363) with 29 doubles, 1 triple, 16 home runs, 58 RBI and 12 walks in 99 games between Double-A Portland and Worcester.
- Played 2 seasons in the Fall League, hitting .357 (5-for-14) in 4 games with Peoria in 2018 and .359 (14-for-39) in 11 games with Salt River in 2019.

MISC./PERSONAL

Signed by the Rays as a non-drafted free agent on Aug. 9, 2014.





BRANDON HUGHES					
X @Brando_Hugs					
H/W: B/T: MLB SERVICE SIGNED THRU 6-2 / 225 S / L 1.141 2024					

DOB
DECEMBER 1, 1995 (28)
ROYAL OAK, MICH.
SCHOOL
STEVENSON H.S.
MICHIGAN STATE

2023 REVIEW

- Limited to 17 games with the Cubs due to left knee surgery on June 28...went 0-3 with a 7.24 ERA (11 ER in 13.2 IP), 17 strikeouts and an 11.20 K/9.0 IP.
- Combined to go 2-0 with a 9.00 ERA (11 ER in 11.0 IP) over 11 games in 2 rehab stints with Triple-A lowa.

CAREER HIGHLIGHTS

- In 2022, went 2-3 with 8 saves, a 3.12 ERA (20 ER in 57.2 IP) and 68 strikeouts over 57 games in his first Major League stint with the Cubs.
- Made his Major League debut on May 17 vs. Pirates (0 ER in 1.2 IP, 5 K).
- Transitioned to a pitcher from an outfielder in 2018....spent the first two seasons of his professional career (2017-18) as an outfielder, batting .241 (127-for-528) with 26 doubles, 1 triple, 5 home runs, 51 RBI, 46 walks and 28 stolen bases in 151 games.
- Selected by the Cubs in the 16th round of the 2017 First-Year Player Draft out of Michigan State University.

MISC./PERSONAL

- Attended Michigan State from 2015-2017.
- As a junior, led the Big Ten and set a school record with 30 stolen bases



DOB
SEPTEMBER 18, 1997 (26)
SALINE, MICH.
SCHOOL
UNIVERSITY OF MICHIGAN
WALTERS STATE COMMUNITY COLLEGE

2023 REVIEW

- Went 7-4 with a 4.77 ERA (32 ER in 60.1 IP) and 70 strikeouts in 51 games with Triple-A Louisville.
- Earned the save in his Major League Debut on June 12 @ Royals.
- Became the only Reds pitcher since 1969, when the save became an official statistic, to record a save in his Major League debut.
- Was 1 of 5 pitchers in the Majors to record a save in their Major League debut, joining Rays Braden Bristo (April 13 vs. Red Sox), Twins Brent Headrick (April 19 @ Red Sox), Giants Keaton Winn (June 13 vs. Cardinals and Rays Jacob Lopez (Aug. 14 vs. Giants).
- Designated for assignment on July 6 and was outrighted to Louisville.
- Elected free agency on Nov. 6.

CAREER HIGHLIGHTS

- Combined to go 5-5 with with 10 saves, a 3.65 ERA (23 ER in 56.2 IP) and 88 strikeouts in 52 games between Double-A Chattanooga and Triple-A Louisville in 2022.
- Owned an 11-game scoreless streak (12.0 IP) from Aug. 27-Sept. 20, 2022.
- Selected by the Reds in the 13th round of the 2017 First-Year Player Draft.

- Attended the University of Michigan as a freshman in 2016...transferred to Walters State Community College for 1 season.
- Father, Rick, played in the Braves organization from 1990-1992.

EXECUTIVES



	@yulin_7_12				
H/W:	B/T:	MLB SERVICE	SIGNED THRU		
5-11 / 160	L/L	0.000	2024		



DOB JULY 12, 2003 (20)

2024 RANKINGS

Entered the season rated as the D-backs' No. 4 prospect by MLB Pipeline.

2023 REVIEW

- Combined to go 6-5 with a 3.86 ERA (52 ER in 121.1 IP) and 140 strikeouts in 24 games between High-A Hillsboro and Double-A Amarillo
- Tossed a career-high 13 strikeouts on June 3 @ Everett, matching the franchise record set by Jamison Hill on July 29, 2022 @ Eugene.
- Promoted to Amarillo on July 13, after going 1-3 with a 3.43 ERA (23 ER in 60.1 IP) and 76 strikeouts in in 13 games with the Hops...went 5-2 with a 4.28 ERA (29 ER in 61.0 IP) in 11 games with the Sodpoodles.
- Named the D-backs minor league Pitcher-of-the-Month for July, after going 0-1 with a 1.29 ERA (3 ER in 21.0 IP), .194 opponent average (14-for-72), 9 walks and 31 strikeouts (13.29 strikeouts per 9.0 innings) in 4 starts with the Hops.
- Ranked as the D-backs' No. 4 prospect by MLB Pipeline in 2023.

CAREER HIGHLIGHTS

- Combined to go 2-2 with a 2.72 ERA (17 ER in 56.1 IP) with 91 strikeouts in 14 games between the ACL D-backs and Low-A Visalia in 2022.
- Signed by the D-backs as a non-drafted free agent on Dec. 15, 2021.

MISC./PERSONAL

Played for Chinese Taipei at the WBSC U-23 Baseball World Cup in 2021... started 2 games vs. Cuba and Venezuela and struck out 14 over 8.2 innings.





JANUARY 24, 2000 (24)
EL PASO, TEXAS
SCHOOL
CORONADO H.S.
UNIVERSITY OF TEXAS AT AUSTIN

2024 RANKINGS

Entered the season rated as the D-backs' No. 8 prospect by MLB Pipeline.

2023 REVIEW

- Hit .272 (103-for-379) with 22 doubles, 2 triples, 30 home runs, 76 RBI and 31 walks between High-A Hillsboro and Double-A Amarillo...his 30 homers led all D-backs farmhands and ranked in top 10 in the Minors.
- Named Northwest League Player of the Week on June 25 after becoming the first Hops player to hit for the cyle at Ron Tonkin Field on June 23 @ Everett.
- Promoted to Amarillo on July 13 and hit 4 home runs over his first 3 Double-A games...in 38 games with the Sod Poodles, batted .275 (42-for-153) with 5 doubles, 1 triple, 12 home runs, 33 RBI and 10 walks.
- Placed on the 7-day injured list from Sept. 6-29 with a strained left achilles tendon.
- Played for Salt River of the Arizona Fall League, batting .229 (19-for-83) in 21 games.
- Ranked as the D-backs' No. 7 prospect by MLB Pipleline.

CAREER HIGHLIGHTS

- Hit .207 (18-for-87) with 3 doubles, 1 triple, 3 home runs, 8 RBI and 10 walks in 25 games with Low-A Visalia.
- Was originally drafted by the Marlins as a sixteenth round selection in 2021 but did not sign.
- Signed by the D-backs as second-round selection in the 2022 First Year Player Draft out of Texas.

- Attended the University of Texas from 2021-2022.
- 2022 Golden Spikes Award winner after hitting .387 (96-for-248)/.863 SLG. with 18 doubles, 2 triples, 32 homers, 94 RBI and 52 walks over 67 games...became the first Longhorn in program history to win the award.
- Played 2 seasons at Odessa College from 2019-2020.
- Named the Dick Howser Tropher winner and awarded Natinal Player of the Year by *Baseball America*, D1 Baseball, Collegiate Baseball, ABCA and Perfect Game.







2023 REVIEW

- Appeared in 42 games with Double-A Amarillo, going 2-3 with 9 saves, a 4.28 ERA (29 ER in 61.0 IP) and 56 strikeouts.
- Placed on the 7-day injured list from June 13-29 with right shoulder inflammation.
- Pitched for Salt River in the Arizona Fall League, going 1-1 with a 3.12 ERA (3 ER in 8.2 IP) in 9 games.

CAREER HIGHLIGHTS

- Split the 2022 season between Low-A Visalia and High-A Hillsboro, going 0-3 with 13 saves, a 2.95 ERA (13 ER in 39.2 IP) and 71 strikeouts...in 10 games with the Rawhide, went 0-0 with 4 saves, a 2.03 ERA (3 ER in 13.1 IP) and 28 strikeouts.
- Promoted to Hillsboro on June 6 and, in 24 games with the Hops, went 0-3 with 9 saves, a 3.42 ERA (10 ER in 26.1 IP) and 43 strikeouts.
- Placed on the 7-day injured list from May 11-24, 2022 with a pelvis contusion.
- Signed by the D-backs as a non-drafted free agent on Dec. 14, 2021.

MISC./PERSONAL

Appeared in 9 games for Gigantes Del Cibao of the Dominican Winter League in 2022.



2023 REVIEW

- Appeared in 22 games with Triple-A Leigh Valley, going 0-2 with a 6.75 ERA (19 ER in 25.1 IP).
- Played 9 games for Leones Del Caracas of the Venezuelan Professional Baseball League.

CAREER HIGHLIGHTS

- Made his Major League Debut on May 9, 2022 @ Seattle (0 ER in 2.0 IP, 3 K).
- Recorded his first save on May 13, 2022 @ Dodgers, becoming the youngest Phillies pitcher (22 years, 198 days) to earn a save since Fabio Castro (21 years, 250 days) on Sept. 27, 2006 at Nationals.
- In 2021, led all Phillies farmhands in strikeouts with 117.
 In 2021, ranked second in the Eastern League in strikeouts (110) and averaged 11.93 K/9.0 IP (83.0 IP).

MISC./PERSONAL

Signed by the Phillies as a non-drafted free agent on July 2, 2016.



KEVIN NEWMAN			
💥 @OfficialKBN 🔘 @kevinnewman28			
H/W:	SIGNED THRU		
6-1 / 193	R/R	5.046	2024



2023 REVIEW

- In 74 games with the Reds, batted .253 (57-for-225) with 16 doubles, 3 homers, 28 RBI, 17 walks and 8 stolen bases.
- From April 30-May 21, did not record a strikeout in 42 consecutive plate appearances...it was the longest active streak in the Major Leagues when snapped on May 21 vs. Yankees and the longest by a Reds batter since José Peraza went 49 straight plate appearances without a strikeout from May 6-27, 2019.
- Was put on the 10-day injured list (strained left oblique) on Aug. 16 and designated for assignment on Sept. 25... was released on Sept. 27.
- Signed as a Minor League free agent by the D-backs on Dec. 31.

CAREER HIGHLIGHTS

- In 2022, was the Pirates Opening Day starting shortstop for a third straight season...missed most of the first half of the season (April 17-July 7) due to a strained left groin.
- Recorded 3 hits and 3 runs scored in his 400th Major League game on Aug. 18, 2022 vs. Red Sox.
- Posted a .993 fielding percentage in 2021 with the Pirates, the second-best ever by a National League shortstop (Rey Ordoñez/NYM, .994 in 1999) and the highest in baseball by a player at that position since Orioles Mike Bordick established the Major League record in 2002 (.998...finished as a Gold Glove finalist at shortstop.
- In 2021, became the first Pirates shortstop to lead the National League in fielding percentage since Jay Bell in 1996 (.986...didn't commit an error until July 6...that 76-game errorless streak was the longest ever by a Pirates shortstop in a single season and the second-longest streak to open a season by any shortstop in Major League history (Cleveland's Omar Vizquel, 89g in 1989).
- Had a 19-game hitting streak from June 7-29, 2019, which tied for the second-longest in the Majors, behind Wilson Ramos/NYM (26 games) and a club record for the longest by a rookie player (since 1900).
- On May 28, 2019 @ Reds, became the eighth Pirates batter to hit a grand slam for his first career home run.
- Hit for the cycle and had 5 hits on Aug. 7, 2018 vs. Lehigh Valley while with Triple-A Indianapolis.

MISC./PERSONAL

Attended the University of Arizona from 2013-15.

Selected by the Pirates in the first round (19th overall) of the 2015 First-Year Player Draft out of Arizona.



KONNOR PILKINGTON © @_kcpilk_ H/W: B/T: MLB SERVICE SIGNED THRU 6-3 / 235 L / L 0.083 2024

DOB
SEPTEMBER 12, 1997 (26)
PASCAGOULA, MISS.
SCHOOL
EAST CENTRAL H.S.
MISSISSIPPI STATE UNIVERSITY

2022 REVIEW

- Appeared in 1 game with Cleveland in April (0 ER in 2.0 IP).
- Traded to the D-backs for cash considerations and optioned to Triple-A Reno on May 1...designated for assignment on July 7 and outrighted to Reno on July 13.
- Placed on the 7-day injured list (thoracic spine inflammation) from Sept. 4-end of season.

CAREER HIGHLIGHTS

- Split the 2022 season between Triple-A Columbus and Cleveland...went 1-2 with a 3.88 ERA (25 ER in 58.0 IP) over 15 games (11 starts) in his first Major League stint.
- Made his Major League debut on April 15, 2022 vs. Giants (0 ER in 1.0 IP).
- Made his first MLB start on May 8, 2022 vs. Blue Jays (2 ER in 3.2 IP, 6 K).
- Earned his first Major League win on June 1, 2022 vs. Royals (0 ER in 5.0 IP, 8 K).
- Traded from the White Sox to the Guardians for Cesar Hernandez on July 29, 2021.
- Posted a breakout season between Double-A Akron and Triple-A Columbus in 2021, going 2-2 with a 1.62 ERA (11
 ER in 61.0 IP)in 15 games (14 starts) with 93 strikeouts and a 1.00 WHIP...season was delayed to start due to a right
 shoulder strain suffered in the offseason.
- Entered the 2019 season as the White Sox No. 20 prospect.

MISC./PERSONAL

Attended Mississippi State from 2016-17.

Signed by the White Sox as a third-round selection in the First Year Playe Draft.



AUSTIN PUPE					
	② @austinjpope18				
H/W: B/T: MLB SERVICE SIGNED THRU					
6-2 / 215 R / R 0.000 2024					



2023 REVIEW

- Went 6-0 with 4 saves, a 3.65 ERA (27 ER in 66.2 IP), 6 homers and 23 walks allowed and 84 strikeouts over 48 appearances between Double-A Amarillo and Triple-A Reno.
- Ranked among D-backs Minor League relievers in strikeouts (4th)...logged at least 1 strikeout in 40 of his 48 games.
- Participated in the Arizona Fall League with Salt River.

CAREER HIGHLIGHTS

- In 2022, made the transition to pitch primarily out of the bullpen)...went 4-2 with a 6.18 ERA (30 ER in 43.2 IP) and 47 strikeouts with Rookie-ACL D-backs, High-A Hillsboro and Double-A Amarillo.
- In 2021 during his first full season, went 1-10 with a 7.50 ERA (75 ER in 90.0 IP) with 102 strikeouts over 26 games (15 starts)...went 1-0 with a 2.54 ERA (8 ER in 28.1 IP) in 12 games (1 start) in August and September.
- In 2019, went 2-2 with a 2.53 ERA (9 ER in 32.0 IP) in his first professional stint with Rookie-advanced Missoula.

MISC./PERSONAL

- Selected by the Arizona Diamondbacks in the 15th round in the 2019 draft out of Fairfield University.
- Attended Fairfield University for 3 years (2017-19)...became the 18th Stag all-time chosen in the draft.



2024 RANKINGS

Entered the season rated as the D-backs' No. 30 prospect by MLB Pipeline.

2023 REVIEW

- Hit .278 (102-for-367)/.382 OBP/.523 SLG with 23 doubles, 8 triples, 17 homers, 66 RBI, 58 walks and 11 stolen bases with Double-A Amarillo.
- Ranked among Texas League leaders in triples (T-2nd), slugging pct. (3rd), extra-base hits (T-4th) and OPS (5th).
- Appeared in 42 games in left field, 30 at catcher, 12 as designated hitter, 8 at first base and 6 in right.
- Collected a homer in 4 straight games from June 30-July 3.
- Participated in the Arizona Fall League with Salt River.

CAREER HIGHLIGHTS

- In 2022, hit .240 (101-for-420) with 26 doubles, 4 triples, 9 homers, 60 RBI, 62 walks and 17 stolen bases over 120 games between High-A Hillsboro and Double-A Amarillo.
- In 2021 with Low-A Visalia, hit .214 (24-for-112) with 4 doubles, 2 triples, 1 homer, 15 RBI and 18 walks over 34 games during his first professional season.

- Selected by the Arizona Diamondbacks in the fifth round in the 2021 draft out of North Carolina.
- Attended the University of North Carolina for 3 years (2019-21).
- Was named Florida Dairy Farmers Mr. Baseball and Herald Broward County Player of the Year in 2018
- Ranked as No. 6 catcher and No. 72 overall prospect in Florida by Perfect Game as a high school senior.

EXECUTIVES



KRISTIAN RUBINSUN					
	X @krobbie_242				
H/W: B/T: MLB SERVICE SIGNED THRI					
6-3 / 190 R / R 0.000 2024					



2024 RANKINGS

Entered the season rated as the D-backs' No. 16 prospect by MLB Pipeline.

2023 REVIEW

- Hit .283 (66-for-233)/.382 OBP/.532 SLG with 8 doubles, 4 triples, 14 homers, 42 RBI and 23 stolen bases across 4 levels (Rookie-ACL D-backs, Low-A Visalia, High-A Hillsboro, Double-A Amarillo).
- Collected a hit in 8 of his first 9 games of the season while with Low-A Visalia, including 4 multi-hit efforts.
- In his first stint above Single-A with Hillsboro and Amarillo, combined to hit .260 (13-for-50) with 1 double, 4 homers, 12 RBI and 2 stolen bases over 15 games.
- Was designated for assignment on Aug. 12 and outrighted.

CAREER HIGHLIGHTS

- Spent the 2021-22 seasons on the Restricted List.
- Ranked as a D-backs' Top 10 prospect in 3 straight seasons from 2019-21: Baseball America No. 6 in 2019, No. 3 in 2020 (74th overall) and No. 4 in 2021 (93rd overall); MLB.com No. 5 in 2019, No. 1 in 2020 (39th overall) and No. 2 in 2021 (55th overall).
- Cited by Baseball America as the D-backs' Best Athlete in 2019-20 and Best Power Hitter in 2021.
- In 2020, he participated in Arizona's Instructional League.
- In 2019, combined to hit .282 with 13 doubles, 2 triples, 14 homers, and 51 RBI in 69 games with Short-Season Hillsboro and Single-A Kane County.

MISC./PERSONAL

- Born and raised in Nassau, the capital of the Bahamas.
- Signed by the D-backs as a 16-year-old on July 2, 2017.
- Was scouted by Arizona for the first time at a Perfect Game tournament in Jupiter, Fla.
- Robinson and current Miami Marlins outfielder/former D-backs farmhand Jazz Chisholm (signed in 2015) trained at the same Bahamian baseball academy and were signed by Arizona scout Craig Shipley.



2023 REVIEW

Limited to just 3 Minor League rehab appearances due to a back injury and recovery from right shoulder surgery.

CAREER HIGHLIGHTS

- In 2022, spent entire season on Angels' injured list recovering from right capsule repair surgery (Oct. 14, 2021).
- In 2021, made the Angels' Opening Day roster and made his MLB debut on April 2 vs. White Sox (0 ER in 2.0 IP)... prior to his debut, he had not pitched above the High-A level)...went 2-1 with a 3.64 ERA (12 ER in 29.2 IP) over 15 games (2 starts)...was 0-1 with a 3.60 ERA (4 ER in 10.0 IP) in his 2 starts)...had 2 stints on the injured list (right shoulder inflammation) from May 6-June 2 and Aug-14-end of season.
- In 2020, was at the Angels Alternate Training Site in Long Beach, Calif.
- In 2019, was placed on injured list following his third start of year and missed remainder of season)...underwent surgery to repair a stress fracture in his back.
- In 2018, missed the entire season due to a stress reaction in his lower back.
- Was ranked by Baseball America among Angels' top 15 prospects each year from 2017-20.

- Selected by the Angels in the fourth round of the 2016 First-Year Player draft (June 17, 2016).
- Committed to play at Jacksonville University but elected to sign with Angels after high school.



	A.J. VUKOVICH				
ı	Full Name: Aaron Jeffrey Vukovich Ж @aj_vukovich				
ı	H/W:	B/T:	MLB SERVICE	SIGNED THRU	
ı	6-4 / 225	R/R	0.000	2024	



2023 RANKINGS

Entered the season rated as the D-backs' No. 14 prospect by MLB Pipeline.

2023 REVIEW

- Hit .263 (120-for-456) with 19 doubles, 5 triples, 24 home runs, 96 RBI, 46 walks and 20 stolen bases over 115 games with Double-A Amarillo.
- Played 60 games in center field, 26 games in left field, 15 games at third base, 7 games at first, 5 games in right field and 4 games as designated hitter.
- Batted .271 (102-for-376)/.342 OBP/.511 SLG with 21 homers and 82 RBI off righties.
- Collected his first career 3-homer game on July 3 vs. Tulsa with 7 RBI.
- Was named Texas League Player of the Week (Sept. 5-10) after hitting .429 (9-for-21) with a 2 home runs and 9 RBI.

CAREER HIGHLIGHTS

- In 2022, hit .276 (129-for-468) with 26 doubles, 2 triples, 17 home runs, 78 RBI and 36 stolen bases between High-A Hillsboro and Double-A Amarillo.
- In 2022, had 5 hitting streaks of 8+ games between the Hops and the Sod Poodles.

- Selected by the Arizona Diamondbacks in the fourth round in the 2020 draft out of East Troy High School.
- Was drafted as a third baseman but transitioned more to the outfield beginning in 2023.
- Committed to play baseball at the University of Louisville before getting drafted by the D-backs in 2020.
- Was a basketball standout @ East Troy High School (Wis.)...as a senior, he topped 2,000 career points, becoming the 38th Wisconsin high school boys basketball players to reach the feat...was a finalist for Wisconsin's Mr. Basketball award.

COACHES

& STAFI

HONOR ROLL

NATIONAL AWARDS NI CY YOUNG AWARD (5)

ML UI	TOUNG AWARD (
1999	Randy Johnson
2000	Randy Johnson
2001	Randy Johnson
2002	Randy Johnson
2006	Brandon Webb

BBWAA NL ROOKIE OF THE YEAR (1)

2023 Corbin Carroll

BBWAA NL MANAGER OF THE YEAR (3)

2007 Bob Melvin 2011 Kirk Gibson Torey Lovullo 2017

HANK AARON AWARD (1)

2013 Paul Goldschmidt

RAWLINGS GOLD GLOVE AWARD (20)

1999	Steve Finley, OF
2000	Steve Finley, OF
2006	Orlando Hudson, 2E
2007	Orlando Hudson, 2E
2011	Gerardo Parra CE

Paul Goldschmidt, 1B Gerardo Parra, RF

2015 Paul Goldschmidt, 1B A.J. Pollock, CF

2016 Zack Greinke, P 2017 Paul Goldschmidt, 1B Zack Greinke, P

2018 Nick Ahmed, SS Zack Greinke, P 2019 Nick Ahmed, SS Zack Greinke, P

David Peralta, LF 2022 Christian Walker, 1B

2023 Christian Walker, 1B Gabriel Moreno, C

INHISVILLE STRICGER

SILVER SLUGGER AWARD (11) Luis Gonzalez, OF

2007 Micah Owings, RHP Justin Upton, OF Daniel Hudson, P

2012 Aaron Hill, 2B 2013 Paul Goldschmidt, 1B Paul Goldschmidt, 1B 2015 Paul Goldschmidt, 1B 2017

2018 Paul Goldschmidt, 1B David Peralta, OF 2019 Zack Greinke, P

MIR WILSON

DEFENSIVE TEAM OF THE YEAR

2015 Arizona Diamondbacks 2018 Arizona Diamondbacks

NI WILSON

DEFENSIVE TEAM OF THE YEAR

2013 Arizona Diamondbacks

NL WILSON

DEFENSIVE PLAYER OF THE YEAR (6) 2013 Gerardo Parra, RF 2015 Paul Goldschmidt, 1B

2016 Zack Greinke, P Zack Greinke, P 2018 2019 Zack Greinke, P David Peralta, LF

LOU BROCK AWARD [NL STOLEN BASE CHAMP] (1)

1999 Tony Womack

NL ROLAIDS RELIEF AWARD (1)

2007 José Valverde

NLCS MOST VALUABLE PLAYER (2)

2001 Craig Counsell 2023 Ketel Marte

WORLD SERIES

MOST VALUABLE PLAYER (2) 2001 Randy Johnson **Curt Schilling**

TOPPS MAJOR LEAGUE ROOKIE

ALL-STAR TEAM (3) 2003 Brandon Webb

Chad Tracy 2004 2007 Chris Young

SPORTS ILLUSTRATED SPORTSMEN OF THE YEAR (2)

2001 Randy Johnson **Curt Schilling**

THE SPORTING NEWS SPORTSMAN OF THE YEAR (1)

2001 Curt Schilling

THE SPORTING NEWS

NL ROOKIE OF THE YEAR (1)

2023 Corbin Carroll

THE SPORTING NEWS NL MANAGER OF THE YEAR (1)

2007 Bob Melvin

THE SPORTING NEWS NL PITCHER OF THE YEAR (2)

2001 Curt Schilling 2002 Curt Schilling

THE SPORTING NEWS NL RELIEVER OF THE YEAR (1) 2007 José Valverde

THE SPORTING NEWS NI ALL-STAR TFAM (11)

2001 Luis Gonzalez, OF Randy Johnson, LHP Curt Schilling, RHP

Randy Johnson*, LHP 2002 Curt Schilling, RHP

Mark Reynolds, 3B 2009 2011 Justin Upton, OF 2013 Paul Goldschmidt, 1B 2015 Paul Goldschmidt, 1B

A.J. Pollock, OF Ketel Marte, 2B

2014

MIRPA OUTSTANDING ROOKIF (1)

2023 Corbin Carroll

MLBPA OUTSTANDING PITCHER (3)

2000 Randy Johnson 2001 Curt Schilling 2002 Curt Schilling

BASEBALL AMERICA ROOKIE OF THE YEAR (2)

2003 Brandon Webb 2023 Corbin Carroll

BRANCH RICKEY AWARD (3)

2000 Todd Stottlemyre 2001 Curt Schilling 2005 Luis Gonzalez

JIM "CATFISH" HUNTER AWARD (1)

2001 Curt Schilling

THE HUTCH AWARD (1)

2001 Curt Schilling

ROBERTO CLEMENTE AWARD (1)

2001 Curt Schilling

OKLAHOMA SPORTS MUSEUM WARREN SPAHN AWARD (4) Randy Johnson 1999

Randy Johnson 2001 Randý Johnson 2002 Randy Johnson

NEGRO LEAGUES MUSEUM LEROY "SATCHEL" PAIGE LEGACY AWARD (3)

2000 Randy Johnson 2001 Randy Johnson 2002 Randy Johnson

NEGRO LEAGUES MUSEUM C.I. TAYLOR LEGACY AWARD (2)

2007 Bob Melvin 2011 Kirk Gibson

NOTABLE ACHIEVEMENTS

2002 Randy Johnson Triple Crown: Pitching

NATIONAL LEAGUE MONTHLY AND WEEKLY AWARDS

INAL	IUNAL LL	AGUL MUNTILLI A
NL PIT	CHER OF	THE MONTH
1999	July	Randy Johnson
2000	April	Randy Johnson
2001	May	Curt Schilling
2002	April	Randy Johnson
	May	Curt Schilling
	July	Curt Schilling
	Sept.	Randy Johnson
2008	M/Ap.	Brandon Webb
	June	Dan Haren
2013	May	Patrick Corbin
2018	July	Zack Greinke
2022	July	Merrill Kelly
	Aug.	Zac Gallen
NL PL	AYER OF '	THE MONTH

2001	April	Luis Gonzalez
	June	Luis Gonzalez
2009	May	Justin Upton
2010	April	Kelly Johnson
2013	Aug.	Martín Prado
2017	Sept.	J.D. Martínez

Matt Williams

1999 April

NL PLAYER OF THE MONTH (CONT.) 2018 April A.J. Pollock lune Paul Goldschmidt

NI ROOKIE OF THE MONTH

Лау	Gerardo Parra
ug.	Daniel Hudson
pril	Wade Miley
pril	Chris Owings
	May lug. lpril

NL PLAYER OF THE WEEK 1999 4/12-18 Jay Bell 4/19-25 5/24 20

2

2 2

	3/24-30	Randy Johnson
	5/31-6/6	Steve Finley
	8/16-22	Randy Johnson
2000	4/3-9	Randy Johnson
	6/5-11	Luis Gonzalez
	7/24-30	Luis Gonzalez
2001	4/16-22	Reggie Sanders
	5/7-13	Randy Johnson
	5/21-27	Curt Schilling
	6/18-24	Luis Gonzalez

Matt Williams

Pandy Johnson

NL PLAYER OF THE WEEK (CONT.) 7/30-8/5 Curt Schilling 7/11-14 Byung-Hyun Kim

	8/5-11	Randy Johnson
2003	6/16-22	José Valverde
2004	4/19-25	Danny Bautista
	5/17-23	Randy Johnson
	5/31-6/6	Luis Gonzalez
2005	4/25-5/1	Javier Vázquez
2006	7/31-8/6	Orlando Hudsor
2007	5/13-19	José Valverde
	7/30-8/5	Brandon Webb
2008	4/14-20	Conor Jackson
	7/21-27	Conor Jackson
2009	6/8-14	Mark Reynolds

8/3-9 Mark Reynolds 4/19-25 Mark Reynolds 2010 6/21-27 Edwin Jackson 2011 5/16-22 Daniel Hudson 6/13-19 Justin Upton

7/18-24 Justin Unton 2012 6/4-10 Jason Kuhel 5/12-18 A.J. Pollock

	5/26-6/1	A.J. Pollock
2015	4/27-5/3	Paul Goldschmid
	8/17-23	A.J. Pollock
2016	7/15-17	Jake Lamb
	8/15-21	Robbie Ray
	9/12-18	Brandon Drury
2017	5/15-21	Jake Lamb
	9/4-10	J.D. Martínez
	9/11-17	J.D. Martínez
2010	4/1/ 22	Datailele Caulain

4/16-22 Patrick Corbin 2018 4/30-5/6 A.J. Pollock 6/4-10 Paul Goldschmidt 2019 4/22-28 Eduardo Escobar 8/12-18 Nick Ahmed Ketel Marte 9/2-8 2020 9/14-20 Kole Calhoun 4/19-25 Madison Bumgarner 2021 9/14-20 Tyler Gilbert 2022 7/25-31 Merrill Kelly

8/29-9/4 Zac Gallen 2023 4/10-16 Zac Gallen 6/5-11 Corbin Carroll

_					
	ARIZO	NA DIAMONDBACKS AWARDS			
	YEAR	ROBERTO CLEMENTE	MARVIN MILLER	HANK AARON	HEART & HUSTLE
	1998	Matt Williams	_	_	_
	1999	_	_	_	_
	2000	Luis Gonzalez	Luis Gonzalez	_	_
	2001	Curt Schilling (WINNER)	Luis Gonzalez	_	_
	2002	Randy Johnson	Luis Gonzalez	_	_
	2003	Luis Gonzalez	Miguel Batista	_	_
	2004	Matt Mantei	Randy Johnson	_	_
	2005	Shawn Green	Tony Clark	_	_
Ц	2006	Tony Clark	Tony Clark	Chad Tracy	Craig Counsell
	2007	Orlando Hudson	Tony Clark	Eric Byrnes	Conor Jackson
٦	2008	Brandon Webb	Doug Davis	Conor Jackson	Stephen Drew
	2009	Eric Byrnes	Dan Haren	Justin Upton	Mark Reynolds
	2010	Justin Upton	Brandon Webb	Chris Young	Chris Young
	2011	Joe Saunders	Joe Saunders	Justin Upton	Ryan Roberts
	2012	Willie Bloomquist	Brad Ziegler	Aaron Hill	Willie Bloomquist
	2013	Aaron Hill	Brad Ziegler	Paul Goldschmidt (WINNER)	Gerardo Parra
	2014	Paul Goldschmidt	Paul Goldschmidt	Paul Goldschmidt	Paul Goldschmidt
	2015	Paul Goldschmidt	Brad Ziegler	Paul Goldschmidt	Paul Goldschmidt
	2016	Paul Goldschmidt	Paul Goldschmidt	Jake Lamb	Paul Goldschmidt
	2017	Paul Goldschmidt	David Peralta	Paul Goldschmidt	Paul Goldschmidt
	2018	Paul Goldschmidt	Paul Goldschmidt	Paul Goldschmidt	Paul Goldschmidt
_	2019	Eduardo Escobar	Eduardo Escobar	Ketel Marte	Eduardo Escobar
	2020	Eduardo Escobar	_	Kole Calhoun	_
٦	2021	David Peralta	_	_	Eduardo Escobar
	2022	Josh Rojas	_	_	Daulton Varsho
	2023	Nick Ahmed	_	Corbin Carroll	Corbin Carroll
	ARIZO	NA CHAPTER OF THE BBWAA AWARD	S		
	YEAR	PLAYER OF THE YEAR	PITCHER OF THE YEAR	ROOKIE OF THE YEAR	GOOD GUY AWARD
- 1		D 144 1			

ARIZO	NA CHAPTER OF THE BBWAA AWARD	S		
YEAR	PLAYER OF THE YEAR	PITCHER OF THE YEAR	ROOKIE OF THE YEAR	GOOD GUY AW
1998	Devon White	Gregg Olson	Travis Lee	Brian Anderson
1999	Matt Williams	Randy Johnson	Erubiel Durazo	Luis Gonzalez
2000	Steve Finley, Luis Gonzalez	Randy Johnson	Vicente Padilla	Luis Gonzalez
2001	Luis Gonzalez	Randy Johnson, Curt Schilling	Bret Prinz	Mark Grace
2002	Steve Finley	Randy Johnson	Mike Koplove	Mark Grace
2003	Luis Gonzalez	Brandon Webb	Brandon Webb	Mark Grace
2004	Randy Johnson	Randy Johnson	Chad Tracy	Mike Koplove
2005	Tony Clark	Brandon Webb	Brad Halsey	Tony Clark
2006	Orlando Hudson	Brandon Webb	Conor Jackson	Luis Gonzalez
2007	Eric Byrnes	Brandon Webb	Chris Young	Tony Clark
2008	Stephen Drew	Brandon Webb	Max Scherzer	Conor Jackson
2009	Mark Reynolds	Dan Haren	Gerardo Parra	Miguel Montero
2010	Chris Young	lan Kennedy	Daniel Hudson	Mark Reynolds
2011	Justin Upton	lan Kennedy	Josh Collmenter	Miguel Montero
2012	Aaron Hill	Wade Miley	Wade Miley	Chris Young
2013	Paul Goldschmidt	Patrick Corbin	A.J. Pollock	Miguel Montero
2014	Paul Goldschmidt	Josh Collmenter	David Peralta	Cody Ross
2015	Paul Goldschmidt	Brad Ziegler	Nick Ahmed	Chase Anderson
2016	Jean Segura	Zack Greinke	Brandon Drury	Daniel Hudson
2017	Paul Goldschmidt	Zack Greinke	Jimmie Sherfy	Archie Bradley
2018	Paul Goldschmidt	Patrick Corbin	Yoshihisa Hirano	Daniel Descalso
2019	Ketel Marte	Robbie Ray	Christian Walker	Alex Avila
2020	Kole Calhoun	Zac Gallen	Riley Smith	Stephen Vogt
2021	Ketel Marte	Merrill Kelly	Pavin Smith	David Peralta
2022	Christian Walker	Zac Gallen	Jake McCarthy	Carson Kelly
2023	Corbin Carroll	Zac Gallen	Corbin Carroll	Christian Walker

LUIS GONZALEZ AWARD

In 2015, the Luis Gonzalez Award was created, which will be given annually to the D-backs player who best exemplifies the talents, spirit and heart of the D-backs legend both on and off the field, as voted by his teammates, coaches and clubhouse staff.

One of the most popular figures in Arizona Diamondbacks history because of the way he interacted with fans and his game-winning single in Game 7 of the 2001 World Series to give the organization its first World Championship, Gonzalez became the first former player to have his number retired by the D-backs during a pre-game ceremony in 2010.

Luis Gonzalez Award Winners

2015 - Paul Goldschmidt2018 - Paul Goldschmidt2021 - David Peralta2016 - Chris Owings2019 - Eduardo Escobar2022 - Daulton Varsho2017 - Paul Goldschmidt2020 - Eduardo Escobar2023 - Corbin Carroll

D-BACKS 10TH	I ANNIVERSARY TEAM	
	As announced on Ap	oril 12, 2008:
	MANAGER:	Bob Brenly
	CATCHER:	Damian Miller
	FIRST BASE:	Mark Grace
	SECOND BASE:	Craig Counsell
	SHORTSTOP	Tony Womack
	THIRD BASE:	Matt Williams
	OUTFIELD:	Luis Gonzalez
		Steve Finley
		Eric Byrnes
	LEFT-HANDED STARTER:	Randy Johnson
	RIGHT-HANDED STARTER:	Brandon Webb
	CLOSER: OTH ANNIVER	José Valverde



CF

2B LF 1B

RF C

DH

3B

SS

LHP

DH

2B

LF

1B 3B SS CF C RF

2023 @ DODGERS

DATE	OPPONENT	W/L	SCORE	WINNING PITCHER	LOSING Pitcher	SAVE	DAILY ATT.	TOG
3/31/98	Colorado	Ĺ	2-9	Darryl Kile	Andy Benes	-	47,484	2:50
4/5/99	@ Los Angeles-NL	L	6-8 (11)	Jeff Shaw (R)	John Frascatore (R)	-	53,109	3:45
4/4/00	Philadelphia	W	6-4	Randy Johnson	Andy Ashby	Darren Holmes	44,298	2:24
4/3/01	@ Los Angeles-NL	W	3-2	Randy Johnson	José Antonio Nuñez (R)	Matt Mantei	22,927	3:14
4/1/02	San Diego	W	2-0	Randy Johnson	Kevin Jarvis	-	47,025	2:27
3/31/03	Los Angeles-NL	L	0-8	Hideo Nomo (CG)	Randy Johnson	-	47,356	2:51
4/6/04	Colorado	L	2-6	Shawn Estes	Randy Johnson	-	46,949	2:35
4/4/05	Chicago-NL	L	6-16	Glendon Rusch (R)	Javier Vázquez	-	45,749	3:16
4/3/06	@ Colorado	L	2-3 (11)	Mike DeJean (R)	Jason Grimsley (R)	-	47,278	3:08
4/2/07	@ Colorado	W	8-6	Juan Cruz (R)	LaTroy Hawkins (R)	José Valverde	48,169	3:18
3/31/08	@ Cincinnati	W	4-2	Brandon Webb	Aaron Harang	Brandon Lyon	42,498	2:36
4/6/09	Colorado	W	9-8	Tony Peña (R)	Jason Grilli (R)	Chad Qualls	48,799	2:58
4/5/10	San Diego	W	6-3	Dan Haren	Jon Garland	-	49,059	2:31
4/1/11	@ Colorado	W	7-6 (11)	Sam Demel (R)	Matt Reynolds (R)	J.J. Putz	49,374	4:04
4/6/12	San Francisco	W	5-4	lan Kennedy	Tim Lincecum	J.J. Putz	49,130	2:53
4/1/13	St. Louis	W	6-2	lan Kennedy	Adam Wainwright	-	48,023	2:46
3/22/14	Los Angeles-NL (AUS)	L	1-3	Clayton Kershaw	Wade Miley	Kenley Jansen	38,266	2:49
4/6/15	San Francisco	L	4-5	Madison Bumgarner	Josh Collmenter	Santiago Casilla	49,043	3:19
4/4/16	Colorado	L	5-10	Justin Miller (R)	Zack Greinke	-	48,165	4:11
4/2/17	San Francisco	W	6-5	Fernando Rodney (R)	Mark Melancon (R)	-	49,016	3:23
3/29/18	Colorado	W	8-2	Patrick Corbin	Jon Gray	-	48,703	3:36
3/28/19	@ Los Angeles-NL	L	5-12	Hyun-Jin Ryu	Zack Greinke	-	53,086	2:49
7/24/20	@ San Diego	L	2-7	Chris Paddack	Madison Bumgarner	-	N/A	3:05
4/1/21	@ San Diego	L	7-8	Emilio Pagan	Alex Young	Mark Melancon	10,350	3:26
4/7/22	vs. San Diego	W	4-2	Joe Mantiply	Robert Suarez	-	35, 508	3:18
3/30/23	@ Los Angeles-NL	L	2-8	Julio Urías	Zac Gallen	-	52,075	2:35

YEAR-BY-YEAR LINEUPS										
1998 VS. ROCKIES	S	2003 VS. DODGE	RS	2008 @ RED	-	2013 VS. CARD	INALS	2018 VS. ROC		2022 VS.
White	CF	Womack	SS	Young	CF	Parra	RF	Peralta	LF	Varsho
Bell	SS	Finley	CF	Hudson	2B	Prado	3B	Pollock	CF	Marte
Lee	1B	Spivey	2B	Byrnes	LF	Hill	2B	Goldschmidt	1B	Peralta
Williams	3B	Gonzalez	LF	Jackson	1B	Montero	C	Lamb	3B	Walker
Brede	LF	Bautista	RF	Snyder	C	Goldschmidt	1B	Marte	2B	Smith, P.
García	RF	Williams	3B	Reynolds	3B	Kubel	LF	Avila	C	Kelly, C.
Fábregas	C	Overbay	1B	Drew	SS	Pollock	CF	Ahmed	SS	Beer
Díaz	2B	Moeller	C	Upton	RF	Pennington	SS	Dyson	RF	Ellis
Benes R	RHP	Johnson	LHP	Webb	RHP	Kennedy	RHP	Corbin	LHP	Perdomo
1999 @ DODGERS		2004 VS. COLORA	nn	2009 VS. ROCK	(IEC	2014 VS. DOD	CEDS	2019 @ DODG	EDC	Bumgarner
	CF	Finley	CF	López	2B	Pollock	CF	Jones	RF	2023 @ D
Bell	2B	Alomar	2B	Young	CF	Hill	2B	Escobar	3B	Lewis
Lee	1B	Gonzalez	LF	Drew	SS	Goldschmidt	1B	Flores	2B	Marte
Williams	3B	Sexson	1B	Tracy	3B	Prado	3B	Peralta	LF	Gurriel Jr.
Gonzalez	LF	Cintrón	SS	Byrnes	RF	Trumbo	LF	Walker	1B	Walker
Gilkey	RF	Hillenbrand	3B	Clark	1B	Montero	C.	Marte	CF	Longoria
Batista	SS	Bautista	RF	Jackson	LF	Owings	SS	Ahmed	SS	Ahmed
Stinnett	C	Mayne	C	Snyder	C	Parra	RF	Murphy	C	Carroll
	.HP	Johnson	_	Webb	RHP	Miley	LHP	Greinke	RHP	Moreno
501115011		301113011		WEBB		wincy		Greinike		McCarthy
2000 VS. PHILLIES	S	2005 VS. CUBS	;	2010 VS. PADI	RES	2015 VS. GIA	NTS	2020 @ DODG	ERS	Gallen
Womack	SS	Counsell	2B	Jackson	LF	Pollock	CF	Marte, K.	2B	
Bell	2B	Clayton	SS	Drew	SS	Inciarte	LF	Peralta	LF	
Gonzalez	LF	Gonzalez	LF	Upton	RF	Goldschmidt	1B	Marte, S.	CF	
Durazo	1B	Glaus	3B	LaRoche	1B	Trumbo	RF	Escobar	3B	
Finley	CF	Green	RF	Reynolds	3B	Hill	3B	Walker	DH	
Lee	RF	Cruz, Jr.	CF	Montero	C	Owings	2B	Calhoun	RF	
Harris	3B	Tracy	1B	Young	CF	Gosewisch	C	Kelly	C	
Miller	C	Hill	C	Johnson	2B	Ahmed	SS	Lamb	1B	
Johnson L	_HP	Vázquez	RHP	Haren	RHP	Collmenter	RHP	Ahmed	SS	
								Bumgarner		
2001 @ DODGERS		2006 @ ROCKIE	-	2011 @ ROCK		2016 VS. ROC			LHP	
Womack	SS	Counsell	SS	Bloomquist	SS	Segura	2B	2021 @ PAD		
Grace	1B	Hudson	2B	Johnson	2B	Owings	CF	Rojas	SS	
Gonzalez	LF	Tracy	3B	Upton	RF	Goldschmidt	1B	Marte	CF	
Williams	3B	Gonzalez	LF	Young	CF	Castillo	C	Walker	1B	
Finley	CF	Jackson	1B	Miranda	1B	Peralta	RF	Peralta	LF	
Bautista	RF	Green	RF	Mora	3B	Tomás	LF	Cabrera	3B	
Bell	2B	Estrada	C	Montero	C	Lamb	3B	Escobar	2B	
Miller	C	Byrnes	CF	Parra	LF	Greinke	RHP	Smith	RF	
Johnson L	_HP	Webb	RHP	Kennedy	RHP	Ahmed	SS	Vogt	C	
2002 VS. PADRES	:	2007 @ ROCKIE	s	2012 VS. GIAN	ZTI	2017 VS. GIA	NTS	Bumgarner	Р	
Womack	SS	Drew	SS	Bloomquist	SS	Pollock	CF			
Bautista	RF	Byrnes	RF	Young	CF	Owings	SS			
Gonzalez	LF	Hudson	2B	Upton	RF	Goldschmidt	1B			
Grace	1B	Tracv	3B	Montero	C	Lamb	3B			
Miller	C	Hairston	LF	Goldschmidt	1B	Tomás	LF			
Finley	CF	Jackson	1B	Kubel	LF	Drury	2B			
Spivev	2B	Young	CF	Roberts	3B	Peralta	RF			
Counsell	3B	Snyder	C	Hill	2B	Mathis	C			
	.HP	Webb	RHP	Kennedy	RHP	Greinke	RHP			
505011 L	"				11111	o. cirinc	14111			

121

OPENING DAY HISTORY STARTS BY POSITION 1B LF CF RF 2B 3B SS Johnson (6) Montero (5) Goldschmidt (7) Marte, K. (4) Williams (4) Ahmed (6) Gonzalez (8) Finley (6) Bautista (4) Webb (4) Miller (3) Walker (4) Bell (3) Lamb (3) Drew (4) Peralta (5) Young (6) Upton (4) Hill (3) Tracy (3) Bumgarner (3) Snyder (3) Jackson (3) Womack (4) Jackson (2) Pollock (5) Smith (2) Grace (2) Hudson (3) Escobar (2) Bloomquist (2) Kubel (2) Marte, K. (2) Byrnes (2) Greinke (3) Kelly (2) Avila (1) Prado (2) Byrnes (1) Kennedy (3) Lee (2) Johnson (2) Owings (2) Tomás (2) Green (2) Benes (1) Castillo (1) Clark (1) Spivey (2) Reynolds (2) Batista (1) Brede (1) Cruz Jr. (1) Parra (2) Collmenter (1) Durazo (1) Cabrera (1) Bell (1) Marte, S. (1) Peralta (2) Estrada (1) Alomar (1) Byrnes (1) Lamb (1) Owings (1) Corbin (1) Counsell (1) Counsell (1) Cintrón (1) Hairston (1) Calhoun (1) Fábregas (1) Haren (1) Gosewisch (1) LaRoche (1) Díaz (1) Glaus (1) Clayton (1) Inciarte (1) White (1) Dyson (1) Miley (1) Hill (1) Miranda (1) Drury (1) Harris (1) Counsell (1) Parra (1) Varsho (1) García (1) Vázquez (1) Mathis (1) Escobar (1) Hill (1) Trumbo (1) Carroll (1) Gilkey (1) Overbay (1) Pennington (1) Gallen (1) Mayne (1) Sexson (1) Flores (1) Hillenbrand (1) Gurriel Jr. (1) Jones (1) Rojas (1) Moeller (1) Tracy (1) López (1) Mora (1) Perdomo (1) Lee (1) Murphy (1) Owings (1) Roberts (1) Trumbo (1)

	Stinnett (1) Vogt (1) Moreno (1)		Segura (1)	Ellis (1) Longoria (1)				McCarthy (1)
			ALL-STAR	GAME	HISTORY			
NATI	ONAL LEAGUE ALL-STARS							
1998	COLORADO ROCKIES	2005	DETROIT TIGERS	2015	CINCINNATI REDS		ALL-STAR APPE	ARANCES
	COORS FIELD		COMERICA PARK		GREAT AMERICAN BALL PARK	6 P	aul Goldschmid	t (3)
	OF Devon White		OF Luis Gonzalez		1B Paul Goldschmidt	5 L	uis Gonzalez (1)	
					CF A.J. Pollock		Randy Johnson (2	2)
1999		2006	PITTSBURGH PIRATES				Zack Greinke	
	FENWAY PARK		PNC PARK	2016			Brandon Webb	
	2B Jay Bell OF Luis Gonzalez		RHP Brandon Webb		PETCO PARK 1B Paul Goldschmidt		atrick Corbin Dan Haren	
	LHP Randy Johnson	2007	SAN FRANCISCO GIANT		IB Paul Goldschmidt		Miguel Montero	
	3B Matt Williams	2007	AT&T PARK	2017	MIAMI MARLINS		Curt Schilling (1)	
	3D Matt Williams		2B Orlando Hudson	2017	MARLINS PARK		ustin Upton	
2000	ATLANTA BRAVES		RHP José Valverde		1B Paul Goldschmidt		ay Bell (1)	
	TURNER FIELD		RHP Brandon Webb		RHP Zack Greinke		Corbin Carroll (1)	
	OF Steve Finley				3B Jake Lamb	Е	duardo Escobar	
	LHP Randy Johnson	2008	NEW YORK YANKEES		LHP Robbie Ray	S	teve Finley	
			YANKEE STADIUM				Zac Gallen (1)	
2001	SEATTLE MARINERS		RHP Dan Haren	2018	WASHINGTON NATIONALS		ourdes Gurriel J	
	SAFECO FIELD		RHP Brandon Webb		NATIONALS PARK		Orlando Hudson	
	OF Luis Gonzalez LHP Randy Johnson	2000	ST. LOUIS CARDINALS		LHP Patrick Corbin 1B Paul Goldschmidt+		Byung-Hyun Kim ake Lamb	
	RHP Curt Schilling	2009	BUSCH STADIUM		RHP Zack Greinke		oe Mantiply	
	Kilir Cult Scillilling		RHP Dan Haren		NIF Zack Gleifike		(etel Marte (1)	
2002	MILWAUKEE BREWERS		OF Justin Upton	2019	CLEVELAND INDIANS		Vade Miley	
	MILLER PARK				PROGRESSIVE FIELD		Damian Miller	
l	OF Luis Gonzalez	2010	LOS ANGELES ANGELS		RHP Zack Greinke	(Geraldo Perdomo	
	LHP Randy Johnson		ANGEL STADIUM		2B Ketel Marte	Α	A.J. Pollock	
	RHP Byung-Hyun Kim		OF Chris Young				Robbie Ray	
	C Damian Miller			2020	NO ALL-STAR GAME		unior Spivey	
	INF Junior Spivey	2011	ARIZONA DIAMONDBAC		001 00 400 000///50		osé Valverde	
	RHP Curt Schilling		CHASE FIELD	2021	COLORADO ROCKIES COORS FIELD	-	Devon White	
	MGR Bob Brenly Coaches		C Miguel Montero OF Justin Upton		3B Eduardo Escobar		Natt Williams (1) Chris Young	
	Chuck Kniffin		MGR Kirk Gibson		3B Eduardo Escobar		illis roung	
	Bob Melvin		Trainer Ken Crenshaw	2022	LOS ANGELES DODGERS	Starts	in parentheses.	
	Dwayne Murphy		Trainer Neir erensnam		DODGER STADIUM	Starts	paremeses.	
•	Eddie Rodríguez	2012	KANSAS CITY ROYALS		LHP Joe Mantiply		HOME RUN I	DERBY
	Glenn Sherlock		KAUFFMAN STADIUM			YEAR	R PLAYER	NOTES
	AL Honorary Captain		LHP Wade Miley*	2023	SEATTLE MARINERS		Luis Gonzalez	
	Robin Yount				T-MOBILE PARK	2010	Chris Young	8th place
2002	CHICAGO WHITE SOX	2013	NEW YORK METS CITI FIELD		OF Corbin Carroll* OF Lourdes Gurriel Jr.			
2003	U.S. CELLULAR FIELD		LHP Patrick Corbin		INF Geraldo Perdomo			
	OF Luis Gonzalez		1B Paul Goldschmidt		RHP Zac Gallen			
2004	HOHETON ACTROS	2014	MININECOTA TWING	DOLD	Voted to the starting lineur	1		

LHP Randy Johnson

MINNESOTA TWINS TARGET FIELD

1B Paul Goldschmidt C Miguel Montero

BOLD - Voted to the starting lineup + - Named to starting lineup as DH * - Rookie

122

PLAYERS

ATTENDANCE RECORDS

TOP ATTENDANCES AT HOME (YEAR)			
ATTENDANCE YEAR	ATTENDANCE YEAR	ATTENDANCE YEAR	ATTENDANCE YEAR
3,600,4121998	2,509,0582008	2,128,7992009	2,035,0162016
3,200,7252002	2,325,4232007	2,107,0872011	1,961,1822023
3,019,6541999	2,242,2552018	2,092,1192006	1,605,1992022
2,946,0972000	2,177,6172012	2,079,7992015	1,043,0102021
2,805,5422003	2,134,7902013	2,072,6132014	N/A2020
2,735,8212001	2,135,5102019	2,059,3312005	
2,519,5602004	2,133,9152017	2,057,1352010	

TOP ATTENDANCES AT HOME (GAME)					TOP ATTENDANCES ON ROAD (GAME)							
ATT.	DAY	DATE	OPP	NOTES	ATT.	DAY DATE		OPP	NOTES			
50,180	Saturday	Aug. 31, 2019	Dodgers	Liga Pacifico Day	61,674	Saturday	April 24, 1999	Padres				
49,826	Saturday	June 9, 2007	Red Sox		60,021	Monday	April 10, 2000	Padres	Home Opener			
49,548	Monday	April 9, 2007	Reds	Opening Day	59,103	Monday	April 8, 2002	Padres	Home Opener			
49,192	Monday	April 5, 2010	Padres	Opening Day	56,182	Tuesday	April 13, 2010	Dodgers	Home Opener			
49,130	Friday	April 6, 2012	Giants	Opening Day	55,868	Sunday	July 3, 2005	Dodgers				
49,112	Friday	July 4, 2008	Padres		55,816	Tuesday	July 4, 2006	Dodgers				
49,077	Friday	Sept. 23, 2011	Giants		55,239	Friday	Aug. 1, 2008	Dodgers				
49,056	Saturday	Aug. 30, 2008	Dodgers		55,038	Friday	July 4, 2003	Dodgers				
49,043	Monday	April 6, 2015	Giants	Opening Day	54,980	Saturday	July 20, 2002	Padres	l			
49,042	Monday	April 7, 2008	Dodgers	Opening Day	54,621	Thursday	Aug. 30, 2012	Dodgers				

STATISTICAL HISTORY

NOTES NL West Champions	MANAGER	SEASON HOME							
NL West Champions		ATTENDANCE	GA/GB	POS	PCT	TOTAL	AWAY	HOME	YEAR
NL West Champions	Buck Showalter	3,600,412	-33.0	5th	.401	65-97	31-50	34-47	1998
	Buck Showalter	3,019,654	+14.0	1st	.617	100-62	48-33	52-29	1999
	Buck Showalter	2,946,097	-12.0	3rd	.525	85-77	38-43	47-34	2000
NL West/NL/WS Champion:	Bob Brenly	2,735,821	+2.0	1st	.568	92-70	44-37	48-33	2001
NL West Champion	Bob Brenly	3,200,725	+2.5	1st	.605	98-64	43-38	55-26	2002
·	Bob Brenly	2,805,542	-16.5	3rd	.519	84-78	39-42	45-36	2003
	Bob Brenly/Al Pedrique	2,519,560	-42.0	5th	.315	51-111	22-59	29-52	2004
	Bob Melvin	2,059,331	-5.0	2nd	.475	77-85	41-40	36-45	2005
	Bob Melvin	2,092,119	-12.0	T-4th	.469	76-86	37-44	39-42	2006
NL West Champior	Bob Melvin	2,325,423	+0.5	1st	.556	90-72	40-41	50-31	2007
	Bob Melvin	2,509,058	-2.0	2nd	.506	82-80	34-47	48-33	2008
	Bob Melvin/A.J. Hinch	2,128,799	-25.0	5th	.432	70-92	34-47	36-45	2009
	A.J. Hinch/Kirk Gibson	2,057,135	-27.0	5th	.401	65-97	25-56	40-41	2010
NL West Champior	Kirk Gibson	2,107,087	+8.0	1st	.580	94-68	43-38	51-30	2011
	Kirk Gibson	2,177,617	-13.0	3rd	.500	81-81	40-41	41-40	2012
	Kirk Gibson	2,134,790	-11.0	2nd	.500	81-81	36-45	45-36	2013
	Kirk Gibson/Alan Trammell	2,072,613	-30.0	5th	.395	64-98	31-50	33-48	2014
	Chip Hale	2,079,799	-13.0	3rd	.488	79-83	40-41	39-42	2015
	Chip Hale	2,035,016	-22.0	4th	.426	69-93	36-45	33-48	2016
Wild Card Winne	Torey Lovullo	2,133,915	-11.0	2nd	.574	93-69	41-40	52-29	2017
	Torey Lovullo	2,242,255	-9.5	3rd	.506	82-80	42-39	40-41	2018
	Torey Lovullo	2,135,510	-21.0	2nd	.525	85-77	41-40	44-37	2019
	Torey Lovullo	N/A	-18.0	5th	.417	25-35	9-21	16-14	2020
	Torey Lovullo	1,043,010	-55.0	5th	.321	52-110	20-61	32-49	2021
	Torey Lovullo	1,605,199	-37.0	4th	.457	74-88	34-47	40-41	2022
NL Champior	Torey Lovullo	1,961,182	-16.0	2nd	.519	84-78 1998-2112	41-40	43-38	2023

D-BAC	KS OVERCOMING A 7-RUN DEFICIT (1)		OPPONENTS	OVERCOMING A 7-RUN DEFICIT (3)	
DATE	POINT OF DEFICIT	SCORE	DATE	POINT OF DEFICIT	SCOR
8/29/22 vs. PHI	7-0, mid 4th	13-7	7/9/09 vs. FLA	7-0, end 5th	7-1-
			6/15/21 @ SF	7-0, mid 2nd	8-9
D-BACI	KS OVERCOMING A 6-RUN DEFICIT (10)		10/1/21 vs. COL	7-0, end 3rd	7-9
DATE	POINT OF DEFICIT	SCORE			
9/15/98 vs. SF	6-0, mid 4th	7-6 (11)	OPPONENTS	OVERCOMING A 6-RUN DEFICIT (6)	
5/2/06 vs. LAD	6-0, mid 5th	10-8	DATE	POINT OF DEFICIT	SCORI
5/19/07 @ PIT	7-1, end 4th	9-8	7/18/99 @ SEA	7-1, mid 6th	7-8 (10
6/19/07 vs. TB	7-1, mid 4th; 8-2, end 5th	10-8 (10)	9/18/01 @ COL	6-0, mid 2nd	9-10
5/27/11 @ HOU	6-0, end 4th	7-6	9/4/04 @ SF	7-1, mid 6th	7-9
8/9/11 vs. HOU	7-1, end 4th	11-9	5/25/09 vs. SD	7-1, end 3rd	7-9 (10
4/8/12 vs. SF	6-0, end 3rd	7-6	7/19/12 @ CIN	6-0, mid 6th	6-7
6/8/12 vs. OAK	6-0, mid 2nd	9-8	9/9/17 vs. SD	6-0, end 6th	7-8
6/3/15 vs. ATL	6-0, mid 2nd	9-8			
6/28/22 vs. SD	6-0, mid 5th	7-6			

RGANIZATION

MED

RANDY JOHNSON ON MAY 18, 2004 @ BRAVES

Adept at setting records throughout his career, Randy Johnson added something new to his impressive resume when he retired all 27 Atlanta Braves he faced on May 18, 2004, at Turner Field. At 40 years, 251 days, he became the oldest pitcher in history to record a perfect game, bettering Cy Young, who was 37 years, 37 days on May 5, 1904. Johnson's gem was the 15th in modern day regular season history, the 16th including Don Larsen's perfect effort for the Yankees in the 1956 World Series.

Johnson fanned 13 in the 117-pitch performance which concluded with a 98-mph pitch to Eddie Perez to end the game. It was the first no-no in franchise history and first perfect game in the Majors since the Yankees' David Cone on July 18, 1999 vs. Montreal. It was also the first perfecto in the National League since the Expos' Dennis Martínez on July 28, 1991 @ Dodgers.

ı	ARIZONA	AB	R	Н	RBI	ATLANTA	AB	R	Н	RBI	l
J	Chad Tracy, 3B	4	0	2	1	Jesse García, SS	3	0	0	0	l
	Matt Kata, 2B	5	0	0	0	Julio Franco, 1B	3	0	0	0	l
1	Luis Gonzalez, LF	3	0	0	0	Chipper Jones, LF	3	0	0	0	l
	Shea Hillenbrand, 1B	4	0	1	0	Andruw Jones, CF	3	0	0	0	l
	Steve Finley, CF	4	0	1	0	Johnny Estrada, C	3	0	0	0	l
	Danny Bautista, RF	4	1	1	0	J.D. Drew, RF	3	0	0	0	l
	Alex Cintrón, SS	4	1	3	1	Mark DeRosa, 3B	3	0	0	0	l
	Robby Hammock, C	3	0	0	0	Nick Green, 2B	3	0	0	0	l
	Randy Johnson, P	4	0	0	0	Mike Hampton, P	2	0	0	0	l
						Eddie Perez, PH	1	0	0	0	l
	TOTALS	35	2	8	2	TOTALS	27	0	0	0	I

					R	Н	Ε	
ARIZONA	010	000	100	-	2	8	0	
ATLANTA	000	000	000	-	0	0	3	

E-ATL: Estrada (1), DeRosa (8), Hampton (1). DP-ATL 1 (Hampton-García-Franco). LOB-ARI: 9, ATL: 0. 2B-ARI: Cintrón 2 (9). GIDP-L. Gonzalez.

ARIZONA Randy Johnson (W, 4-4)							# PIT 117
ATLANTA	ΙP	н	R	ER	вв	K	#PIT

Mike Hampton (L, 0-5) 9.0 8 2 2 3 5 107

T-2:13. A-23,381. UMPIRES-HP: Gibson, 1B: Dreckman, 2B: Davis, 3B: Poncino.

BRAVES PLAY-BY-PLAY BY INNING

1st: On a bunt García made an out to first; Franco struck out; C. Jones struck

2nd: A. Jones flied to center; Estrada struck out; J. Drew struck out.

3rd: DeRosa flied to right; Green grounded out to short; Hampton struck out.

4th: García struck out; Franco flied to center; C. Jones struck out.

5th: A. Jones lined to left; Estrada flied to right; J. Drew flied to right.

6th: DeRosa grounded out to third; Green struck out; Hampton grounded out (shortstop to first).

7th: García struck out; Franco grounded out to second; C. Jones struck out. 8th: A. Jones flied to center; Estrada struck out; J. Drew grounded out to second.

9th: DeRosa grounded out to second; Green was called out on strikes; PEREZ BATTED FOR HAMPTON; Perez struck out.



Randy Johnson celebrates with teammates after his Perfect Game on May 18, 2004 @ Braves

EDWIN JACKSON ON JUNE 25, 2010 @ RAYS

Edwin Jackson tossed the second no-hitter in D-backs history and 278th no-hitter in Major League history on June 25, 2010, @ Rays in memorable fashion, as his 149th pitch induced Jason Bartlett's game-ending groundout to Stephen Drew. Jackson's 149 pitches were the most all-time in a no-hitter, while his 36 batters faced tied for the most and his 8 walks tied for the third-most all-time. He threw more than 60 pitches in the first 3.0 innings, causing the D-backs to warm-up 4 relievers.

D Dacks to wa	iiii up ¬	10	IC V	CI3.					
ARIZONA	AB	R	Н	RBI	TAMPA BAY	AB	R	Н	RB
Kelly Johnson, D	H 3	0	2	0	John Jaso, C	4	0	0	C
Stephen Drew, St	S 4	0	1	0	Jason Zobrist, RF-1B	2	0	0	C
Justin Upton, RF	3	0	2	0	Evan Longoria, 3B	3	0	0	0
Miguel Montero,	C 4	0	0	0	Carlos Peña, 1B	2	0	0	C
Chris Young, CF	4	0	0	0	Carl Crawford, PR	0	0	0	C
Adam LaRoche, 1	IB 3	1	1	1	Reid Brignac, 2B	0	0	0	C
Mark Reynolds, 3	B 3	0	0	0	Matt Joyce, LF	4	0	0	0
Gerardo Parra, LF	3	0	0	0	B.J. Upton, CF	2	0	0	C
Tony Abreu, 2B	3	0	1	0	Hank Blalock, DH	4	0	0	C
					Sean Rodríguez, 2B-l	RF3	0	0	0
					Willy Aybar, PH	0	0	0	C
					Jason Bartlett, SS	0	0	0	0
TOTALS	30	1	7	1	TOTALS R H F	27	0	0	0
ARIZONA 01	000	0	00	-	1 7 1				

E-ARI: Drew (4). DP-TB 3 (Peña-Bartlett-Peña, Longoria-Rodríguez-Peña, Rodríguez-Bartlett-Peña). LOB-ARI: 4, TB: 9. HR-ARI: LaRoche (11). GIDP-Young, Drew. SB-TB 2 : Zobrist (1), B. Upton (24). CS-ARI: J. Upton (4), TB: Crawford (8). HBP-ARI: J. Upton (by Jackson).

ARIZONA Edwin Jackson (W, 5-6)	IP 9.0	H 0	R 0	ER 0	BB 8	K 6	#PIT 149
TAMPA BAY	IP	Н	R	ER	ВВ	K	#PIT
Jeff Niemann (L, 6-2)	7.1	6	1	1	2	8	106
Randy Choate	0.2	0	0	0	0	0	3
Grant Balfour	1.0	1	0	0	0	2	13

000 000

WP-TB: Jackson. T-2:46. A-18,918. UMPIRES-HP: Johnson, 1B: McClelland, 2B: Fletcher. 3B: Everitt.

RAYS PLAY-BY-PLAY BY INNING

ΤΔΜΡΔ ΒΔΥ

1st: Jaso was called out on strikes; Zobrist walked; Longoria grounded out to third (Zobrist to second); Peña walked while Zobrist advanced to third on a wild pitch; Joyce grounded out to first (unassisted).

2nd: Upton walked; Blalock flied to left; Rodríguez struck out; Bartlett walked [Upton to second]; Jaso popped to second.

3rd: Zobrist walked; Zobrist stole second; Longoria walked; Peña walked [Zobrist to third, Longoria to second]; Joyce flied to right; Upton forced Zobrist (third to catcher) [Longoria to third, Peña to second]; Blalock grounded out to second.

4th: Rodríguez struck out; Bartlett grounded out to second; Jaso lined to left.

5th: Zobrist grounded out (first to pitcher); Longoria struck out (catcher to first); Peña grounded out to pitcher to first.

6th: Joyce grounded out to second; Upton was hit by a pitch; Upton stole second; Blalock grounded out (first unassisted) [Upton to third]; Rodríguez struck out.

7th: Bartlett lined to third; Jaso popped to shortstop; Zobrist flied to center.

8th: Longoria flied to right; Peña reached on an error by Drew; CRAWFORD RAN FOR Peña; Joyce flied to right; Crawford was caught stealing second (catcher to second).

9th: Upton was called out on strikes; Blalock flied to left; AYBAR BATTED FOR Rodríguez; Aybar walked; Bartlett grounded out to shortstop.



Edwin Jackson handshaking with teammates after his no-hitter on June 25, 2010 @ Rays

TYLER GILBERT ON AUG. 14, 2021 VS. PADRES

In his first career Major League start on Aug. 14, 2021, Tyler Gilbert became the first D-back to toss a no-hitter @ Chase Field and the third to do so in D-backs history. He also became the fourth pitcher in baseball to record a no-hitter in their first career Major League start (second in the Modern Era):

- Bobo Holloman/STL on May 6, 1953 vs. Philadelphia A's
- Bumpus Jones/CIN on Oct. 15, 1892 vs. Pittsburgh Pirates
- Ted Breitenstein/STL on Oct. 4, 1891 vs. Louisville Colonels

 Tyler Gilbert/A 	Tyler Gilbert/ARI on Aug. 14, 2021 vs. San Diego Padres												
SAN DIEGO	AB	R	Н	RBI	ARIZONA	AB	R	Н	RBI				
Tommy Pham, LF	1	0	0	0	Josh VanMeter, 2B	4	1	3	1				
Adam Frazier, 2B	3	0	0	0	Ketel Marte, CF	5	1	2	1				
Manny Machado, 3B	3	0	0	0	Pavin Smith, RF-1B	5	2	2	0				
Jake Cronenworth, S	S 3	0	0	0	Asdrubal Cabrera, 1B	1	0	0	0				
Austin Nola, C	3	0	0	0	Josh Rojas, RF	3	0	1	1				
Eric Hosmer, 1B	3	0	0	0	David Peralta, LF	4	1	2	1				
Wil Myers, RF	3	0	0	0	Drew Ellis, 3B	4	1	1	3				
Trent Grisham, CF	3	0	0	0	Daulton Varsho, C	3	0	2	0				
Joe Musgrove, P	1	0	0	0	Nick Ahmed, SS	4	1	2	0				
Jake Marisnick, PH	1	0	0	0	Tyler Gilbert, P	2	0	0	0				
Ha-Seong Kim, PH	1	0	0	0									
TOTALS	25	0	0	0	TOTALS	35	7	15	7				
SAN DIEGO 000	000	0	00	_	R H E O O O								

DP-SD 2 (Machado-Hosmer; Frazier-Cronenworth-Hosmer), ARI 2 (VanMeter-Ahmed-Cabrera; Smith, P.). LOB-SD: 1, ARI: 8. 2B-ARI: VanMeter (14), Marte, K. (18), Varsho (7), Ahmed (25). 3B-ARI: Rojas, J. (2). HR-ARI: Ellis (1). GIDP-SD: Frazier; ARI: Marte, K., Smith, P.

715 0

SAN DIEGO Joe Musgrove (L, 8-8) Matt Strahm Miguel Diaz	5.0 1.1 1.2	5	R 6 1 0	ER 6 1 0	BB 2 0 0	K 4 0 2	#PIT 97 24 25
ARIZONA Tyler Gilbert (W, 1-1)	IP 9.0	H 0	R 0	ER 0	BB 3	K 5	#PIT 102

011 00x

500

ARIZONA

T-2:31. A-16,716. UMPIRES-HP: Barry, 1B: Libka, 2B: lassogna, 3B: Wolf.

PADRES PLAY-BY-PLAY BY INNING

1st: Pham walks. Frazier grounds into double play. Machado struck out.

2nd: Cronenworth flies out to center. Nola grounds out (second to first). Hosmer grounds out (second to first).

3rd: Myers struck out. Grisham grounds out (third to first). Musgrove struck

4th: Pham walks, Frazier lines into double play (3U), Machado lines out to left.

5th: Cronenworth flies out to center, Nola flies out to right. Hosmer lines out to the pitcher.

6th: Myers flies out to center. Grisham grounds out (first to pitcher). Marisnick flies out to left (batted for Musgrove).

7th: Pham walks. Frazier lines out to third. Machado pops out to first. Cronenworth grounds into a force out to second.

8th; Nola flies out to left, Eric Hosmer grounds out (shortstop to first), Myers flies out to center.

9th: Grisham struck out, Kim struck out (batted for Diaz), Pham lines out to left.



Tyler Gilbert celebrates with catcher Daulton Varsho after his no-hitter on Aug. 14, 2021 vs. Padres.

Unofficially Madison Bumgarner on April 25 @ Braves [game 2]

Madison Bumgarner tossed MLB's first unofficial no-hitter (7.0 IP) on April 25, 2021 @ Braves [Game 2] under the new doubleheader rules that began in 2020, facing the minimum 21 batters.

In an effort to speed the proceedings during the coronavirus pandemic, Major League Baseball declared that games played as part of a doubleheader would be scheduled to last 7.0 innings instead

Although the game was officially a "complete game", the league stated that it would abide by the definition of the Elias Sports Bureau: "No-hitters by teams and individuals shall not be credited in scheduled seven-inning games, unless the game goes to extra innings and the team (or individual in a complete game) pitches at least nine innings and does not allow a hit."

It marked Bumgarner's 300th career start, 16th complete game and seventh shutout.

and seventin sinder									
ARIZONA	AB	R	Н	RBI	ATLANTA	AB	R	Н	RBI
Pavin Smith, CF	4	1	3	1	Ronald Acuña Jr., RF	3	0	0	0
Nick Heath, CF	0	0	0	0	Freddie Freeman, 1B	3	0	0	0
Carson Kelly, C	3	1	0	0	Marcell Ozuna, LF	3	0	0	0
Asdrubal Cabrera, 3B	4	1	1	0	Ozzie Albies, 2B	2	0	0	0
Eduardo Escobar, 2B	4	1	2	1	Travis d'Arnaud, C	2	0	0	0
Wyatt Mathisen, 1B	4	0	0	1	Dansby Swanson, SS	2	0	0	0
David Peralta, LF	4	1	1	2	Austin Riley, 3B	2	0	0	0
Nick Ahmed, SS	3	2	1	0	Guillermo Heredia, CF	2	0	0	0
Josh Rojas, RF	3	0	2	2	Drew Smyly, P	1	0	0	0
Madison Bumgarner,	P2	0	0	0	Ehire Adrianza, Ph	1 1	0	0	0
TOTALS	31	7	10	7	TOTALS	21	0	0	0

E-ARI: Ahmed (3); ATL: Riley (2). DP-ARI (Ahmed-Escobar-Mathisen). LOB-
ARI: 5. 2B-ARI: Cabrera (4), Rojas, J. (2), Ahmed (2). HR-ARI: Smith, P. (2),
Peralta (3), Escobar (7). GIDP-d'Arnaud. PB-ATL: d'Arnaud (2). OF Assists-
Acuña Jr.

RHF

0.01

710

ARIZONA	IΡ	Н	R	ER	BB	K	#PIT	
Madison Bumgarner (W, 2-2)	7.0	0	0	0	0	7	98	
ATLANTA	ΙP	Н	R	ER	ВВ	K	#PIT	
Drew Smyly (L, 0-1)	4.0	6	6	5	2	4	71	
Josh Tomlin	1.2	4	1	1	0	2	38	
Nate Jones	0.1	0	0	0	0	0	6	
Jacob Wobb	1 0	Λ	Λ	Λ	Λ	2	1/	

T-2:11. A-20,693. UMPIRES-HP: Riggs, 1B: Meals, 2B: Carapazza, 3B: Clemons.

BRAVES PLAY-BY-PLAY BY INNING

501 001 0 x x

000 000 0 x x

ARIZONA

ΔΤΙ ΔΝΤΔ

1st: Acuña pops out to shortstop. Freeman struck out. Ozuna grounds out (third to first).

2nd: Albies reaches on throwing error (shortstop). d'Arnaud grounds into double play. Swanson grounds out (shortstop to first).

3rd: Riley struck out, Heredia flies out to left, Smyly struck out,

4th: Acuña flies out to left. Freeman struck out. Ozuna struck out.

5th: Albies flies out to center. d'Arnaud flies out to center. Swanson lines out to center.

6th: Riley struck out. Heredia pops out to first. Adrianza grounds out (shortstop to first - batted for Jones).

7th: Acuña struck out. Freeman pops out to shortstop (foul territory). Ozuna lines out to right



Madison Bumaarner's game-worn hat and ball from his "unofficial" no-hitter on April 25, 2021 @ Braves that was sent to Cooperstown.

HOME RUN HISTORY HOME RUNS BY D-BACKS PITCHERS (30) DATE ON PLAYER DATE INN ON PLAYER DATE INN ON 4/10/98 @ SD 7/26/07 vs. FLA Andy Benes 2 0 Micah Owings 2 1 Zach Duke 6/13/11 @ FLA 3 Gregg Olson 4/20/98 vs. FLA 7 4 Micah Owings 8/18/07 @ ATL 0 Daniel Hudson 7/17/11 vs. LAD 6 0 Andy Benes 7/22/99 @ HOU 3 0 Micah Owings 8/18/07 @ ATL 6 1 Wade Miley 4/22/13 @ SF 5 0 Brian Anderson 8/4/99 vs. SF 2 n Micah Owings 8/24/07 vs. CHI n Robbie Ray 6/6/16 vs. TB 3 0 3 T. Stottlemvre 4/26/00 @ PHI 6 0 Micah Owings-PH 4/30/08 vs. HOU 6 7/25/17 vs. ATL 0 Taijuan Walker 5 1 Omar Daal 6/27/00 vs. HOU 3 0 Dan Haren 6/30/09 @ CIN 6 0 Luke Weaver 3/31/19 @ LAD 4 1 Miguel Batista 6/2/02 @ LAD 3 0 Edwin Jackson 4/11/10 vs. PIT 4 Zack Greinke 4/2/19 @ SD 4 2 Randy Johnson 9/19/03 @ MIL 3 0 Dan Haren 6/28/10 @ STL 7 0 Zack Greinke 4/2/19 @ SD 6 0 5/28/05 vs. LAD Barry Enright 5/4/11 vs. COL Taylor Clarke 5/30/19 @ COL Javier Vázguez 0 3 0 2 0 Zach Duke 5/28/11 @ HOU Zack Greinke 6/24/19 vs. LAD Liván Hernández 7/4/07 @ STL 7 4 2 0 INSIDE-THE-PARK HOME RUNS D-BACKS (18) PLAYER DATE INN ON OPPONENTS (10) PLAYER INN ON PLAYER INN ON DATE Jean Segura 4/7/16 vs. CHC 2 0 DATE Tony Womack 7/21/99 @ HOU 8 3 Ketel Marte 7/26/17 vs. ATL 3 Doug Glanville 5/10/02 @ PHI 7 0 Wendell Magee Junior Spivey 6/9/02 @ BOS 0 David Peralta 8/12/17 vs. CHC 8 0 6/14/02 vs. DET 3 0 Luis Gonzalez 7/28/02 vs. SD 5 5/6/06 vs. CIN 0 0 Daniel Descalso 8/17/17 @ HOU Felipe López 4 0 Derrek Lee 0 Damian Miller 8/18/02 @ CHI 6 0 Nick Ahmed 5/9/18 @ LAD 1 0 8/26/07 vs. CHI 3 Kelly Stinnett 8/29/05 @ SD 4 0 Blake Swihart 5/15/19 vs. PIT 8 1 Corey Hart 6/4/08 @ MIL 4 2 Tony Gwynn Jr. 7/17/10 @ SD 0 Stephen Drew 4/5/10 vs. SD Ketel Marte 8/4/19 vs. WSH 3 Gerardo Parra 6/9/10 vs. ATL 8 Kole Calhoun 8/5/20 vs. HOU 4 **Brandon Barnes** 6/5/2014 @ COL 8 0 1 Rvan Roberts 6/20/12 vs. SEA 6 Jordan Luplow 6/21/22 @ SD 3 1 Byron Buxton 8/18/17 @ MIN 4 0 Justin Upton 8/25/12 vs. SD 2 Tyler Saladino 5/14/18 vs. MIL 9 2 Phil Gosselin 10/1/15 vs. COL 0 George Springer 9/20/20 @ HOU 6 0 D-BACKS TO HOMER FROM BOTH SIDES OF THE PLATE (12) PLAYER DATE DATE PLAYER DATE PLAYER PLAYER DATE Alex Cintrón 7/8/04 @ SF Felipe López 4/6/09 vs. COL Ketel Marte 4/5/19 vs. BOS Eduardo Escobar 6/10/19 @ PHI Tony Clark 9/17/05 vs. COL Tony Clark 4/6/09 vs. COL Ketel Marte 4/24/19 @ PIT Eduardo Escobar 7/17/19 @ TEX Ketel Marte 8/3/19 vs. WSH Orlando Hudson 7/31/06 @ CHC Ketel Marte 6/1/18 vs. MIA 5/3/19 @ COL Eduardo Escobar D-BACKS CONSECUTIVE HOME RUNS 3 HOME RUNS 4 HOME RUNS **PLAYERS** DATE INN **PLAYERS** DATE INN Luis Gonzalez/Matt Williams/Erubiel Durazo 8/22/99 @ PIT 1 A. LaRoche/M. Montero/M. Reynolds/S. Drew 8/11/10 @ MIL 4 Steve Finley/Damien Miller/Mark Grace 4/28/02 @ FLA Danny Bautista/Steve Finley/Damien Miller 5/3/02 vs. MON 1 David Peralta/A.J. Pollock/Jake Lamb 6/21/17 vs. WSH 1 Paul Goldschmidt/J.D. Martínez/Daniel Descalso 8/27/17 vs. SF 8 Jarrod Dyson/Ketel Marte/David Peralta 6/10/19 @ PHI 1

LONGEST	HOME RUNS AT CHASE	FIELD					
		D-BACKS			OP!	PONENTS	
DIST.	PLAYER	DATE	PITCHER	DIST.	PLAYER	DATE	PITCHER
504 feet	Adam Dunn	9/27/08 vs. COL	Glendon Rusch	489 feet	Franchy Cordero	4/20/18 vs. SD	Matt Koch
503 feet	Richie Sexson	4/26/04 vs. CHI	Francis Beltran	485 feet	Cameron Maybin	7/2/12 vs. SD	Trevor Cahill
486 feet	Tony Clark	5/8/07 vs. PHI	Adam Eaton	478 feet	Carlos Gonzalez	9/12/17 vs. COL	David Hernandez
482 feet	Ketel Marte	6/2/19 vs. NYM	Steven Matz	473 feet	Scott Rolen	4/19/99 vs. PHI	Omar Daal
482 feet	Chris Young	9/22/07 vs. LAD	David Wells	473 feet	Russell Branyan	8/28/06 vs. SD	Jorge Julio
481 feet	Jake Lamb	4/29/17 vs. COL	Tyler Anderson	472 feet	Jay Bruce	6/22/13 vs. CIN	Patrick Corbin
481 feet	Mark Reynolds	7/28/09 vs. PHI	Brad Lidge	471 feet	Chris Iannetta	4/6/09 vs. COL	Brandon Webb
481 feet	Justin Upton	7/6/08 vs. SD	Josh Banks	471 feet	Edwin Encarnacion	7/20/16 vs. TOR	Daniel Hudson
479 feet	Christian Walker	5/1/18 vs. LAD	Clayton Kershaw	470 feet	Brett Lawrie	8/28/15 vs. OAK	David Hernandez
478 feet	Justin Upton	4/12/11 vs. STL	Chris Carpenter	470 feet	Carlos Beltran	5/3/07 vs. NYM	Micah Owings

Regular - distance estimated by D-backs; *Italics* - distance estimated by ESPN Stats & Information Group; **BOLD** - distance estimated by MLB Statcast.

Credit Arizona Diamondbacks for home run distances from 1998-2005; ESPN Stats & Information Group from 2006-14; MLB Statcast from 2015-present.

4	POOL HOME RUN	IS [DIRECTLY HIT IN]										
		D-BACKS (37)			PLAYER	DATE	INN	ON	PLAYER	DATE	INN	ON
	PLAYER	DATE	INN	ON	P. Goldschmidt	6/10/14 vs. HOU	1	0	Rich Aurilia	7/28/01 vs. SF	6	2
_	Devon White	5/16/98 vs. PIT	1	0	R. Kieschnick	6/17/14 vs. MIL	9	0	Rich Aurilia	7/5/02 vs. SF	9	0
	Devon White	5/18/98 vs. PIT	1	1	Didi Gregorius	7/23/14 vs. DET	5	1	Brian Jordan	9/2/02 vs. LAD	2	0
2	Jay Bell	6/10/98 vs. ANA	3	1	A.J. Pollock	6/2/15 vs. ATL	7	1	Brian Daubach	6/5/03 vs. CWS	6	0
2	Travis Lee	6/10/98 vs. ANA	5	0	P. Goldschmidt	5/30/16 vs. HOU	1	0	José Cruz Jr.	7/13/03 vs. SF	1	1
	Hanley Frias*	8/12/98 vs. PHI	7		Brandon Drury	9/13/16 vs. COL	5	0	Brian Schneider	5/16/04 vs. MON	4	2
:	Steve Finley	8/4/99 vs. SF	3	0	Jake Lamb	4/4/17 vs. SF	5	1	Luis A. Gonzalez	9/14/04 vs. COL	2	0
2	Erubiel Durazo	9/13/99 vs. PIT	7	2	Daniel Descalso^	4/30/17 vs. COL	13	1	Julio Franco	5/4/07 vs. NYM	2	1
!	Luis Gonzalez	4/23/00 vs. SF	5	0	Yasmany Tomás	5/16/17 vs. NYM	6	0	Scott Hairston	7/5/08 vs. SD	6	0
1	Steve Finley	4/26/01 vs. ATL	6	2		6/26/17 vs. PHI	1	0	Andre Either	8/31/08 vs. LAD	1	0
	Damian Miller	8/14/01 vs. PIT	2	-	David Peralta	4/11/21 vs. CIN	3	2	Charlie Blackmon	6/5/14 vs. COL	1	0
١.	Greg Colbrunn	5/19/02 vs. PHI	7	0	David Peralta	8/12/21 vs. SD	3	1	Stephen Vogt	8/29/15 vs. OAK	2	0
_	Mark Grace	7/23/02 vs. COL	2	0					Josh Donaldson	7/20/16 vs. TOR	1	1
	Luis Terrero	9/15/04 vs. COL	1	0		PONENTS (33)			Tommy Joseph	6/23/17 vs. PHI	9	1
\neg	Tony Clark	6/12/05 vs. KC	12	0	PLAYER	DATE	INN		Denard Span	8/25/18 vs. SEA	10	0
	Johnny Estrada	8/4/06 vs. HOU	7	1	Mark Grace	5/12/98 vs. CHC	6	0	Hunter Pence	4/10/19 vs. TEX	8	0
	Stephen Drew	9/30/06 vs. SD	7	0	Alex Rodríguez	6/27/98 vs. SEA	9	1	Brandon Belt	5/18/19 vs. SF	9	0
	Tony Clark	7/23/08 vs. CHC	4	1	Dante Bichette	7/18/98 vs. COL	6	0	Mookie Betts	8/2/20 vs. LAD	5	0
.	Stephen Drew	8/24/08 vs. FLA	1	0	Mark Grace	7/29/98 vs. CHC	2	0	Christian Yelich	6/22/21 vs. MIL	8	0
	Ryan Roberts	7/24/09 vs. PIT	3	0	Jeromy Burnitz	8/29/98 vs. MIL	6	1	Kyle Seager	9/4/21 vs. SEA	6	2
	Miguel Montero	8/15/09 vs. LAD	9	0	Sean Casey	6/23/99 vs. CIN	5	1	J.D. Davis	9/25/22 vs. SF	9	0
	Alex Romero	8/28/09 vs. HOU	3	2	Marvin Benard	8/2/99 vs. SF	1	0	Eddie Rosario	6/2/23 vs. ATL	2	0
	Mark Reynolds	7/24/10 vs. SF	6	0	. , . ,	10/1/99 vs. SD	7	1				
	Gerardo Parra*	4/16/12 vs. PIT	7	•	, ,	8/3/00 vs. ATL	8	0	* Pinch-hit home r	un ^ Walk-off home	run	
	Jason Kubel	6/24/12 vs. CHC	7	0		9/16/00 vs ATL	2	1	i inci-incilonie i	an ·· wark-on nome	iuii	
	Adam Eaton^	8/12/13 vs. BAL	9	0	Charles Johnson	4/25/01 vs. FLA	8	1				

W, 7-4

INDEPENDENCE DAY (12-12)

@ HOU

L, 2-4 5/25

MEMORIAL DAY (10-14)

vs. SD

W, 3-2 7/4

ALL-TIME RECORD ON HOLIDAYS

4/12

EASTER (6-10)

@ SD

YEAR

1998

1998	4/12	@ SD	L, 2-4	5/25	VS. SD	VV, 3-2	7/4	@ HOU	VV, 7-4
1999	Did no			5/31	@ MON	W, 8-5 (10)	7/4	@ STL	W, 17-5
2000	4/23	vs. SF	L, 7-12	5/29	vs. STL	L, 0-3	7/4	@ HOU	W, 10-4
2001	4/15	@ COL	L,7-10 (10)	5/28	@ SF	W, 2-1 (12)	7/4	@ HOU	W, 3-2
2002	Did no	t play		5/27	@ SF	L, 3-7	7/4	vs. SF	W, 6-3
2003	4/20	@ STL	W, 1-0	5/26	vs. SD	W, 8-4	7/4	@ LAD	W, 3-1 (10)
2004	4/11	vs. STL	L, 5-6	5/31	vs. SF	L, 4-8	7/4	vs. MIN	W, 6-2
2005	Did no			Did not play			7/4	vs. STL	L, 10-3
2006	4/16	vs. HOU	L, 8-5	5/29	@ NYM	L, 8-7	7/4	@ LAD	L, 11-3
2007	4/8	@ WAS	W, 3-1		@ PHI	W, 5-4	7/4	@ STL	L, 4-5
2008	Did no		,5 .	5/26	@ ATL	L, 3-7	7/4	vs. SD	L, 1-5
	4/12	vs. LAD	1 1 2	5/25	vs. SD	L, 7-9	7/4	@ COL	W, 11-7
2009			L, 1-3						
2010	Did no			5/31	@ LAD	L, 4-5	7/4	vs. LAD	L, 1-3
2011	4/24	@ NYM	L, 4-8	5/30	vs. FLA	W, 15-4	7/4	@ MIL	W, 8-6
2012	4/8	vs. SF	W, 7-6	5/28	@ SF	L, 2-4	7/4	vs. SD	L, 6-8
2013	Did no	t play		5/27	vs. TEX	W, 5-3 & 5-4	7/4	@ NYM	W, 5-4 (15)
2014	4/20	@ LAD	L, 1-4	5/26	vs. SD	W, 7-5	7/4	@ ATL	L, 2-5
2015	Did no	t play		5/25	@ STL	L, 2-3 (10)	7/4	vs. COL	W, 7-3
2016	Did no			5/30	vs. HOU	L, 3-8	7/4	vs. SD	L, 4-8
2017	4/16	@ LAD	W, 3-1	5/29	@ PIT	L, 3-4	7/4	@ LAD	L, 3-4
2018	Did no		,5 .	5/28	vs. CIN	W, 12-5	7/4	vs. STL	L, 4-11
2019	4/21	@ CHC	L, 1-2		@ COL	L, 3-4 (11)	Did not play	V3. 31L	2, 4 [
			L, 1-2		@ COL	L, 3-4 (11)			
2020	Did no		14/ 2 4	Did not play	ADVA.4	1.26	Did not play	C.F.	
2021	4/4	@ SD	W, 3-1	5/31	vs. NYM	L, 2-6	7/4	vs. SF	L, 2-5
2022	4/17	@ NYM	L, 0-5	5/30	vs. ATL	L, 6-2	7/4	vs. SF	W, 8-3
2023	4/9	vs. LAD	W, 11-6	5/29	vs. COL	W, 7-5	7/4	vs. NYM	L, 5-8
YEAR		MOTHER'S DAY (10.1	15\		EATHER'S DAV (O. 16			LADOD DAY (9.15	
	F /4 0	MOTHER'S DAY (10-1			FATHER'S DAY (9-16		0.77	LABOR DAY (8-12	
1998	5/10	@ PHI	L, 4-7	6/21	@ STL	L, 4-5	9/7	vs. LAD	W, 4-2
1999	5/9	vs. NYM	W, 11-6	6/20	vs. ATL	L, 4-10	Did not play		
2000	5/14	@ SD	L, 1-3	6/18	@ COL	L, 2-19	Did not play		
2001	5/13	vs. PHI	W, 6-1	6/17	vs. DET	W, 8-3	Did not play		
2002	5/12	@ PHI	L, 1-3	6/16	vs. DET	W, 11-2	9/2	vs. LAD	L, 1-19 ^l
2003	5/11	@ PIT	W, 2-1	6/15	@ MIN	W, 12-8	9/1	vs. SF	L, 0-2
2004	5/9	vs. PHI	Ĺ, 1-7	6/20	vs. TB	L, 1-2	Did not play		, .
2005	5/8	vs. PIT	L, 2-16		@ CLE	L, 2-3	Did not play		
2006	5/14	@ STL	W, 7-6	6/18	@ TEX	L, 10-7	9/4	@ FLA	L, 8-5
2007	5/13	@ HOU	L, 2-5	6/17		W, 6-4	9/3	vs. SD	L, 2-10
			L, 4-6		@ BAL				
2008	5/11	@ CHI		6/15	vs. KC	L, 3-8	9/1	vs. STL	W, 8-6
2009	5/10	vs. WAS	W, 10-8	6/21	@ SEA	L, 2-3	9/7	vs. LAD	L, 2-7
2010	5/9	vs. MIL	L, 1-6	6/20	@ DET	L, 1-3	9/6	vs. SF	L, 0-2 (11)
2011	5/8	@ SD	L, 3-4	6/19	vic CMC	L, 2-8	9/5	@ COL	W, 10-7
2012	F (4.3				vs. CWS	L, 2-0			
2012	5/13	vs. SF	L, 3-7	6/17	@ LAA	L, 0-2	9/3	@ SF	L, 8-9 (10)
				6/17	@ LAA	L, 0-2	9/3	@ SF	
2013	5/12	vs. PHI	L, 2-4	6/17 6/16	@ LAA @ SD	L, 0-2 L, 1-4	9/3 9/2	@ SF vs. TOR	L, 1-4
2013 2014	5/12 5/11	vs. PHI @ CWS	L, 2-4 W, 5-1	6/17 6/16 6/15	@ LAA @ SD @ LAD	L, 0-2 L, 1-4 W, 6-3	9/3 9/2 9/1	@ SF vs. TOR @ SD	L, 1-4 L, 1-3
2013 2014 2015	5/12 5/11 5/10	vs. PHI @ CWS vs. SD	L, 2-4 W, 5-1 W, 2-1	6/17 6/16 6/15 6/21	@ LAA @ SD @ LAD vs. SD	L, 0-2 L, 1-4 W, 6-3 W, 7-2	9/3 9/2 9/1 9/7	@ SF vs. TOR @ SD vs. SF	L, 1-4 L, 1-3 W, 6-1
2013 2014 2015 2016	5/12 5/11 5/10 5/8	vs. PHI @ CWS vs. SD @ ATL	L, 2-4 W, 5-1 W, 2-1 W, 5-3 (11)	6/17 6/16 6/15 6/21 6/19	@ LAA @ SD @ LAD vs. SD @ PHI	L, 0-2 L, 1-4 W, 6-3 W, 7-2 W, 5-1	9/3 9/2 9/1 9/7 9/5	@ SF vs. TOR @ SD vs. SF @ LAD	L, 1-4 L, 1-3 W, 6-1 L, 2-10
2013 2014 2015 2016 2017	5/12 5/11 5/10 5/8 5/14	vs. PHI @ CWS vs. SD @ ATL vs. PIT	L, 2-4 W, 5-1 W, 2-1 W, 5-3 (11) L, 4-6	6/17 6/16 6/15 6/21 6/19 6/18	@ LAA @ SD @ LAD vs. SD @ PHI @ PHI	L, 0-2 L, 1-4 W, 6-3 W, 7-2 W, 5-1 W, 5-4 (10)	9/3 9/2 9/1 9/7 9/5 9/4	@ SF vs. TOR @ SD vs. SF @ LAD @ LAD	L, 1-4 L, 1-3 W, 6-1 L, 2-10 W, 13-0
2013 2014 2015 2016 2017 2018	5/12 5/11 5/10 5/8 5/14 5/8	vs. PHI @ CWS vs. SD @ ATL vs. PIT vs. WAS	L, 2-4 W, 5-1 W, 2-1 W, 5-3 (11)	6/17 6/16 6/15 6/21 6/19 6/18 6/17	@ LAA @ SD @ LAD vs. SD @ PHI @ PHI vs. NYM	L, 0-2 L, 1-4 W, 6-3 W, 7-2 W, 5-1	9/3 9/2 9/1 9/7 9/5 9/4 9/3	@ SF vs. TOR @ SD vs. SF @ LAD @ LAD vs. SD	L, 1-4 L, 1-3 W, 6-1 L, 2-10 W, 13-0 L, 2-8
2013 2014 2015 2016 2017	5/12 5/11 5/10 5/8 5/14	vs. PHI @ CWS vs. SD @ ATL vs. PIT	L, 2-4 W, 5-1 W, 2-1 W, 5-3 (11) L, 4-6	6/17 6/16 6/15 6/21 6/19 6/18	@ LAA @ SD @ LAD vs. SD @ PHI @ PHI	L, 0-2 L, 1-4 W, 6-3 W, 7-2 W, 5-1 W, 5-4 (10)	9/3 9/2 9/1 9/7 9/5 9/4	@ SF vs. TOR @ SD vs. SF @ LAD @ LAD	L, 1-4 L, 1-3 W, 6-1 L, 2-10 W, 13-0
2013 2014 2015 2016 2017 2018	5/12 5/11 5/10 5/8 5/14 5/8	vs. PHI @ CWS vs. SD @ ATL vs. PIT vs. WAS vs. ATL	L, 2-4 W, 5-1 W, 2-1 W, 5-3 (11) L, 4-6 L, 4-6	6/17 6/16 6/15 6/21 6/19 6/18 6/17	@ LAA @ SD @ LAD vs. SD @ PHI @ PHI vs. NYM	L, 0-2 L, 1-4 W, 6-3 W, 7-2 W, 5-1 W, 5-4 (10) L, 3-7	9/3 9/2 9/1 9/7 9/5 9/4 9/3	@ SF vs. TOR @ SD vs. SF @ LAD @ LAD vs. SD	L, 1-4 L, 1-3 W, 6-1 L, 2-10 W, 13-0 L, 2-8
2013 2014 2015 2016 2017 2018 2019	5/12 5/11 5/10 5/8 5/14 5/8 5/12	vs. PHI @ CWS vs. SD @ ATL vs. PIT vs. WAS vs. ATL	L, 2-4 W, 5-1 W, 2-1 W, 5-3 (11) L, 4-6 L, 4-6 L, 3-5	6/17 6/16 6/15 6/21 6/19 6/18 6/17 6/18 Did not play	@ LAA @ SD @ LAD vs. SD @ PHI @ PHI vs. NYM vs. COL	L, 0-2 L, 1-4 W, 6-3 W, 7-2 W, 5-1 W, 5-4 (10) L, 3-7 L, 1-8	9/3 9/2 9/1 9/7 9/5 9/4 9/3 9/2 9/7	@ SF vs. TOR @ SD vs. SF @ LAD @ LAD vs. SD vs. SD	L, 1-4 L, 1-3 W, 6-1 L, 2-10 W, 13-0 L, 2-8 W, 14-7
2013 2014 2015 2016 2017 2018 2019 2020 2021	5/12 5/11 5/10 5/8 5/14 5/8 5/12 Did no 5/9	vs. PHI @ CWS vs. SD @ ATL vs. PIT vs. WAS vs. ATL t play @ NYM	L, 2-4 W, 5-1 W, 2-1 W, 5-3 (11) L, 4-6 L, 4-6 L, 3-5 L, 2-4	6/17 6/16 6/15 6/21 6/19 6/18 6/17 6/18 Did not play 6/20	@ LAA @ SD @ LAD vs. SD @ PHI @ PHI vs. NYM vs. COL vs. LAD	L, 0-2 L, 1-4 W, 6-3 W, 7-2 W, 5-1 W, 5-4 (10) L, 3-7 L, 1-8	9/3 9/2 9/1 9/7 9/5 9/4 9/3 9/2 9/7 Did not play	@ SF vs. TOR @ SD vs. SF @ LAD @ LAD vs. SD vs. SD os SF	L, 1-4 L, 1-3 W, 6-1 L, 2-10 W, 13-0 L, 2-8 W, 14-7 L, 2-4
2013 2014 2015 2016 2017 2018 2019 2020 2021 2022	5/12 5/11 5/10 5/8 5/14 5/8 5/12 Did no 5/9 5/8	vs. PHI @ CWS vs. SD @ ATL vs. PIT vs. WAS vs. ATL ut play @ NYM vs. COL	L, 2-4 W, 5-1 W, 2-1 W, 5-3 (11) L, 4-6 L, 4-6 L, 3-5 L, 2-4 W, 4-0	6/17 6/16 6/15 6/21 6/19 6/18 6/17 6/18 Did not play 6/20 6/19	@ LAA @ SD @ LAD vs. SD @ PHI @ PHI vs. NYM vs. COL vs. LAD vs. MIN	L, 0-2 L, 1-4 W, 6-3 W, 7-2 W, 5-1 W, 5-4 (10) L, 3-7 L, 1-8 L, 8-9 W, 7-1	9/3 9/2 9/1 9/7 9/5 9/4 9/3 9/2 9/7 Did not play 9/5	@ SF vs. TOR @ SD vs. SF @ LAD @ LAD vs. SD vs. SD vs. SD @ SF	L, 1-4 L, 1-3 W, 6-1 L, 2-10 W, 13-0 L, 2-8 W, 14-7 L, 2-4 W, 5-0
2013 2014 2015 2016 2017 2018 2019 2020 2021 2022 2023	5/12 5/11 5/10 5/8 5/14 5/8 5/12 Did no 5/9 5/8 5/14	vs. PHI @ CWS vs. SD @ ATL vs. PIT vs. WAS vs. ATL ot play @ NYM vs. COL vs. SF	L, 2-4 W, 5-1 W, 2-1 W, 5-3 (11) L, 4-6 L, 4-6 L, 3-5 L, 2-4 W, 4-0 W, 2-1	6/17 6/16 6/15 6/21 6/19 6/18 6/17 6/18 Did not play 6/20 6/19 6/18	@ LAA @ SD @ LAD vs. SD @ PHI @ PHI vs. NYM vs. COL vs. LAD	L, 0-2 L, 1-4 W, 6-3 W, 7-2 W, 5-1 W, 5-4 (10) L, 3-7 L, 1-8	9/3 9/2 9/1 9/7 9/5 9/4 9/3 9/2 9/7 Did not play 9/5	@ SF vs. TOR @ SD vs. SF @ LAD @ LAD vs. SD vs. SD os SF	L, 1-4 L, 1-3 W, 6-1 L, 2-10 W, 13-0 L, 2-8 W, 14-7 L, 2-4
2013 2014 2015 2016 2017 2018 2019 2020 2021 2022 2023 GAMES F	5/12 5/11 5/10 5/8 5/14 5/8 5/12 Did no 5/9 5/8 5/14 POSTPON	vs. PHI @ CWS vs. SD @ ATL vs. PIT vs. WAS vs. ATL it play @ NYM vs. COL vs. SF	L, 2-4 W, 5-1 W, 2-1 W, 5-3 (11) L, 4-6 L, 4-6 L, 3-5 L, 2-4 W, 4-0 W, 2-1	6/17 6/16 6/15 6/21 6/19 6/18 6/17 6/18 Did not play 6/20 6/19 6/18	@ LAA @ SD @ LAD vs. SD @ PHI @ PHI vs. NYM vs. COL vs. LAD vs. MIN vs. CLE	L, 0-2 L, 1-4 W, 6-3 W, 7-2 W, 5-1 W, 5-4 (10) L, 3-7 L, 1-8 L, 8-9 W, 7-1 L, 3-12	9/3 9/2 9/1 9/7 9/5 9/4 9/3 9/2 9/7 Did not play 9/5 9/4	@ SF vs. TOR @ SD vs. SF @ LAD @ LAD vs. SD vs. SD g SF @SD vs. COL	L, 1-4 L, 1-3 W, 6-1 L, 2-10 W, 13-0 L, 2-8 W, 14-7 L, 2-4 W, 5-0 W, 4-2
2013 2014 2015 2016 2017 2018 2019 2020 2021 2022 2023 GAMES F	5/12 5/11 5/10 5/8 5/14 5/8 5/12 Did no 5/9 5/8 5/14 POSTPON DATE	vs. PHI @ CWS vs. SD @ ATL vs. PIT vs. WAS vs. ATL t play @ NYM vs. COL vs. SF	L, 2-4 W, 5-1 W, 2-1 W, 5-3 (11) L, 4-6 L, 4-6 L, 3-5 L, 2-4 W, 4-0 W, 2-1 UBLEHEADERS	6/17 6/16 6/15 6/21 6/19 6/18 6/17 6/18 Did not play 6/20 6/19 6/19 6/18	@ LAA @ SD @ LAD vs. SD @ PHI vs. NYM vs. COL vs. LAD vs. MIN vs. CLE	L, 0-2 L, 1-4 W, 6-3 W, 7-2 W, 5-1 W, 5-4 (10) L, 3-7 L, 1-8 L, 8-9 W, 7-1 L, 3-12	9/3 9/2 9/1 9/7 9/5 9/4 9/3 9/2 9/7 Did not play 9/5 9/4	@ SF vs. TOR @ SD vs. SF @ LAD @ LAD vs. SD vs. SD vs. SD vs. SD vs. SD constant game 1	L, 1-4 L, 1-3 W, 6-1 L, 2-10 W, 13-0 L, 2-8 W, 14-7 L, 2-4 W, 5-0 W, 4-2
2013 2014 2015 2016 2017 2018 2019 2020 2021 2022 2023 GAMES F ORIGINAL I	5/12 5/11 5/10 5/8 5/14 5/8 5/12 Did no 5/9 5/8 5/14 POSTPON DATE	vs. PHI @ CWS vs. SD @ ATL vs. PIT vs. WAS vs. ATL vt play @ NYM vs. COL vs. SF NED, SUSPENDED AND DOL REASC	L, 2-4 W, 5-1 W, 2-1 W, 5-3 (11) L, 4-6 L, 4-6 L, 3-5 L, 2-4 W, 4-0 W, 2-1 UBLEHEADERS ON	6/17 6/16 6/15 6/21 6/19 6/18 6/17 6/18 Did not play 6/20 6/19 6/18 (29)	@ LAA @ SD @ LAD vs. SD @ PHI ws. NYM vs. COL vs. LAD vs. MIN vs. CLE	L, 0-2 L, 1-4 W, 6-3 W, 7-2 W, 5-1 W, 5-4 (10) L, 3-7 L, 1-8 L, 8-9 W, 7-1 L, 3-12	9/3 9/2 9/1 9/7 9/5 9/4 9/3 9/2 9/7 Did not play 9/5 9/4	@ SF vs. TOR @ SD vs. SF @ LAD ws. SD vs. SD vs. SD vs. SD vs. SD ws. COL	L, 1-4 L, 1-3 W, 6-1 L, 2-10 W, 13-0 L, 2-8 W, 14-7 L, 2-4 W, 5-0 W, 4-2
2013 2014 2015 2016 2017 2018 2019 2020 2021 2022 2023 GAMES F	5/12 5/11 5/10 5/8 5/14 5/8 5/12 Did no 5/9 5/8 5/14 POSTPON DATE	vs. PHI @ CWS vs. SD @ ATL vs. PIT vs. WAS vs. ATL t play @ NYM vs. COL vs. SF	L, 2-4 W, 5-1 W, 2-1 W, 5-3 (11) L, 4-6 L, 4-6 L, 3-5 L, 2-4 W, 4-0 W, 2-1 UBLEHEADERS ON	6/17 6/16 6/15 6/21 6/19 6/18 6/17 6/18 Did not play 6/20 6/19 6/19 6/18	@ LAA @ SD @ LAD vs. SD @ PHI ws. NYM vs. COL vs. LAD vs. MIN vs. CLE	L, 0-2 L, 1-4 W, 6-3 W, 7-2 W, 5-1 W, 5-4 (10) L, 3-7 L, 1-8 L, 8-9 W, 7-1 L, 3-12	9/3 9/2 9/1 9/7 9/5 9/4 9/3 9/2 9/7 Did not play 9/5 9/4	@ SF vs. TOR @ SD vs. SF @ LAD @ LAD vs. SD vs. SD vs. SD vs. SD vs. SD constant game 1	L, 1-4 L, 1-3 W, 6-1 L, 2-10 W, 13-0 L, 2-8 W, 14-7 L, 2-4 W, 5-0 W, 4-2
2013 2014 2015 2016 2017 2018 2019 2020 2021 2022 2023 GAMES F ORIGINAL I	5/12 5/11 5/10 5/8 5/14 5/8 5/12 Did no 5/9 5/8 5/14 POSTPON DATE STL	vs. PHI @ CWS vs. SD @ ATL vs. PIT vs. WAS vs. ATL vt play @ NYM vs. COL vs. SF NED, SUSPENDED AND DOL REASC	L, 2-4 W, 5-1 W, 2-1 W, 5-3 (11) L, 4-6 L, 4-6 L, 3-5 L, 2-4 W, 4-0 W, 2-1 UBLEHEADERS DN alin [6/17 6/16 6/15 6/21 6/19 6/18 6/17 6/18 Did not play 6/20 6/19 6/18 (29)	@ LAA @ SD @ LAD vs. SD @ PHI @ PHI vs. NYM vs. COL vs. LAD vs. MIN vs. CLE ************************************	L, 0-2 L, 1-4 W, 6-3 W, 7-2 W, 5-1 W, 5-4 (10) L, 3-7 L, 1-8 L, 8-9 W, 7-1 L, 3-12	9/3 9/2 9/1 9/7 9/5 9/4 9/3 9/2 9/7 Did not play 9/5 9/4 OME Split	@ SF vs. TOR @ SD vs. SF @ LAD ws. SD vs. SD vs. SD vs. SD vs. SD ws. COL	L, 1-4 L, 1-3 W, 6-1 L, 2-10 W, 13-0 L, 2-8 W, 14-7 L, 2-4 W, 5-0 W, 4-2
2013 2014 2015 2016 2017 2018 2019 2020 2021 2022 2023 GAMES F ORIGINAL 4/15/98 @ F	5/12 5/11 5/10 5/8 5/14 5/8 5/12 Did no 5/9 5/8 5/14 POSTPON DATE STL PHI	vs. PHI @ CWS vs. SD @ ATL vs. PIT vs. WAS vs. ATL ot play @ NYM vs. COL vs. SF NED, SUSPENDED AND DOI REASC RA RA RA	L, 2-4 W, 5-1 W, 2-1 W, 5-3 (11) L, 4-6 L, 3-5 L, 2-4 W, 4-0 W, 2-1 UBLEHEADERS DN	6/17 6/16 6/15 6/21 6/19 6/18 6/17 6/18 Did not play 6/20 6/19 6/19 6/18 29) AS Ooubleheader Ooubleheader	@ LAA @ SD @ LAD vs. SD @ PHI vs. NYM vs. COL vs. LAD vs. MIN vs. CLE ************************************	L, 0-2 L, 1-4 W, 6-3 W, 7-2 W, 5-1 W, 5-4 (10) L, 3-7 L, 1-8 L, 8-9 W, 7-1 L, 3-12	9/3 9/2 9/1 9/7 9/5 9/4 9/3 9/2 9/7 Did not play 9/5 9/4	@ SF vs. TOR @ SD vs. SF @ LAD @ LAD vs. SD vs. SD @ SF @ SD vs. COL GAME 1 L, 4-5 L, 1-11	L, 1-4 L, 1-3 W, 6-1 L, 2-10 W, 13-0 L, 2-8 W, 14-7 L, 2-4 W, 5-0 W, 4-2 GAME 2 W, 8-2 W, 12-9 (11)
2013 2014 2015 2016 2017 2018 2019 2020 2021 2022 2023 GAMES F ORIGINAL I 4/15/98 @ F 4/16/00 @ 6/16/00 @	5/12 5/11 5/10 5/8 5/14 5/8 5/12 Did no 5/9 5/8 5/14 POSTPON DATE STL PHI SF	vs. PHI @ CWS vs. SD @ ATL vs. PIT vs. WAS vs. ATL t play @ NYM vs. COL vs. SF WED, SUSPENDED AND DOI REASC Ra Ra Ra Ra	L, 2-4 W, 5-1 W, 2-1 W, 5-3 (11) L, 4-6 L, 4-6 L, 3-5 L, 2-4 W, 4-0 W, 2-1 UBLEHEADERS DN iin [iin [iiin [iiiin [iiiiin [iiiiiiin [iiiiiin [iiiiiiii [iiiiiiii [iiiiiiii [iiiiiiii	6/17 6/16 6/15 6/21 6/19 6/18 6/18 6/17 6/18 Did not play 6/20 6/19 6/18 (29) AS Coubleheader Ooubleheader Single game	@ LAA @ SD @ LAD vs. SD @ PHI vs. NYM vs. COL vs. LAD vs. MIN vs. CLE NEW DATE 4/16/98 8/20/98 9/23/00 9/25/00	L, 0-2 L, 1-4 W, 6-3 W, 7-2 W, 5-1 W, 5-4 (10) L, 3-7 L, 1-8 L, 8-9 W, 7-1 L, 3-12	9/3 9/2 9/1 9/7 9/5 9/4 9/3 9/2 9/7 Did not play 9/5 9/4	@ SF vs. TOR @ SD vs. SF @ LAD vs. SD vs. SD vs. SD vs. SD vs. COL GAME 1 L, 4-5 L, 1-11 W, 7-5 W, 6-4	L, 1-4 L, 1-3 W, 6-1 L, 2-10 W, 13-0 L, 2-8 W, 14-7 L, 2-4 W, 5-0 W, 4-2 GAME 2 W, 8-2 W, 12-9 (11)
2013 2014 2015 2016 2017 2018 2019 2020 2021 2022 2023 GAMES F 0716/100 @ 5/16/00 @ 6/16/00 @	5/12 5/11 5/10 5/8 5/14 5/8 5/12 Did no 5/9 5/8 5/14 POSTPON DATE STL PHI SF COL	vs. PHI @ CWS vs. SD @ ATL vs. PIT vs. WAS vs. ATL of play @ NYM vs. COL vs. SF VED, SUSPENDED AND DOI REASC Ra Ra Ra Ra Ra Electrical explosic	L, 2-4 W, 5-1 W, 2-1 W, 5-3 (11) L, 4-6 L, 4-6 L, 4-6 W, 2-1 UBLEHEADERS N Lin [Lin	6/17 6/16 6/15 6/21 6/19 6/18 6/18 6/17 6/18 Did not play 6/20 6/19 6/19 6/19 6/18 29) AS Doubleheader Ooubleheader Ooubleheader Single game Single game	@ LAA @ SD @ LAD vs. SD @ PHI % PHI vs. NYM vs. COL vs. LAD vs. MIN vs. CLE ************************************	L, 0-2 L, 1-4 W, 6-3 W, 7-2 W, 5-1 W, 5-4 (10) L, 3-7 L, 1-8 L, 8-9 W, 7-1 L, 3-12	9/3 9/2 9/1 9/7 9/5 9/4 9/3 9/2 9/7 Did not play 9/5 9/4 OME Split Split Split Win Win	@ SF vs. TOR @ SD vs. SF @ LAD @ LAD vs. SD ws. SD @ SF @ SD vs. COL GAME 1 L, 4-5 L, 1-11 W, 7-5 W, 6-4 W, 3-0	L, 1-4 L, 1-3 W, 6-1 L, 2-10 W, 13-0 L, 2-8 W, 14-7 L, 2-4 W, 5-0 W, 4-2 GAME 2 W, 8-2 W, 12-9 (11) L, 5-9
2013 2014 2015 2016 2017 2018 2019 2020 2021 2022 2023 GAMES F 0RIGINAL I 4/15/98 @ F 4/16/00 @ 6/16/00 @ 8/2/02 @ N	5/12 5/11 5/10 5/8 5/14 5/8 5/12 Did no 5/9 5/8 5/14 POSTPON DATE STL PHI SF C COL SD	vs. PHI @ CWS vs. SD @ ATL vs. PIT vs. WAS vs. ATL t play @ NYM vs. COL vs. SF NED, SUSPENDED AND DOI REASC Ra Ra Ra Ra Electrical explosic	L, 2-4 W, 5-1 W, 2-1 W, 5-3 (11) L, 4-6 L, 3-5 L, 2-4 W, 4-0 W, 2-1 UBLEHEADERS DN Lin	6/17 6/16 6/15 6/21 6/19 6/18 6/17 6/18 Did not play 6/20 6/19 6/19 6/18 29) AS Oubleheader Oubleheader Single game Soubleheader	@ LAA @ SD @ LAD vs. SD @ PHI vs. NYM vs. COL vs. LAD vs. MIN vs. CLE ************************************	L, 0-2 L, 1-4 W, 6-3 W, 7-2 W, 5-1 W, 5-4 (10) L, 3-7 L, 1-8 L, 8-9 W, 7-1 L, 3-12	9/3 9/2 9/1 9/7 9/5 9/4 9/3 9/2 9/7 Did not play 9/5 9/4 OME Split Split Split Win Win Weep	@ SF vs. TOR @ SD vs. SF @ LAD @ LAD vs. SD vs. SD vs. SD vs. SD vs. COL GAME 1 L, 4-5 L, 1-11 W, 7-5 W, 6-4 W, 3-0 W, 8-5 (10)	L, 1-4 L, 1-3 W, 6-1 L, 2-10 W, 13-0 L, 2-8 W, 14-7 L, 2-4 W, 5-0 W, 4-2 GAME 2 W, 8-2 W, 12-9 (11) L, 5-9
2013 2014 2015 2016 2017 2018 2019 2020 2021 2022 2023 GAMES F 0RISINAL I 4/15/98 @ F 4/16/00 @ 6/16/00 @ 6/16/00 @ 4/26/03 @	5/12 5/11 5/10 5/8 5/14 5/8 5/12 Did no 5/9 5/8 5/14 POSTPON DATE STL SHI SF COL SD NYM	vs. PHI @ CWS vs. SD @ ATL vs. PIT vs. WAS vs. ATL it play @ NYM vs. COL vs. SF IED, SUSPENDED AND DOU REASC RA RA RA RA Electrical explosic RA RA RA RA RA	L, 2-4 W, 5-1 W, 2-1 W, 5-3 (11) L, 4-6 L, 4-6 L, 3-5 L, 2-4 W, 4-0 W, 2-1 UBLEHEADERS DN in [in [in [in]	6/17 6/16 6/15 6/21 6/19 6/18 6/17 6/18 Boid not play 6/20 6/19 6/18 (29) AS Coubleheader Ooubleheader Single game Single game Ooubleheader	@ LAA @ SD @ LAD vs. SD @ PHI vs. NYM vs. COL vs. LAD vs. MIN vs. CLE ************************************	L, 0-2 L, 1-4 W, 6-3 W, 7-2 W, 5-1 W, 5-4 (10) L, 3-7 L, 1-8 L, 8-9 W, 7-1 L, 3-12	9/3 9/2 9/1 9/7 9/5 9/4 9/3 9/2 0ME Split Split Win Win veeep veep	@ SF vs. TOR @ SD vs. SF @ LAD @ LAD vs. SD vs. SD vs. SD vs. SD vs. COL GAME 1 L, 4-5 L, 1-11 W, 7-5 W, 6-4 W, 3-0 W, 8-5 (10) W, 6-1	L, 1-4 L, 1-3 W, 6-1 L, 2-10 W, 13-0 L, 2-8 W, 14-7 L, 2-4 W, 5-0 W, 4-2 GAME 2 W, 8-2 W, 12-9 (11) L, 5-9
2013 2014 2015 2016 2017 2018 2019 2020 2021 2022 2023 SAMES F ORIGINAL (4/15/98 @ F 4/16/00 @ 6/16/00	5/12 5/11 5/10 5/8 5/14 5/8 5/14 5/8 5/12 Did no 5/9 5/8 5/14 POSTPON DATE STL SHI SF COL SD NYM KC	vs. PHI @ CWS vs. SD @ ATL vs. PIT vs. WAS vs. ATL it play @ NYM vs. COL vs. SF NED, SUSPENDED AND DOD REASC Ra Ra Ra Ra Electrical explosic Ra	L, 2-4 W, 5-1 W, 2-1 W, 5-3 (11) L, 4-6 L, 4-6 L, 4-6 W, 2-1 UBLEHEADERS DIN IN I	6/17 6/16 6/15 6/21 6/19 6/18 6/17 6/18 Did not play 6/20 6/19 6/18 29) AS Coubleheader Coubleheader Single game Single game Soubleheader Single game	@ LAA @ SD @ LAD vs. SD @ PHI % PHI vs. NYM vs. COL vs. LAD vs. MIN vs. CLE *** 4/16/98 8/20/98 9/23/00 9/25/00 7/19/01 8/3/02 4/27/93 9/4/03	L, 0-2 L, 1-4 W, 6-3 W, 7-2 W, 5-1 W, 5-4 (10) L, 3-7 L, 1-8 L, 8-9 W, 7-1 L, 3-12	9/3 9/2 9/1 9/7 9/5 9/4 9/3 9/2 9/4 9/3 9/2 9/7 Did not play 9/5 9/4 OME Split Split Split Win Win weep wWin	@ SF vs. TOR @ SD vs. SF @ LAD @ LAD vs. SD vs. SD ws. SD ws. SD ws. COL GAME 1 L, 4-5 L, 1-11 W, 7-5 W, 6-4 W, 3-0 W, 8-5 (10) W, 6-1 W, 6-5 (10)	L, 1-4 L, 1-3 W, 6-1 L, 2-10 W, 13-0 L, 2-8 W, 14-7 L, 2-4 W, 5-0 W, 4-2 W, 8-2 W, 12-9 (11) L, 5-9 W, 9-2 W, 7-3
2013 2014 2015 2016 2017 2018 2019 2020 2021 2022 2023 GAMES F ORIGINAL I 4/15/98 @ F 4/16/00 @ 6/16/00 @ 6/16/03 @ 6/12/03 @	5/12 5/11 5/10 5/8 5/14 5/8 5/12 Did no 5/9 5/8 5/8 5/15 POSTPON DATE STL PHI SF COOL SD NYM NYM KC	vs. PHI @ CWS vs. SD @ ATL vs. PIT vs. WAS vs. ATL t play @ NYM vs. COL vs. SF VED, SUSPENDED AND DOL REASC Ra Ra Ra Electrical explosic Ra	L, 2-4 W, 5-1 W, 2-1 W, 5-3 (11) L, 4-6 L, 3-5 L, 2-4 W, 4-0 W, 2-1 UBLEHEADERS DN Lin [L	6/17 6/16 6/15 6/21 6/19 6/18 6/17 6/18 Did not play 6/20 6/19 6/19 6/18 29) AS Coubleheader	@ LAA @ SD @ LAD vs. SD @ PHI vs. NYM vs. COL vs. LAD vs. MIN vs. CLE ************************************	L, 0-2 L, 1-4 W, 6-3 W, 7-2 W, 5-1 W, 5-4 (10) L, 3-7 L, 1-8 L, 8-9 W, 7-1 L, 3-12	9/3 9/2 9/1 9/7 9/5 9/4 9/3 9/2 9/7 Did not play 9/5 9/4 OME Split Split Split Win Win Weep veep Win veept	@ SF vs. TOR @ SD vs. SF @ LAD @ LAD vs. SD vs. SD vs. SD vs. SD vs. COL GAME 1 L, 4-5 L, 1-11 W, 7-5 W, 6-4 W, 3-0 W, 8-5 (10) W, 6-1 W, 6-5 (10) L, 1-7	L, 1-4 L, 1-3 W, 6-1 L, 2-10 W, 13-0 L, 2-8 W, 14-7 L, 2-4 W, 5-0 W, 4-2 GAME 2 W, 8-2 W, 12-9 (11) L, 5-9 W, 7-3 L, 1-2 (10)
2013 2014 2015 2016 2017 2018 2019 2020 2021 2022 2023 GAMES F 0RISINAL I 4/15/98 @ F 4/16/00 @ 6/16/03 @ 6/12/03 @ 9/21/04 @ 6/3/05 @ F	5/12 5/11 5/10 5/8 5/14 5/8 5/12 Did no 5/9 5/8 5/14 POSTPON DATE STL PHI SF COL SD NYM KC COL PHI	vs. PHI @ CWS vs. SD @ ATL vs. PIT vs. WAS vs. ATL it play @ NYM vs. COL vs. SF IED, SUSPENDED AND DOI REASC RA	L, 2-4 W, 5-1 W, 2-1 W, 5-3 (11) L, 4-6 L, 4-6 L, 3-5 L, 2-4 W, 4-0 W, 2-1 UBLEHEADERS DN iin [ii	6/17 6/16 6/16 6/16 6/18 6/17 6/18 6/17 6/18 Did not play 6/20 6/18 29 AS Coubleheader	@ LAA @ SD @ LAD vs. SD @ PHI @ PHI vs. NYM vs. COL vs. LAD vs. MIN vs. CLE NEW DATE 4/16/98 8/20/98 9/23/00 9/25/00 9/25/00 9/25/00 9/25/00 9/25/00 9/25/00 9/25/00 9/25/00 9/25/00 9/23/04	L, 0-2 L, 1-4 W, 6-3 W, 7-2 W, 5-1 W, 5-4 (10) L, 3-7 L, 1-8 L, 8-9 W, 7-1 L, 3-12	9/3 9/2 9/1 9/7 9/5 9/4 9/3 9/2 9/7 Did not play 9/5 9/4 OME Split Split Win Win Win Weep Weep Weyt Wept Wept	@ SF vs. TOR @ SD vs. SF @ LAD @ LAD vs. SD % SF @ SF @ SF @ SD vs. COL GAME 1 L, 4-5 L, 1-11 W, 7-5 W, 6-4 W, 3-0 W, 8-5 (10) W, 6-1 W, 6-5 (10) L, 1-7 L, 6-10	L, 1-4 L, 1-3 W, 6-1 L, 2-10 W, 13-0 L, 2-8 W, 14-7 L, 2-4 W, 5-0 W, 4-2 W, 8-2 W, 12-9 (11) L, 5-9 W, 9-2 W, 7-3
2013 2014 2015 2016 2017 2018 2019 2020 2021 2022 2023 SAMES F ORIGINAL 1 4/15/98 @ 5/19/88 @ 6/16/00 @ 6/16/03 @ 6/12/03 @ 0/12/104 @ 6/3/05 @ P 5/11/106 @ 5/3/05 @ P 5/11/106	5/12 5/11 5/10 5/8 5/14 5/8 5/12 Did no 5/9 5/8 5/14 POSTED POSTED PHI SF COOL SD NYM KC COL PHI PDIT	vs. PHI @ CWS vs. SD @ ATL vs. PIT vs. WAS vs. ATL it play @ NYM vs. COL vs. SF VED, SUSPENDED AND DOI REASC Ra Ra Ra Ra Electrical explosic Ra	L, 2-4 W, 5-1 W, 2-1 W, 5-3 (11) L, 4-6 L, 3-5 L, 2-4 W, 4-0 W, 2-1 UBLEHEADERS ON ini in i	6/17 6/16 6/15 6/21 6/19 6/18 6/17 6/18 Did not play 6/20 6/19 6/18 29) AS Coubleheader Coubleheader Single game Coubleheader	@ LAA @ SD @ LAD vs. SD @ PHI	L, 0-2 L, 1-4 W, 6-3 W, 7-2 W, 5-1 W, 5-4 (10) L, 3-7 L, 1-8 L, 8-9 W, 7-1 L, 3-12	9/3 9/2 9/1 9/7 9/5 9/4 9/3 9/2 9/7 Did not play 9/5 9/8 OME Split Split Split Win Win Weep Veep Veep Vey Win Win Wey Win Wey Win Win Wey Win Wey Win Wey Win Wey Win	@ SF vs. TOR @ SD vs. SF @ LAD @ LAD vs. SD vs. SD vs. SD vs. SD ws. COL GAME 1 L, 4-5 L, 1-11 W, 7-5 W, 6-4 W, 3-0 W, 8-5 (10) L, 1-7 L, 6-10 W, 5-4 (11)	L, 1-4 L, 1-3 W, 6-1 L, 2-10 W, 13-0 L, 2-8 W, 14-7 L, 2-4 W, 5-0 W, 4-2 W, 8-2 W, 12-9 (11) L, 5-9 L, 1-2 (10) L, 3-5
2013 2014 2015 2016 2017 2018 2019 2020 2021 2022 2023 GAMES F 0RISINAL I 4/15/98 @ F 4/16/00 @ 6/16/03 @ 6/12/03 @ 9/21/04 @ 6/3/05 @ F	5/12 5/11 5/10 5/8 5/14 5/8 5/12 Did no 5/9 5/8 5/14 POSTED POSTED PHI SF COOL SD NYM KC COL PHI PDIT	vs. PHI @ CWS vs. SD @ ATL vs. PIT vs. WAS vs. ATL it play @ NYM vs. COL vs. SF IED, SUSPENDED AND DOI REASC RA	L, 2-4 W, 5-1 W, 2-1 W, 5-3 (11) L, 4-6 L, 3-5 L, 2-4 W, 4-0 W, 2-1 UBLEHEADERS DN Lin [Lin	6/17 6/16 6/15 6/21 6/19 6/18 6/17 6/18 Did not play 6/20 6/19 6/19 6/18 29) AS Oubleheader Oubleheader Oubleheader Single game	@ LAA @ SD @ LAD vs. SD @ PHI vs. NYM vs. COL vs. LAD vs. MIN vs. CLE ************************************	L, 0-2 L, 1-4 W, 6-3 W, 7-2 W, 5-1 W, 5-4 (10) L, 3-7 L, 1-8 L, 8-9 W, 7-1 L, 3-12	9/3 9/2 9/1 9/7 9/5 9/4 9/3 9/2 9/7 Did not play 9/5 9/4 OME Split Split Win Win Win Weep Weep Weyt Wept Wept	@ SF vs. TOR @ SD vs. SF @ LAD @ LAD vs. SD vs. SD vs. SD vs. SD vs. COL GAME 1 L, 4-5 L, 1-11 W, 7-5 W, 6-4 W, 3-0 W, 8-5 (10) W, 6-1 W, 6-5 (10) L, 1-7 L, 6-10 W, 5-4 (11) W, 5-4 (11) W, 4-2	L, 1-4 L, 1-3 W, 6-1 L, 2-10 W, 13-0 L, 2-8 W, 14-7 L, 2-4 W, 5-0 W, 4-2 W, 8-2 W, 8-2 W, 12-9 (11) L, 5-9 W, 7-3 L, 1-2 (10) L, 3-5 W, 13-9
2013 2014 2015 2016 2017 2018 2019 2020 2021 2022 2023 SAMES F ORIGINAL 1 4/15/98 @ 5/19/88 @ 6/16/00 @ 6/16/03 @ 6/12/03 @ 0/12/104 @ 6/3/05 @ P 5/11/106 @ 5/3/05 @ P 5/11/106	5/12 5/11 5/10 5/8 5/14 5/8 5/12 Did no 5/9 5/8 5/14 POSTPON DATE STL PHI SF COL SD NYM NYM KC COL PHI PIT	vs. PHI @ CWS vs. SD @ ATL vs. PIT vs. WAS vs. ATL it play @ NYM vs. COL vs. SF VED, SUSPENDED AND DOI REASC Ra Ra Ra Ra Electrical explosic Ra	L, 2-4 W, 5-1 W, 2-1 W, 5-3 (11) L, 4-6 L, 3-5 L, 2-4 W, 4-0 W, 2-1 UBLEHEADERS DN Lin [Lin	6/17 6/16 6/15 6/21 6/19 6/18 6/17 6/18 Did not play 6/20 6/19 6/18 29) AS Coubleheader Coubleheader Single game Coubleheader	@ LAA @ SD @ LAD vs. SD @ PHI vs. NYM vs. COL vs. LAD vs. MIN vs. CLE ************************************	L, 0-2 L, 1-4 W, 6-3 W, 7-2 W, 5-1 W, 5-4 (10) L, 3-7 L, 1-8 L, 8-9 W, 7-1 L, 3-12	9/3 9/2 9/1 9/7 9/5 9/4 9/3 9/2 9/7 Did not play 9/5 9/8 OME Split Split Split Win Win Weep Veep Veep Vey Win Win Wey Win Wey Win Win Wey Win Wey Win Wey Win Wey Win	@ SF vs. TOR @ SD vs. SF @ LAD @ LAD vs. SD vs. SD vs. SD vs. SD ws. COL GAME 1 L, 4-5 L, 1-11 W, 7-5 W, 6-4 W, 3-0 W, 8-5 (10) L, 1-7 L, 6-10 W, 5-4 (11)	L, 1-4 L, 1-3 W, 6-1 L, 2-10 W, 13-0 L, 2-8 W, 14-7 L, 2-4 W, 5-0 W, 4-2 W, 8-2 W, 12-9 (11) L, 5-9 L, 1-2 (10) L, 3-5
2013 2014 2015 2016 2017 2018 2019 2020 2021 2022 2023 GAMES F 4/15/98 @ F 4/16/00 @ 6/16/03 @ 6/16/03 @ 6/12/03 @ 9/21/04 @ 6/3/05 @ F 5/11/06 @ 6/2/06 @ A	5/12 5/11 5/10 5/8 5/14 5/8 5/12 Did no 5/9 5/8 5/14 POSTPON DATE STL SHI SF COL SD NYM NYM KC COL PHI PIT ATL PHI SCOL	vs. PHI @ CWS vs. SD @ ATL vs. PIT vs. WAS vs. ATL It play @ NYM vs. COL vs. SF NED, SUSPENDED AND DOL REASC Ra Ra Ra Electrical explosic Ra	L, 2-4 W, 5-1 W, 2-1 W, 5-3 (11) L, 4-6 L, 4-6 L, 3-5 L, 2-4 W, 4-0 W, 2-1 UBLEHEADERS DN in [in	6/17 6/16 6/15 6/21 6/19 6/18 6/17 6/18 Did not play 6/20 6/19 6/19 6/18 29) AS Oubleheader Oubleheader Oubleheader Single game	@ LAA @ SD @ LAD vs. SD @ PHI @ PHI vs. NYM vs. COL vs. LAD vs. MIN vs. CLE *** 4/16/98 8/20/98 9/23/00 9/25/0	L, 0-2 L, 1-4 W, 6-3 W, 7-2 W, 5-1 W, 5-4 (10) L, 3-7 L, 1-8 L, 8-9 W, 7-1 L, 3-12	9/3 9/2 9/1 9/7 9/5 9/4 9/3 9/3 9/2 9/7 Did not play 9/5 9/4 OME Split Split Split Win Win veep Win veept Win veept Win veept Win veept Win veept Split Win veept Split	@ SF vs. TOR @ SD vs. SF @ LAD @ LAD vs. SD @ SF @ SD vs. SD @ SF @ SD vs. COL GAME 1 L, 4-5 L, 1-11 W, 7-5 W, 6-4 W, 3-0 W, 8-5 (10) L, 1-7 L, 6-10 W, 5-4 (11) W, 4-2 W, 10-2	L, 1-4 L, 1-3 W, 6-1 L, 2-10 W, 13-0 L, 2-8 W, 14-7 L, 2-4 W, 5-0 W, 4-2 W, 8-2 W, 8-2 W, 12-9 (11) L, 5-9 W, 7-3 L, 1-2 (10) L, 3-5 W, 13-9
2013 2014 2015 2016 2017 2018 2019 2020 2021 2022 2023 GAMES F ORIGINAL I 4/15/98 @ F 4/16/00 @ 6/16/00 @ 6/12/03 @ 6/12/03 @ 6/12/03 @ 6/12/06 @ F 5/11/06 @ 6/12/06 @ F	5/12 5/110 5/8 5/14 5/8 5/12 Did no 5/9 5/8 5/12 Did no 5/9 5/8 5/14 POSTPON DATE STL POHI SF COL SD NYM NYM EC COL PHI EC COL COL COL COL COL COL COL COL COL CO	vs. PHI @ CWS vs. SD @ ATL vs. PIT vs. WAS vs. ATL it play @ NYM vs. COL vs. SF IED, SUSPENDED AND DOI REASI Ra Ra Ra Ra Electrical explosic Ra	L, 2-4 W, 5-1 W, 2-1 W, 5-3 (11) L, 4-6 L, 3-5 L, 2-4 W, 4-0 W, 2-1 UBLEHEADERS DN iiin	6/17 6/16 6/16 6/16 6/17 6/21 6/18 6/17 6/18 Did not play 6/20 6/18 6/18 Coubleheader Coubleheader Coubleheader Single game Coubleheader Single game Coubleheader Single game Coubleheader Single game Coubleheader Coubleheader Coubleheader Coubleheader Coubleheader Coubleheader Coubleheader Coubleheader	@ LAA @ SD @ LAD vs. SD @ PHI	L, 0-2 L, 1-4 W, 6-3 W, 7-2 W, 5-1 W, 5-4 (10) L, 3-7 L, 1-8 L, 8-9 W, 7-1 L, 3-12 Sv Sv Sv	9/3 9/2 9/1 9/7 9/5 9/4 9/3 9/2 9/7 Did not play 9/5 9/4 OME Split Split Split Win Win Weep weep Win weept wept wept wept wept wept wept weep	@ SF vs. TOR @ SD vs. SF @ LAD @ LAD vs. SD vs. SD vs. SD vs. SD vs. COL GAME 1 L, 4-5 L, 1-11 W, 7-5 W, 6-4 W, 3-0 W, 8-5 (10) W, 6-1 W, 6-5 (10) L, 1-7 L, 6-10 W, 5-4 (11) W, 5-4 (11) W, 4-2	L, 1-4 L, 1-3 W, 6-1 L, 2-10 W, 13-0 L, 2-8 W, 14-7 L, 2-4 W, 5-0 W, 4-2 W, 8-2 W, 12-9 (11) L, 5-9 W, 7-3 L, 1-2 (10) L, 3-5 L, 3-5 L, 3-7 L, 3-7
2013 2014 2015 2016 2017 2018 2019 2020 2021 2022 2023 GAMES F ORIGINAL I 4/15/98 @ F 4/16/00 @ 6/16/00 @ 6/16/03 @ 6/12/03 @ 9/21/04 @ 6/3/05 @ F 5/11/06 @ 6/2/06 @ A 8/2/06 @ O 5/17/09 @ V 5/17/09 @ V	5/12 5/11 5/18 5/18 5/12 Did no 5/8 5/12 Did no 5/9 5/8 5/8	vs. PHI @ CWS vs. SD @ ATL vs. PIT vs. WAS vs. ATL It play @ NYM vs. COL vs. SF NED, SUSPENDED AND DOL REASC Ra Ra Ra Ra Electrical explosic Ra	L, 2-4 W, 5-1 W, 2-1 W, 5-3 (11) L, 4-6 L, 3-5 L, 2-4 W, 4-0 W, 2-1 UBLEHEADERS DN June 1	6/17 6/16 6/15 6/21 6/19 6/18 6/17 6/18 Did not play 6/20 6/19 6/19 6/18 29) AS Oubleheader Oubleheader Single game	@ LAA @ SD @ LAD vs. SD @ PHI vs. NYM vs. COL vs. LAD vs. MIN vs. CLE NEW DATE	L, 0-2 L, 1-4 W, 6-3 W, 7-2 W, 5-1 W, 5-4 (10) L, 3-7 L, 1-8 L, 8-9 W, 7-1 L, 3-12	9/3 9/2 9/1 9/7 9/5 9/4 9/3 9/2 9/7 Did not play 9/5 9/4 OME Split Split Split Win Win Weep veep Win veept veept wept wept veept Split veep Split Veep Split Veep Split Veep Veep Split Veep Veep Split Veep Veep Split Veep Loss	@ SF vs. TOR @ SD vs. SF @ LAD @ LAD vs. SD vs. SD vs. SD vs. SD vs. COL GAME 1 L, 4-5 L, 1-11 W, 7-5 W, 6-4 W, 3-0 W, 8-5 (10) L, 1-7 L, 6-10 W, 5-4 (11) W, 4-2 W, 10-2 L, 6-7 (11) L, 4-9	L, 1-4 L, 1-3 W, 6-1 L, 2-10 W, 13-0 L, 2-8 W, 14-7 L, 2-4 W, 5-0 W, 4-2 GAME 2 W, 8-2 W, 12-9 (11) L, 5-9 W, 7-3 L, 1-2 (10) L, 3-5 W, 13-9 L, 3-7 L, 3-4
2013 2014 2015 2016 2017 2018 2019 2020 2021 2022 2023 GAMES F ORIGINAL I 4/15/98 @ F 4/16/00 @ 6/16/00 @ 6/16/03 @ 6/12/03 @ 9/21/04 @ 6/3/05 @ F 5/11/06 @ V 5/11/06 @ V 5/11/06 @ V 5/11/09 @ 5/11/09 @	5/12 5/10 5/8 5/12 Did no 5/9 5/9	vs. PHI @ CWS vs. SD @ ATL vs. PIT vs. WAS vs. ATL it play @ NYM vs. COL vs. SF IED, SUSPENDED AND DOU REASI RA	L, 2-4 W, 5-1 W, 2-1 W, 5-3 (11) L, 4-6 L, 4-6 L, 3-5 L, 2-4 W, 4-0 W, 2-1 UBLEHEADERS DN in [iin	6/17 6/16 6/16 6/16 6/15 6/21 6/21 6/18 6/17 6/18 Did not play 6/20 6/18 6/18 Coubleheader Coubleheader Coubleheader Coubleheader Single game Coubleheader Single game Coubleheader	@ LAA @ SD @ LAD vs. SD @ PHI @ PHI vs. NYM vs. COL vs. LAD vs. MIN vs. CLE *** 4/16/98 8/20/98 9/23/00 9/25/00 9/25/00 9/25/00 9/25/00 6/19/06 6/3/06 8/3/06 8/3/06 8/3/06 8/3/06 8/17/09 5/20/09	L, 0-2 L, 1-4 W, 6-3 W, 7-2 W, 5-1 W, 5-4 (10) L, 3-7 L, 1-8 L, 8-9 W, 7-1 L, 3-12	9/3 9/2 9/1 9/7 9/5 9/4 9/3 9/3 9/2 9/7 Did not play 9/5 9/4 OME Split Split Split Win Win Weep Win veep Win veept Wept Wept Veept Split Wept Loss Split	@ SF vs. TOR @ SD vs. SF @ LAD @ LAD vs. SD @ SF @ SD vs. SCOL GAME 1 L, 4-5 L, 1-11 W, 7-5 W, 6-4 W, 3-0 W, 8-5 (10) L, 1-7 L, 6-10 W, 5-4 (11) W, 4-2 W, 10-2 L, 6-7 (11) L, 4-9 L, 6-8	L, 1-4 L, 1-3 W, 6-1 L, 2-10 W, 13-0 L, 2-8 W, 14-7 L, 2-4 W, 5-0 W, 4-2 W, 8-2 W, 12-9 (11) L, 5-9 W, 7-3 L, 1-2 (10) L, 3-5 L, 3-7 L, 3-7 L, 3-4 W, 11-9 (13)
2013 2014 2015 2016 2017 2018 2019 2020 2021 2022 2023 GAMES F 0RIGINAL I 4/15/98 @ 5/18/98 @ 1/18/01 @ 8/2/02 @ N 4/26/03 @ 6/12/03 @ 6/12/03 @ 9/21/04 @ 6/2/05 @ P 8/2/06 @ C 9/1/06 @ C 6/12/06 @ 6/12/06	5/12 5/12 5/13 5/8 5/14 5/8 5/12 Did no 5/9 5/9 5/8 5/12 Did no 5/14 STL 	vs. PHI @ CWS vs. SD @ ATL vs. SD @ ATL vs. PIT vs. WAS vs. ATL of play @ NYM vs. COL vs. SF NED, SUSPENDED AND DOI REASC Ra Ra Ra Electrical explosis Ra	L, 2-4 W, 5-1 W, 2-1 W, 5-3 (11) L, 4-6 L, 3-5 L, 2-4 W, 4-0 W, 2-1 UBLEHEADERS IN III III III III III III III III I	6/17 6/16 6/16 6/15 6/21 6/19 6/18 6/17 6/18 Did not play 6/20 6/19 6/18 29) AS Coubleheader Coubleheader Coubleheader Single game Coubleheader Single game Coubleheader Single game Coubleheader Single game Coubleheader	@ LAA @ SD @ LAD vs. SD @ PHI vs. NYM vs. COL vs. LAD vs. MIN vs. CLE **NEW DATE* 4/16/98 8/20/98 9/23/00 9/25/00 7/19/01 8/3/02 4/27/03 9/4/03 9/23/04 6/4/05 6/3/06 8/3/06 8/3/06 8/3/06 9/2/06 8/17/09 5/20/09 5/24/11	L, 0-2 L, 1-4 W, 6-3 W, 7-2 W, 5-1 W, 5-4 (10) L, 3-7 L, 1-8 L, 8-9 W, 7-1 L, 3-12	9/3 9/2 9/1 9/7 9/5 9/4 9/3 9/2 9/7 Did not play 9/5 Split Split Split Win Win weep weep weep weep split Win wept wept work work Loss Split Split	@ SF vs. TOR @ SD vs. SF @ LAD vs. SD @ LAD vs. SD vs. SD vs. SD vs. SCOL GAME 1 L, 4-5 L, 1-11 W, 7-5 W, 6-4 W, 3-0 W, 8-5 (10) W, 6-1 W, 6-5 (10) L, 1-7 L, 6-10 W, 5-4 (11) W, 4-2 W, 10-2 L, 6-7 (11) L, 4-9 L, 6-8 L, 4-12	L, 1-4 L, 1-3 W, 6-1 L, 2-10 W, 13-0 L, 2-8 W, 14-7 L, 2-4 W, 5-0 W, 4-2 GAME 2 W, 8-2 W, 12-9 (11) L, 3-5 L, 1-2 (10) L, 3-5 W, 13-9 L, 3-7 L, 3-4 W, 11-9 (13) W, 5-2
2013 2014 2015 2016 2017 2018 2019 2020 2021 2022 2023 GAMES F ORIGINAL I 4/15/98 @ F 4/16/00 @ 6/16/00 @ 6/16/03 @ 6/12/03 @ 9/21/04 @ 6/3/05 @ F 5/17/09 @ 8/2/06 @ 0 5/18/09 @ 4/3/11 @ 0 8/23/12 vs	5/12 5/11 5/18 5/18 5/12 Did no 5/8 5/12 Did no 5/9 5/8 5/15 5/8 5/15 5/8 5/15 5/8 5/15 5/8 5/15 5/8 	vs. PHI @ CWS vs. SD @ ATL vs. PIT vs. WAS vs. ATL It play @ NYM vs. COL vs. SF WED, SUSPENDED AND DOU REASC RA	L, 2-4 W, 5-1 W, 2-1 W, 5-3 (11) L, 4-6 L, 3-5 L, 2-4 W, 4-0 W, 2-1 UBLEHEADERS DN Lin [Lin	6/17 6/16 6/15 6/21 6/19 6/18 6/17 6/18 Did not play 6/20 6/19 6/19 6/18 29) AS Oubleheader	@ LAA @ SD @ LAD vs. SD @ PHI vs. NYM vs. COL vs. LAD vs. MIN vs. CLE NEW DATE	L, 0-2 L, 1-4 W, 6-3 W, 7-2 W, 5-1 W, 5-4 (10) L, 3-7 L, 1-8 L, 8-9 W, 7-1 L, 3-12	9/3 9/2 9/1 9/7 9/5 9/4 9/3 9/2 9/7 Did not play 9/5 9/4 OME Split Split Win Weep weep Win weet wept wept wept wept begin split Win Win Weep Split Split Weep Split Weep	@ SF vs. TOR @ SD vs. SF @ LAD @ LAD vs. SD vs. SD vs. SD vs. SD vs. COL GAME 1 L, 4-5 L, 1-11 W, 7-5 W, 6-4 W, 3-0 W, 8-5 (10) W, 6-1 W, 6-5 (10) L, 1-7 L, 6-10 W, 5-4 (11) W, 4-2 W, 10-2 L, 6-7 (11) L, 4-9 L, 6-8 L, 4-12 W, 3-2	L, 1-4 L, 1-3 W, 6-1 L, 2-10 W, 13-0 L, 2-8 W, 14-7 L, 2-4 W, 5-0 W, 4-2 GAME 2 W, 8-2 W, 12-9 (11) L, 5-9 W, 7-3 L, 1-2 (10) L, 3-5 W, 13-9 L, 3-7 L, 3-4 W, 11-9 (13) W, 5-2 W, 3-0
2013 2014 2015 2016 2017 2018 2019 2020 2021 2022 2023 GAMES F ORIGINAL I 4/15/98 @ F 4/16/00 @ 6/16/00 @ 6/12/05 @ F 5/11/06 @ V 5/11/06 @ V 5/11/06 @ V 5/11/06 @ V 4/26/13 @ 6/2/05 @ F 5/11/06 @ V 5/11/06 @ V 5/11/06 @ V 5/11/09 @ S 5/11/09 @ S 5/11/09 @ S 5/11/09 @ S 6/2/13 v 5/2/13 v 5/27/13 v	5/12 5/10 5/8 5/12 Did no 5/9 5/9 5/8 5/12 5/9 5/8 5/12 5/9 	vs. PHI @ CWS vs. SD @ ATL vs. PIT vs. WAS vs. ATL It play @ NYM vs. COL vs. SF IED, SUSPENDED AND DOI REASI Ra	L, 2-4 W, 5-1 W, 2-1 W, 5-3 (11) L, 4-6 L, 4-6 L, 3-5 L, 2-4 W, 4-0 W, 2-1 UBLEHEADERS DN Inin [6/17 6/16 6/16 6/15 6/21 6/21 6/18 6/17 6/18 Did not play 6/20 6/19 6/18 Did not play 6/19 6/18 Did not play 6/19 6/18 Did not play 6/19 6/19 6/19 AS Doubleheader Single game Oubleheader Oubleheader Oubleheader Oubleheader Oubleheader Oubleheader	@ LAA @ SD @ LAD vs. SD @ PHI	L, 0-2 L, 1-4 W, 6-3 W, 7-2 W, 5-1 W, 5-4 (10) L, 3-7 L, 1-8 L, 8-9 W, 7-1 L, 3-12 OUTC	9/3 9/2 9/1 9/7 9/5 9/4 9/3 9/3 9/2 9/4 9/3 9/7 Did not play 9/5 9/8 OME Split Split Split Win Win Weep Win Weet Weep Win Weep Win Weep Split Weep Win Weep Weep Win Weep Weep Weep Win Weep Weep Weep Weep Weep Weep Weep Wee	@ SF vs. TOR @ SD vs. SP @ LAD vs. SP @ LAD vs. SD @ LAD vs. SD @ SF @ SD vs. COL GAME 1 L, 4-5 L, 1-11 W, 7-5 W, 6-4 W, 3-0 W, 8-5 (10) L, 1-7 L, 6-10 W, 5-4 (11) W, 4-2 W, 10-2 L, 6-7 (11) L, 4-9 L, 6-8 L, 4-12 W, 3-2 W, 3-2 W, 5-3	L, 1-4 L, 1-3 W, 6-1 L, 2-10 W, 13-0 L, 2-8 W, 14-7 L, 2-4 W, 5-0 W, 4-2 W, 8-2 W, 12-9 (11) L, 5-9 W, 7-3 L, 1-2 (10) L, 3-5 L, 3-7 L, 3-4 W, 11-9 (13) W, 5-2 W, 5-2 W, 11-9 (13) W, 5-2 W, 5-3 V, 11-9 (13) W, 5-2 W, 5-4
2013 2014 2015 2016 2017 2018 2019 2020 2021 2022 2023 GAMES F ORIGINAL I 4/15/98 @ 5/19/98 @ 6/16/00 @ 7/18/01 @ 8/2/02 @ N 4/26/03 @ 6/12/03 @ 6/12/03 @ 9/21/04 @ 6/3/05 @ F 5/11/06 @ 6/2/05 @ P 5/11/09 @ 6/12/05 @ P 5/11/09 @ 6/2/05 @ P 5/17/09 @ 5/18/09 @ 4/2/11/19 @ 6/3/11/19 @	5/12 5/12 5/13 5/8 5/14 5/8 5/12 Did no 5/9 5/8 5/19 5/9 5/8 5/19 Did no 5/19 STL PHI PHI COL COL PHI PHI ATL COL N. S. MIA N. S. MIA COL N. S. MIA N.	vs. PHI @ CWS vs. SD @ ATL vs. SD @ ATL vs. PIT vs. WAS vs. ATL of play @ NYM vs. COL vs. SF NED, SUSPENDED AND DOI REASC Ra Ra Ra Electrical explosis Ra	L, 2-4 W, 5-1 W, 2-1 W, 5-3 (11) L, 4-6 L, 3-5 L, 2-4 W, 4-0 W, 2-1 UBLEHEADERS IN III III III III III III III III I	6/17 6/16 6/16 6/15 6/21 6/19 6/18 6/18 6/17 6/18 Did not play 6/20 6/19 6/18 29) AS Coubleheader Coubleheader Single game Coubleheader Single game Coubleheader Single game Coubleheader	@ LAA @ SD @ LAD vs. SD @ PHI vs. NYM vs. COL vs. LAD vs. MIN vs. CLE **NEW DATE* 4/16/98 8/20/98 9/23/00 9/25/00 7/19/01 8/3/02 4/27/03 9/4/03 9/23/06 6/3/06 8/3/06 8/3/06 8/3/06 8/3/06 9/2/06 8/17/09 5/20/09 5/24/11 8/22/12 N/A 5/25/14	L, 0-2 L, 1-4 W, 6-3 W, 7-2 W, 5-1 W, 5-4 (10) L, 3-7 L, 1-8 L, 8-9 W, 7-1 L, 3-12	9/3 9/2 9/1 9/7 9/5 9/4 9/3 9/2 9/7 Did not play 9/5 Split Split Split Win Win Weep Weep Weept Wept Wept Wept Split Win Win Weep Weep Split	@ SF vs. TOR @ SD vs. SF @ LAD vs. SP @ LAD vs. SD vs. SD vs. SD vs. SCOL GAME 1 L, 4-5 L, 1-11 W, 7-5 W, 6-4 W, 3-0 W, 8-5 (10) W, 6-1 W, 6-5 (10) L, 1-7 L, 6-10 W, 5-4 (11) W, 4-2 W, 10-2 L, 6-7 (11) L, 4-9 L, 6-8 L, 4-12 W, 3-2 W, 5-3 W, 2-1	L, 1-4 L, 1-3 W, 6-1 L, 2-10 W, 13-0 L, 2-8 W, 14-7 L, 2-4 W, 5-0 W, 4-2 GAME 2 W, 8-2 W, 12-9 (11) L, 5-9 L, 5-9 L, 1-2 (10) L, 3-5 W, 13-9 L, 3-7 L, 3-4 W, 11-9 (13) W, 5-2 W, 3-0 W, 5-4 L, 2-4
2013 2014 2015 2016 2017 2018 2019 2020 2021 2022 2023 GAMES F ORIGINAL I 4/15/98 @ F 4/16/00 @ 6/16/00 @ 6/16/03 @ 6/12/03 @ 6/12/03 @ 9/21/04 @ 6/3/05 @ F 5/17/09 @ 5/18/09 @ 4/3/11 @ C 8/23/12 v 5/27/13 vs 5/23/14 @	5/12 5/11 5/18 5/18 5/12 Did no 5/8 5/12 Did no 5/9 5/8 5/15 5/8 5	vs. PHI @ CWS vs. SD @ ATL vs. PIT vs. WAS vs. ATL It play @ NYM vs. COL vs. SF WED, SUSPENDED AND DOU REASC Ra	L, 2-4 W, 5-1 W, 2-1 W, 5-3 (11) L, 4-6 L, 3-5 L, 2-4 W, 4-0 W, 2-1 UBLEHEADERS DN Lin [Lin	6/17 6/16 6/16 6/16 6/16 6/17 6/21 6/18 6/17 6/18 Did not play 6/20 6/18 29) AS Coubleheader	@ LAA @ SD @ LAD vs. SD @ PHI vs. NYM vs. COL vs. LAD vs. MIN vs. CLE NEW DATE	L, 0-2 L, 1-4 W, 6-3 W, 7-2 W, 5-1 W, 5-4 (10) L, 3-7 L, 1-8 L, 8-9 W, 7-1 L, 3-12	9/3 9/2 9/1 9/7 9/5 9/4 9/3 9/2 9/7 Did not play 9/5 Split Split Win weep weep Win weet wept wept teep Split Loss Split Loss Split Loss Split	@ SF vs. TOR @ SD vs. SF @ LAD @ LAD vs. SD vs. SD vs. SD vs. SD vs. COL GAME 1 L, 4-5 L, 1-11 W, 7-5 W, 6-4 W, 3-0 W, 8-5 (10) W, 6-1 W, 6-5 (10) L, 1-7 L, 6-10 W, 5-4 (11) W, 4-2 W, 10-2 L, 6-7 (11) L, 4-9 L, 6-8 L, 4-12 W, 3-2 W, 5-3 W, 2-1 L, 2-3	L, 1-4 L, 1-3 W, 6-1 L, 2-10 W, 13-0 L, 2-8 W, 14-7 L, 2-4 W, 5-0 W, 4-2 GAME 2 W, 8-2 W, 12-9 (11) L, 5-9 W, 7-3 L, 1-2 (10) L, 3-5 W, 13-9 L, 3-7 L, 3-4 W, 11-9 (13) W, 5-2 W, 3-0 W, 5-4 W, 1-0
2013 2014 2015 2016 2017 2018 2019 2020 2021 2022 2023 GAMES F ORIGINAL I 4/15/98 @ F 4/16/00 @ 6/16/03 @ 6/12/03 @ 9/21/04 @ 6/3/05 @ F 5/11/06 @ 0/5/11/06 @ 0	5/12 5/10 5/8 5/12 Did no 5/9 5/8 5/12 ST ST ST ST ST ST ST ST	vs. PHI @ CWS vs. SD @ ATL vs. PIT vs. WAS vs. ATL it play @ NYM vs. COL vs. SF IED, SUSPENDED AND DOU REASI RA	L, 2-4 W, 5-1 W, 2-1 W, 5-3 (11) L, 4-6 L, 3-5 L, 2-4 W, 4-0 W, 2-1 UBLEHEADERS	6/17 6/16 6/16 6/15 6/21 6/21 6/18 6/18 6/17 6/18 Did not play 6/20 6/19 6/18 Coubleheader Oubleheader Oubleheader Single game Oubleheader Oubleheader Oubleheader Oubleheader Oubleheader Oubleheader Oubleheader Oubleheader Oubleheader	@ LAA @ SD @ LAD vs. SD @ PHI	L, 0-2 L, 1-4 W, 6-3 W, 7-2 W, 5-1 W, 5-4 (10) L, 3-7 L, 1-8 L, 8-9 W, 7-1 L, 3-12 OUTC	9/3 9/2 9/1 9/7 9/5 9/4 9/3 9/3 9/4 9/3 9/2 9/7 Did not play 9/5 9/8 OME Split Split Split Win Win Weep Win veet Win veet Win toeep Win toeep Split Split Split Split Win Win Split Split Win Win Veep Win Veep Win Veep Split	@ SF vs. TOR @ SD vs. SP @ LAD vs. SP @ LAD vs. SD @ LAD vs. SD @ SF @ SD vs. COL GAME 1 L, 4-5 L, 1-11 W, 7-5 W, 6-4 W, 3-0 W, 8-5 (10) L, 1-7 L, 6-10 W, 5-4 (11) W, 4-2 W, 10-2 L, 6-7 (11) L, 4-9 L, 6-8 L, 4-12 W, 3-2 W, 5-3 W, 2-1 L, 2-3 W, 2-1 L, 2-3 W, 13-7	L, 1-4 L, 1-3 W, 6-1 L, 2-10 W, 13-0 L, 2-8 W, 14-7 L, 2-4 W, 5-0 W, 4-2 GAME 2 W, 8-2 W, 12-9 (11) L, 5-9 L, 3-5 L, 1-2 (10) L, 3-5 W, 13-9 L, 3-7 L, 3-4 W, 11-9 (13) W, 5-2 W, 5-4 L, 2-4 W, 1-0 W, 5-1
2013 2014 2015 2016 2017 2018 2019 2020 2021 2022 2023 GAMES F 0RIGINAL I 4/15/98 @ F 4/16/00 @ 7/18/01 @ 8/2/02 @ N 4/26/03 @ 6/12/03 @ 9/21/04 @ 6/2/05 @ F 8/2/06 @ C 8/23/12 vs 5/11/06 @ C 8/23/12 vs 5/21/3 vs 5/23/14 @ 8/2/14 @ 5/4/15 @ C 5/5/15 @ C 5/4/15 @ C 5/4/15 @ C 5/5/15 @ C	5/12 5/13 5/10 5/8 5/14 5/8 5/12 Did no 5/9 5/8 5/12 Did no 5/14 STL PIDSTEON KC COL HIP FILA COL N. S. MIAN N.	vs. PHI @ CWS vs. SD @ ATL vs. PIT vs. WAS vs. ATL t play @ NYM vs. COL vs. SF WED, SUSPENDED AND DOI REASC Ra Ra Ra Ra Electrical explosic Ra	L, 2-4 W, 5-1 W, 2-1 W, 5-3 (11) L, 4-6 L, 3-5 L, 2-4 W, 4-0 W, 2-1 UBLEHEADERS DN inin [6/17 6/16 6/16 6/15 6/21 6/19 6/18 6/18 6/17 6/18 Did not play 6/20 6/19 6/18 29) AS Coubleheader Coubleheader Single game Coubleheader Single game Coubleheader Single game Coubleheader	@ LAA @ SD @ LAD vs. SD @ PHI vs. NYM vs. COL vs. LAD vs. MIN vs. CLE **NEW DATE* 4/16/98 8/20/98 9/23/00 9/25/00 7/19/01 8/3/02 4/27/03 9/4/03 9/23/06 6/3/06 6/3/06 6/3/06 6/3/06 6/3/06 6/3/06 8/3/06 9/2/06 8/17/09 5/20/09 5/24/11 8/22/12 N/A 5/25/14 8/13/14 5/6/15	L, 0-2 L, 1-4 W, 6-3 W, 7-2 W, 5-1 W, 5-4 (10) L, 3-7 L, 1-8 L, 8-9 W, 7-1 L, 3-12	9/3 9/2 9/1 9/7 9/5 9/4 9/3 9/2 9/7 Did not play 9/5 Split Split Win Win weep weep weept veept seep Split sp	@ SF vs. TOR @ SD vs. SF @ LAD @ LAD vs. SD vs. SD vs. SD vs. SD vs. SD vs. COL GAME 1 L, 4-5 L, 1-11 W, 7-5 W, 6-4 W, 3-0 W, 8-5 (10) W, 6-1 W, 6-5 (10) L, 1-7 L, 6-10 W, 5-4 (11) W, 4-2 W, 10-2 L, 6-7 (11) L, 4-9 L, 6-8 L, 4-12 W, 3-2 W, 5-3 W, 2-1 L, 2-3 W, 13-7 W, 6-4	L, 1-4 L, 1-3 W, 6-1 L, 2-10 W, 13-0 L, 2-8 W, 14-7 L, 2-4 W, 5-0 W, 4-2 GAME 2 W, 8-2 W, 12-9 (11) L, 5-9 L, 5-9 L, 3-7 L, 3-4 W, 11-9 (13) W, 5-2 W, 3-0 W, 5-2 W, 3-0 W, 5-4 L, 2-4 W, 1-0 W, 5-1 W, 5-3
2013 2014 2015 2016 2017 2018 2019 2020 2021 2022 2023 GAMES F ORIGINAL I 4/15/98 @ F 4/16/00 @ 6/16/03 @ 6/12/03 @ 9/21/04 @ 6/3/05 @ F 5/11/06 @ 0/5/11/06 @ 0	5/12 5/13 5/10 5/8 5/14 5/8 5/12 Did no 5/9 5/8 5/12 Did no 5/14 STL PIDSTEON KC COL HIP FILA COL N. S. MIAN N.	vs. PHI @ CWS vs. SD @ ATL vs. PIT vs. WAS vs. ATL it play @ NYM vs. COL vs. SF IED, SUSPENDED AND DOU REASI RA	L, 2-4 W, 5-1 W, 2-1 W, 5-3 (11) L, 4-6 L, 3-5 L, 2-4 W, 4-0 W, 2-1 UBLEHEADERS DN inin [6/17 6/16 6/16 6/15 6/21 6/21 6/18 6/18 6/17 6/18 Did not play 6/20 6/19 6/18 Coubleheader Oubleheader Oubleheader Single game Oubleheader Oubleheader Oubleheader Oubleheader Oubleheader Oubleheader Oubleheader Oubleheader Oubleheader	@ LAA @ SD @ LAD vs. SD @ PHI	L, 0-2 L, 1-4 W, 6-3 W, 7-2 W, 5-1 W, 5-4 (10) L, 3-7 L, 1-8 L, 8-9 W, 7-1 L, 3-12	9/3 9/2 9/1 9/7 9/5 9/4 9/3 9/3 9/4 9/3 9/2 9/7 Did not play 9/5 9/8 OME Split Split Split Win Win Weep Win veet Win veet Win toeep Win toeep Split Split Split Split Win Win Split Split Win Win Veep Win Veep Win Veep Split	@ SF vs. TOR @ SD vs. SP @ LAD vs. SP @ LAD vs. SD @ LAD vs. SD @ SF @ SD vs. COL GAME 1 L, 4-5 L, 1-11 W, 7-5 W, 6-4 W, 3-0 W, 8-5 (10) L, 1-7 L, 6-10 W, 5-4 (11) W, 4-2 W, 10-2 L, 6-7 (11) L, 4-9 L, 6-8 L, 4-12 W, 3-2 W, 5-3 W, 2-1 L, 2-3 W, 2-1 L, 2-3 W, 13-7	L, 1-4 L, 1-3 W, 6-1 L, 2-10 W, 13-0 L, 2-8 W, 14-7 L, 2-4 W, 5-0 W, 4-2 GAME 2 W, 8-2 W, 12-9 (11) L, 5-9 L, 3-5 L, 1-2 (10) L, 3-5 W, 13-9 L, 3-7 L, 3-4 W, 11-9 (13) W, 5-2 W, 5-4 L, 2-4 W, 1-0 W, 5-1
2013 2014 2015 2016 2017 2018 2019 2020 2021 2022 2023 GAMES F 0RIGINAL I 4/15/98 @ F 4/16/00 @ 7/18/01 @ 8/2/02 @ N 4/26/03 @ 6/12/03 @ 9/21/04 @ 6/2/05 @ F 8/2/06 @ C 8/23/12 vs 5/11/06 @ C 8/23/12 vs 5/21/3 vs 5/23/14 @ 8/2/14 @ 5/4/15 @ C 5/5/15 @ C 5/4/15 @ C 5/4/15 @ C 5/5/15 @ C	5/12 5/11 5/18 5/18 5/12 Did no 5/8 5/12 Did no 5/9 5/8 5/15 Did no 5/9 5/8 5/15 STL 	vs. PHI @ CWS vs. SD @ ATL vs. PIT vs. WAS vs. ATL t play @ NYM vs. COL vs. SF WED, SUSPENDED AND DOI REASC Ra Ra Ra Ra Electrical explosic Ra	L, 2-4 W, 5-1 W, 2-1 W, 5-3 (11) L, 4-6 L, 3-5 L, 2-4 W, 4-0 W, 2-1 UBLEHEADERS DN Linin [6/17 6/16 6/16 6/15 6/21 6/19 6/18 6/18 6/17 6/18 Did not play 6/20 6/19 6/18 29) AS Coubleheader Coubleheader Single game Coubleheader Single game Coubleheader Single game Coubleheader	@ LAA @ SD @ LAD vs. SD @ PHI @ PHI vs. NYM vs. COL vs. LAD vs. MiN vs. CLE **NEW DATE** 4/16/98 8/20/98 9/23/00 9/25/00 7/19/01 8/3/02 4/27/03 9/4/03 9/23/04 6/4/05 6/19/06 6/3/06 8/3/06 9/2/06 8/17/09 5/24/11 8/22/12 N/A 5/6/15/19 5/6/15/19 5/6/15/19 5/6/15/19 5/6/15/19 5/6/15/19 5/6/15/19 5/6/15/19 5/6/15/19 5/6/15/19 5/6/15/19 9/1/15 9/1/15	L, 0-2 L, 1-4 W, 6-3 W, 7-2 W, 5-1 W, 5-4 (10) L, 3-7 L, 1-8 L, 8-9 W, 7-1 L, 3-12 OUTC	9/3 9/2 9/1 9/7 9/5 9/4 9/3 9/2 9/7 Did not play 9/5 Split Split Win Win weep weep weept veept seep Split sp	@ SF vs. TOR @ SD vs. SF @ LAD @ LAD vs. SD vs. SD vs. SD vs. SD vs. SD vs. COL GAME 1 L, 4-5 L, 1-11 W, 7-5 W, 6-4 W, 3-0 W, 8-5 (10) W, 6-1 W, 6-5 (10) L, 1-7 L, 6-10 W, 5-4 (11) W, 4-2 W, 10-2 L, 6-7 (11) L, 4-9 L, 6-8 L, 4-12 W, 3-2 W, 5-3 W, 2-1 L, 2-3 W, 13-7 W, 6-4	L, 1-4 L, 1-3 W, 6-1 L, 2-10 W, 13-0 L, 2-8 W, 14-7 L, 2-4 W, 5-0 W, 4-2 GAME 2 W, 8-2 W, 12-9 (11) L, 5-9 L, 5-9 L, 3-7 L, 3-4 W, 11-9 (13) W, 5-2 W, 3-0 W, 5-2 W, 3-0 W, 5-4 L, 2-4 W, 1-0 W, 5-1 W, 5-3
2013 2014 2015 2016 2017 2018 2019 2020 2021 2022 3023 FAMES F ORIGINAL I 4/15/98 @ 5/16/00 @ 6/16/00 @ 7/18/01 @ 8/2/02 @ N 4/26/03 @ 6/12/03 @ 9/21/04 @ 6/2/06 @ A 8/23/12 vs 5/23/14 @ 8/12/14 @ 5/27/15 @ 0 8/27/15 @ 0 5/5/15 @ 0 5/5/15 @ 0 5/5/15 @ 0 6/2/05 @ A 8/12/14 @ 5/27/15 @ 0 6/2/15 @ 0	5/12 5/12 5/13 5/18 5/18 5/18 5/19 5/8 5/19 5/8 5/19 5/8 5/19 5/8 5/19 5/8 5/19 5/8 5/19 	vs. PHI @ CWS vs. SD @ ATL vs. SD @ ATL vs. PIT vs. WAS vs. ATL it play @ NYM vs. COL vs. SF VED, SUSPENDED AND DOI REASC Ra	L, 2-4 W, 5-1 W, 2-1 W, 5-3 (11) L, 4-6 L, 3-5 L, 2-4 W, 4-0 W, 2-1 UBLEHEADERS	6/17 6/16 6/16 6/15 6/21 6/18 6/18 6/17 6/18 Did not play 6/20 6/19 6/18 Did not play 6/20 Coubleheader Coubleheader Single game Coubleheader	@ LAA @ SD @ LAD vs. SD @ PHI vs. NYM vs. COL vs. LAD vs. MIN vs. CLE **NEW DATE* 4/16/98 8/20/98 9/23/00 9/25/00 7/19/01 8/3/02 4/27/03 9/4/03 9/23/04 6/4/05 6/19/06 6/3/06 8/3/06 8/3/06 9/2/06 8/17/09 5/24/11 8/22/12 N/A 5/25/14 8/13/14 5/6/15 9/1/15	L, 0-2 L, 1-4 W, 6-3 W, 7-2 W, 5-1 W, 5-4 (10) L, 3-7 L, 1-8 L, 8-9 W, 7-1 L, 3-12 OUTC	9/3 9/2 9/1 9/7 9/5 9/4 9/3 9/2 9/4 9/3 9/2 9/7 Did not play 9/5 9/8 OME Split Split Split Win Win Weep Win veet Win veet Win veet Split Split Veep Win Veep Win Veep Win Veep Win Veep Split Split Veep Win Veep Win Veep Win Veep Win Veep Win Veep Split Split Veep Split Split Veep Split Split Veep Split Veep Split Veep Split Win Win Win Win Win	@ SF vs. TOR @ SD vs. SF @ LAD @ LAD vs. SD @ LAD vs. SD @ SF @ SD vs. COL GAME 1 L, 4-5 L, 1-11 W, 7-5 W, 6-4 W, 3-0 W, 8-5 (10) L, 1-7 L, 6-10 W, 5-4 (11) W, 4-2 W, 10-2 L, 6-7 (11) L, 4-9 L, 6-8 L, 4-12 W, 3-2 W, 5-3 W, 2-1 L, 2-3 W, 2-1 L, 2-3 W, 2-1 V, 6-4 W, 4-0 W, 5-0	L, 1-4 L, 1-3 W, 6-1 L, 2-10 W, 13-0 L, 2-8 W, 14-7 L, 2-4 W, 5-0 W, 4-2 GAME 2 W, 8-2 W, 12-9 (11) L, 5-9 L, 3-7 L, 3-4 W, 11-9 (13) W, 5-2 W, 3-0 W, 5-1
2013 2014 2015 2016 2017 2018 2019 2020 2021 2022 2023 GAMES F ORIGINAL I 4/15/98 @ F 4/16/00 @ 8/2/02 @ N 4/26/03 @ 6/12/03 @ 6/12/03 @ 9/21/04 @ 6/2/05 @ P 5/11/09 @ 6/2/06 @ O 5/11/09 @ 5/18/09 @ 4/24/21 @ 8/12/14 @ 8/12/14 @ 8/12/14 @ 8/12/14 @ 8/12/14 @ 8/12/14 @ 8/12/14 @ 8/12/14 @ 8/12/14 @ 8/12/14 @ 8/12/14 @ 8/12/14 @ 8/12/14 @ 8/12/14 @ 8/12/14 @ 8/12/14 @ 8/12/12 @ 8/12/12 @	5/12 5/13 5/18 5/18 5/12 Did no 5/9 5/9 5/9 5/9 5/9 5/14 5/14 Did no 5/19 STL PIDSTPON KC COL HI PIDSTPON KC COL HI FLA S. MIAX S. NYM CLE COL S. COL S. COL C	vs. PHI @ CWS vs. SD @ ATL vs. PIT vs. WAS vs. ATL It play @ NYM vs. COL vs. SF IED, SUSPENDED AND DOI REASC Ra	L, 2-4 W, 5-1 W, 2-1 W, 5-3 (11) L, 4-6 L, 3-5 L, 2-4 W, 4-0 W, 2-1 UBLEHEADERS DN inin [6/17 6/16 6/16 6/15 6/21 6/19 6/18 6/18 6/17 6/18 Did not play 6/20 6/19 6/18 6/18 29) AS Coubleheader Coubleheader Single game Coubleheader Single game Coubleheader Single game Coubleheader	@ LAA @ SD @ LAD vs. SD @ PHI vs. NYM vs. COL vs. LAD vs. MIN vs. CLE **NEW DATE* 4/16/98 8/20/98 9/23/00 9/25/00 7/19/01 8/3/02 4/27/03 9/4/03 9/23/06 6/3/06 6/3/06 6/3/06 6/3/06 6/3/06 6/3/06 6/3/06 6/3/06 6/3/06 8/3/06 9/2/06 8/17/09 5/20/09 5/24/11 8/22/12 N/A 5/25/14 8/13/14 5/6/15 9/1/15 9/25/20 4/25/21 4/19/22	L, 0-2 L, 1-4 W, 6-3 W, 7-2 W, 5-1 W, 5-4 (10) L, 3-7 L, 1-8 L, 8-9 W, 7-1 L, 3-12	9/3 9/2 9/1 9/7 9/5 9/4 9/3 9/2 9/7 Did not play 9/5 9/4 OME Split Split Win Win weet wept veept seep Split Split veep Split Split sylit Win	@ SF vs. TOR @ SD vs. SF @ LAD @ LAD vs. SD vs. SD vs. SD vs. SD vs. SCOL GAME 1 L, 4-5 L, 1-11 W, 7-5 W, 6-4 W, 3-0 W, 8-5 (10) W, 4-2 L, 6-10 W, 5-4 (11) W, 4-2 L, 6-10 W, 5-4 (11) W, 4-2 W, 10-2 L, 6-7 (11) L, 4-9 L, 6-8 L, 4-12 W, 3-2 W, 5-3 W, 2-1 L, 2-3 W, 13-7 W, 6-4 W, 4-0 W, 5-0 L, 1-6	L, 1-4 L, 1-3 W, 6-1 L, 2-10 W, 13-0 L, 2-8 W, 14-7 L, 2-4 W, 5-0 W, 4-2 GAME 2 W, 8-2 W, 12-9 (11) L, 5-9 L, 5-9 L, 3-7 L, 3-4 W, 11-9 (13) W, 5-2 W, 3-0 W, 5-2 W, 3-0 W, 5-3 W, 11-5 U, 5-3 W, 11-5 L, 2-4 W, 1-0 W, 5-1 W, 5-3 W, 11-5 L, 0-1
2013 2014 2015 2016 2017 2018 2019 2020 2021 2022 2023 GAMES I 4/15/98 @ F 4/16/00 @ 6/16/00 @ 6/12/03 @	5/12 5/11 5/18 5/18 5/18 5/12 Did no 5/8 5/12 Did no 5/9 5/8 5/18 5/18 STL HI SF COL STL HI SF COL SHI COL STL STL 	vs. PHI @ CWS vs. SD @ ATL vs. PIT vs. WAS vs. ATL It play @ NYM vs. COL vs. SF IED, SUSPENDED AND DOU REASC RA	L, 2-4 W, 5-1 W, 2-1 W, 5-3 (11) L, 4-6 L, 3-5 L, 2-4 W, 4-0 W, 2-1 UBLEHEADERS DN JIBLEHEADERS Linin [Li	6/17 6/16 6/16 6/16 6/16 6/17 6/21 6/18 6/17 6/18 Did not play 6/20 6/18 6/18 Did not play 6/20 6/18 29) AS Coubleheader	@ LAA @ SD @ LAD vs. SD @ PHI @ PHI vs. NYM vs. COL vs. LAD vs. MiN vs. CLE **NEW DATE* 4/16/98 8/20/98 9/23/00 9/25/00 7/19/01 8/3/02 4/27/03 9/4/03 9/23/04 6/4/05 6/19/06 6/3/06 8/3/06 8/3/06 9/2/06 8/17/09 5/22/11 8/22/12 N/A 5/25/15 9/1/15 9/25/20 4/25/21 4/19/22 N/A	L, 0-2 L, 1-4 W, 6-3 W, 7-2 W, 5-1 W, 5-4 (10) L, 3-7 L, 1-8 L, 8-9 W, 7-1 L, 3-12 OUTC Sv Sv Sv Sv Sv Sv Sv	9/3 9/2 9/1 9/7 9/7 9/5 9/4 9/3 9/2 9/2 9/7 Did not play 9/5 9/4 OME Split Split Split Win Win veep Win veept veept veept Split veept Split veept Split Split Win Win veep Split Split Win Win veep Veep Split Split Win Veep Veep Split Veept Veep Split Veept Veep Veep Split Veept Veep Veep Veep Veep Veep Veep Ve	@ SF vs. TOR @ SD vs. SF @ LAD @ LAD vs. SD @ SF @ SD vs. SD @ SF @ SD vs. COL GAME 1 L, 4-5 L, 1-11 W, 7-5 W, 6-4 W, 3-0 W, 8-5 (10) L, 1-7 L, 6-10 W, 6-5 (10) L, 1-7 L, 6-10 W, 5-4 (11) W, 4-2 W, 10-2 L, 6-7 (11) L, 4-9 L, 6-8 L, 4-12 W, 5-3 W, 2-1 L, 2-3 W, 13-7 W, 6-4 W, 4-0 W, 5-0 L, 1-6 L, 6-7	L, 1-4 L, 1-3 W, 6-1 L, 2-10 W, 13-0 L, 2-8 W, 14-7 L, 2-4 W, 5-0 W, 4-2 W, 8-2 W, 12-9 (11) L, 5-9 W, 7-3 L, 1-2 (10) L, 3-5 W, 13-9 U, 3-7 L, 3-4 W, 11-9 (13) W, 5-2 W, 5-4 L, 2-4 W, 11-9 (13) W, 5-2 W, 5-4 L, 2-4 W, 11-9 (13) W, 5-2 U, 3-5 U, 3-7 L, 3-4 U, 1-0 U, 5-9 U, 5-9 U, 1-0 U, 1
2013 2014 2015 2016 2017 2018 2019 2020 2021 2022 2023 GAMES F ORIGINAL I 4/15/98 @ F 4/16/00 @ 8/2/02 @ N 4/26/03 @ 6/12/03 @ 6/12/03 @ 9/21/04 @ 6/2/05 @ P 5/11/09 @ 6/2/06 @ O 5/11/09 @ 5/18/09 @ 4/24/21 @ 8/12/14 @ 8/12/14 @ 8/12/14 @ 8/12/14 @ 8/12/14 @ 8/12/14 @ 8/12/14 @ 8/12/14 @ 8/12/14 @ 8/12/14 @ 8/12/14 @ 8/12/14 @ 8/12/14 @ 8/12/14 @ 8/12/14 @ 8/12/14 @ 8/12/12 @ 8/12/12 @	5/12 5/12 5/11 5/18 5/12 5/10 5/8 5/12 Did no 5/8 5/12 Did no 5/8 5/12 Did no 5/9 5/8 5/19 5/8 5/19 5/8 5/19 5/8 5/19 5/18 5/14 Did no 5/19 5/14 Did no 5/19 5/14 Did no 5/19 Did no 5	vs. PHI @ CWS vs. SD @ ATL vs. PIT vs. WAS vs. ATL It play @ NYM vs. COL vs. SF IED, SUSPENDED AND DOI REASC Ra	L, 2-4 W, 5-1 W, 2-1 W, 5-3 (11) L, 4-6 L, 3-5 L, 2-4 W, 4-0 W, 2-1 UBLEHEADERS	6/17 6/16 6/16 6/15 6/21 6/19 6/18 6/18 6/17 6/18 Did not play 6/20 6/19 6/18 6/18 29) AS Coubleheader Coubleheader Single game Coubleheader Single game Coubleheader Single game Coubleheader	@ LAA @ SD @ LAD vs. SD @ PHI vs. NYM vs. COL vs. LAD vs. MIN vs. CLE **NEW DATE* 4/16/98 8/20/98 9/23/00 9/25/00 7/19/01 8/3/02 4/27/03 9/4/03 9/23/04 6/4/05 6/19/06 6/3/06 8/3/06 8/3/06 9/2/06 8/17/09 5/26/11 8/22/12 N/A 5/25/14 8/13/14 5/6/15 9/1/15 9/25/20 4/25/21 4/19/22 N/A N/A	L, 0-2 L, 1-4 W, 6-3 W, 7-2 W, 5-1 W, 5-4 (10) L, 3-7 L, 1-8 L, 8-9 W, 7-1 L, 3-12 OUTC	9/3 9/2 9/1 9/7 9/5 9/4 9/3 9/2 9/7 Did not play 9/5 9/4 OME Split Split Win Win weet wept veept seep Split Split veep Split Split sylit Win	@ SF vs. TOR @ SD vs. SF @ LAD @ LAD vs. SD vs. SD vs. SD vs. SD vs. SCOL GAME 1 L, 4-5 L, 1-11 W, 7-5 W, 6-4 W, 3-0 W, 8-5 (10) W, 4-2 L, 6-10 W, 5-4 (11) W, 4-2 L, 6-10 W, 5-4 (11) W, 4-2 W, 10-2 L, 6-7 (11) L, 4-9 L, 6-8 L, 4-12 W, 3-2 W, 5-3 W, 2-1 L, 2-3 W, 13-7 W, 6-4 W, 4-0 W, 5-0 L, 1-6	L, 1-4 L, 1-3 W, 6-1 L, 2-10 W, 13-0 L, 2-8 W, 14-7 L, 2-4 W, 5-0 W, 4-2 GAME 2 W, 8-2 W, 12-9 (11) L, 5-9 L, 5-9 L, 3-7 L, 3-4 W, 11-9 (13) W, 5-2 W, 3-0 W, 5-2 W, 3-0 W, 5-3 W, 11-5 U, 5-3 W, 11-5 L, 2-4 W, 1-0 W, 5-1 W, 5-3 W, 11-5 L, 0-1

PLAYERS

ALL-TIME ROSTER

Complete list of all managers, coaches and players who have participated in at least 1 game for Arizona since 1998 (bold - current staff or player).

Complete list of a	ıll managers, c	oaches and players who have participate	d in at least 1 game for Arizona since 199	8 (bold - current staff or player).
MANAGERS	;	Alcántara, Sergio2022	Castillo, Welington, C2015-16	Fairchild, Stuart, OF2021
Brenly, Bob		Allen, Brandon, INF2009-11	Castro, Miguel, RHP2023-	Faria, Jake, RHP2021
Gibson, Kirk		Almanza, Armando, LHP2005	Cecconi, Slade, RHP2023-	Fassero, Jeff, LHP2004
Hale, Chip		Almonte, Abraham, OF2019	Chacín, Jhoulys, RHP2015	Fetters, Mike, RHP2002, '04
Hinch, A.J		Alomar, Roberto, INF2004	Chafin, Andrew, LHP 2014-20, '23	Figueroa, Nelson, RHP2000
Lovullo, Torey		Anderson, Brian, LHP 1998-2002	Chávez, Eric, INF2013-14	Finley, Steve, OF1999-2004
Melvin, Bob		Anderson, Chase, RHP 2014-15	Choate, Randy, LHP2004-07	Fletcher, Dominic, OF2023
Pedrique, Al		Andriese, Matt, RHP2018-19	Chouinard, Bobby, RHP 1998-99	Flores, Wilmer, INF2019
Showalter, Buck		Aguino, Greg, RHP2004-06	Christenson, Ryan, OF2001	Ford, Ben, RHP1998
Trammell, Alan		Arroyo, Bronson, RHP2014-15	Church, Ryan, OF2010	Fossum, Casey, LHP2004
, , , , , , , , , , , , , , , , , , , ,		Augenstein, Bryan, RHP2009	Cintrón, Alex, INF2001-05	Fox, Andy, INF/OF 1998-2000
COACHES		Avila, Alex, C2018-19	Cirillo, Jeff, INF2007	Frankoff, Seth, RHP2021
Aldrete, Mike	2005-06	В	Clark, Tony, INF2005-09	Frascatore, John, RHP1999
Alston, Garvin		Baerga, Carlos, INF 2003-04	Clarke, Taylor, RHP 2019-2021	Freeman, Michael, INF2016
Banister, Jeff		Bajenaru, Jeff, RHP2006	Clayton, Royce, INF2005	Frias, Hanley, INF1998-2000
Baylor, Don		Banda, Anthony, LHP2017	Clippard, Tyler, RHP2016, '21	Frias, Luis, RHP2021-
Bell, Jay		Banks, Willie, RHP1998	Colbrunn, Greg, INF/OF1999-2002, '04	Fry, Paul2021
Blanco, Henry		Barajas, Rod, C1999-2003	Collmenter, Josh, RHP2011-16	Fuentes, Rey, OF2017
Bundy, Lorenzo		Barden, Brian, INF2007	Conti, Jason, OF2000-01	G
Butcher, Mike		Barrett, Jake, RHP2007	Cook, Ryan, RHP2011	Galarraga, Armando, RHP2011
Butler, Brett		Batista, Miguel, RHP2001-03, '06	Corbin, Patrick, LHP2012-18	Gallen, Zac, RHP2019-
Butterfield, Brian		Batista, Tony, INF1998-99	Corey, Bryan, RHP1998	García, Karim, OF1998
Colos Darnoll		Bauer, Trevor, RHP2012	Counsell Craig INE 2000 03 (05 06	Garland, Jon, RHP2009
Copper Mark		Bautista, Danny, OF	Counsell, Craig, INF2000-03, '05-06	Garrett, Stone, OF2022
Connor, Mark		Beasley, Jeremy, RHP2020	Cowgill, Collin, OF2011	Gil, Jerry, INF2004
Davis, Mark		Bell, Heath, RHP2013	Crichton, Stefan, RHP2019-22	Gilbert, Tyler, LHP
Easley, Damion		Bell, Jay, INF1998-2002	Crismatt, Nabil, RHP2023	Gilkey, Bernard, OF 1998-2000
Enright, Barry		Bell, Josh, INF2012	Croschy, Robby, INF	Gillespie, Cole, OF2010-11
Fetters, Mike		Beer, Seth, INF2021-23	Crosby, Bobby, INF2010	Ginkel, Kevin, RHP2019-
Gardenhire, Ron		Benes, Andy, RHP	Cruz Jr, José, OF2005	Glaus, Troy, INF2005
Gibson, Kirk		Benítez, Yamil, OF1998	Cruz, Juan, RHP2006-08	Godley, Zack, RHP2015-19
Grace, Mark	2015-16	Benson, Kris, RHP2010	Cummings, Midre, OF2001	Goldschmidt, Paul, INF 2011-18
Green, Andy		Bergen, Travis, LHP2020	Curtis, Zac, LHP2016	Gonzalez, Edgar, RHP2003-08
Hale, Chip		Bergesen, Brad, RHP2012	Cust, Jack, OF2001	Gonzalez, Enrique, RHP2006-07
Hammock, Robby		Bierbrodt, Nick, LHP2001	D	Gonzalez, Luis, OF 1999-2006
Harkey, Mike		Blair, Willie, RHP1998	D'Antona, Jamie, INF2008	Good, Andrew, RHP2003-04
Hedman, Drew		Blanco, Grégor, OF2017	Daal, Omar, LHP 1998-2000	Gordon, Tom, RHP2009
Herges, Matt		Blanco, Henry, C2011-12	Daigle, Casey, RHP2004, '06	Gosewisch, Tuffy, C2013-16
Hinske, Eric		Bloomquist, Willie, INF2011-13	DaVanon, Jeff, OF2006-07	Gosling, Michael, LHP2004-05
Howell, Jack		Blum, Geoff, INF2011-12	Davidson, Matt, INF2013, 22	Gosselin, Phil, INF2015-16
Jones, Tommy		Bolsinger, Mike, RHP2014	Davies, Zach, RHP2022-23	Grace, Mark, INF2001-03
Kniffin, Chuck		Bonifacio, Emilio, INF2007-08	Davis, Doug, LHP2007-09	Grace, Matt, LHP2020
Laker, Tim		Bottalico, Ricky, RHP2003	De Geus, Brett, RHP2021	Graham, Tyler, OF2012
Lewallyn, Dennis		Bourn, Michael, OF2016	De La Rosa, Eury, LHP2013-14	Green, Andy, INF/OF2004-06
Magadan, Dave		Boxberger, Brad, RHP2018	De La Rosa, Jorge, LHP 2017-18	Green, Shawn, OF2005-06
Joe Mather		Boyer, Blaine, RHP2009-10	De La Rosa, Rubby, RHP 2015-17	Gregorius, Didi, INF2013-14
McKay, Dave		Bracho, Silvino, RHP2015-20	Delgado, Randall, RHP2013-18	Greiner, Grayson, C2022
Melvin, Bob		Bradley, Archie, RHP2015-20	Dellucci, David, OF 1998-2003	Greinke, Zack, RHP2016-19
Murphy, Dwayne		Branyan, Russell, INF2011	Demel, Sam, RHP2010-12	Grimsley, Jason, RHP2006
Nagy, Charles		Brazoban, Yhency, RHP2011	Descalso, Daniel, INF2017-18	Groom, Buddy, LHP2005
Narron, Jerry		Brede, Brent, INF/OF1998	Dessens, Elmer, RHP2003-04	Guerra, Junior, RHP2020
Pedrique, Al		Breslow, Craig, LHP2012	Devenski, Chris, RHP2021-22	Guillen, José, OF2002
Perezchica, Tony	2017-	Brewer, Charles, RHP2013	DeVore, Doug, OF2004	Gurriel Jr., Lourdes, OF2023-
Porter, Bo		Brito, Juan, C2004	Díaz, Edwin, INF1998-99	Gutiérrez, Juan, RHP2009-11
Presley, Jim		Brito, Sócrates, OF 2015-16, '18	Diekman, Jake, LHP2018	Guzmán, Geraldo, RHP2000-01
Price, Bryan		Brohawn, Troy, LHP2001	Difelice, Mike, C2001	Н
Prieto, Ariel		Brow, Scott, RHP1998	Difo, Wilmer, INF2022	Hagens, Bradin, RHP2014
Rodríguez, Eddie		Bruney, Brian, RHP2004-05	Donnels, Chris, INF2002	Hager, Jake, INF2021-22
Sax, Steve	2013	Buchholz, Clay, RHP2018	Dorn, Danny, OF2015	Hairston, Scott, INF/OF2004-07
Schu, Rick2		Buchter, Ryan, LHP2021	Drabek, Kyle, RHP2016	Halsey, Brad, LHP2005
Seitzer, Kevin		Buckner, Billy, RHP2008-10	Drew, Stephen, INF2006-12	Hammock, Robby, C/INF/OF
Sherlock, Glenn		Bukauskas, J.B, RHP2021-22	Drury, Brandon, INF2015-17	2003-08, '11
Short, Rick		Bulger, Jason, RHP2005	Duke, Zach, LHP2011	Hampton, Mike, LHP2010
Speier, Chris		Bumgarner, Madison, LHP 2020-23	Dunn, Adam, OF2008	Haniger, Mitch, OF2016
Stottlemyre Jr., Mel20		Burgos, Enrique, RHP2015-16	Duplantier, Jon, RHP2019-21	Haren, Dan, RHP2008-10
Strom, Brent		Burke, Chris, INF2008	Durazo, Erubiel, INF/OF 1999-2002	Harris, Lenny, INF/OF 1999-2000
Tinsley, Lee		Burroughs, Sean, INF2011	Durbin, Chad, RHP2004	Harris, Will, RHP2013-14
Tosca, Carlos1998		Buschmann, Matt, RHP2016	Durbin, J.D., RHP2007	Hathaway, Steve, LHP2016
Trammell, Alan		Byrnes, Eric, OF2006-09	Dyson, Jarrod, OF2018-19	Hazelbaker, Jeremy, OF2017
Urueta, Luis		C	E	Heath, Nick, OF2021
Valera, Wilson		Cabrera, Alex, INF/OF2000	Easley, Damion, INF/OF2006	Heilman, Aaron, RHP2010-11
Ward, Turner		Cabrera, Asdrubal, INF2021	Eaton, Adam, OF2012-13	Hellickson, Jeremy, RHP2015
Welch, Bob		Cabrera, Daniel, RHP2009	Eckstein, David, INF2008	Helling, Rick, RHP2002
Williams, Matt		Cahill, Trevor, RHP2012-14	Ellis, Drew, INF2021-22	Henry, Tommy, LHP2022-
Young, Eric		Calhoun, Kole, OF2020-21	Ellis, Robert, RHP2001	Herges, Matt, RHP2005
Youngblood, Joel		Callaspo, Alberto, INF2006-07	Elmore, Jake, INF2012	Hernández, David, RHP 2011-15, '17
Yount, Robin	2002-04	Campana, Tony, OF2013-14	Embree, Alan, LHP1998	Hernández, Liván, RHP 2006-07
		Campos, Vicente, LHP2016	Enright, Barry, RHP2010-11	Hernández, Orlando, RHP2006
PLAYERS		Canzone, Dominic, OF2023	Escobar, Eduardo, INF2018-21	Hernàndez, Óscar, C2015-16
A		Capuano, Chris, LHP2003	Escobar, Edwin, LHP2016	Hernandez, Yonny, INF2022
Abreu, Tony, INF		Carlin, Luke, C2009	Estalella, Bobby, C2004	Herrera, Jose, C2022-
Adams, Austin, RHP		Carlson, Dan, RHP1999	Estes, Shawn, LHP2005	Herrmann, Chris, C/OF2016-17
Adamson, Joel, LHP		Carrasco, D.J., RHP2010	Estrada, Johnny, C2006	Hessler, Keith, LHP2015-16
Aguilar, Miguel, LHP		Carroll, Corbin, OF2022-	Evans, Nick, INF/OF2014	Hester, John, C2009-10
Ahmed, Nick, INF		Castellanos, Humberto, RHP 2021-	Eveland, Dana, LHP2007	Hill, Aaron, INF2011-15
Albaladejo, Jonathan, Ri		Castillo, Alberto, LHP2011	F	Hill, Koyie, C2004-05
Albers, Matt, RHP	2012	Castillo, Diego, INF2023	Fábregas, Jorge, C1998	Hillenbrand, Shea, INF2003-04
		I control of the cont	l .	

PLAYERS

in at least 1 game for Arizona since 1998 (bold - current staff or player).

Complete list of all managers, co	paches and players who have participated	d i
Hinske, Eric, INF2013	Marte, Andy, INF2014	Р
Hirano, Yoshihisa, RHP 2018-19	Marte, Ketel, INF/OF2017-	P
Holaday, Bryan, C2021 Holland, Greg, RHP2019	Marte, Starling, OF2020 Martin, Corbin, RHP2021-	P P
Holmberg, David, LHP2013	Martínez, J.D., OF2017	P
Holmes, Darren, RHP 1999-2000	Martínez, Joe, RHP2012	Р
Holton, Tyler, LHP2022-23	Martínez, Justin, RHP2023-	Р
Hoover, J.J., RHP2017	Mathis, Jeff, C2017-18	P
Howry, Bob, RHP2010	Mathisen, Wyatt, INF 2020-21	Р
Huckaby, Ken, INF2001 Hudson, Daniel, RHP2010-16	Mayne, Brent, C2004 Mella, Keury, RHP2020-21	<u>-</u>
Hudson, Orlando2006-08	McCarthy, Brandon, RHP 2013-14	C
Hummel, Cooper, C/OF2022	McCarthy, Jake, OF2021-	_
I	McCracken, Quinton, OF 2002-05	R
lannetta, Chris, C2017	McDonald, John, INF2011-12	R
Inciarte, Ender, OF2014-15	McFarland, T.J., LHP2017-19 McGough, Scott, RHP2023-	R R
Jackson, Brett, OF2014	Medders, Brandon, RHP 2005-08	R
Jackson, Conor, INF/OF 2005-10	Medlen, Kris, RHP2018	R
Jackson, Edwin, RHP2010	Mejía, Humberto, RHP2021	R
Jacobs, Mike, INF2012	Mella, Keury, RHP2020-21	R
Jameson, Drey, RHP2022-	Melancon, Mark, RHP2022-23 Meulens, Hensley, INF/OF1998	R R
Jarvis, Bryce, RHP2023- Jarvis, Kevin, RHP2006	Michalak, Chris, LHP1998	R
Jay, Jon, OF2018, '20	Mickolio, Kam, RHP2011	R
Jensen, Kyle, OF/INF2016	Middleton, Keynan, RHP2022	R
Johnson, Chris, INF2012	Mieske, Matt, OF2000	R
Johnson, Kelly, INF2010-11	Miley, Wade, LHP2011-14	R
Johnson, Randy, LHP1999-2004, '07-08 Jones, Adam, OF2019	Miller, Damian, C	R R
Jones, Adam, OF1998	Miranda, Juan, INF2011	R
José, Félix, OF2002-03	Misiewicz, Anthony, LHP2023	R
Joseph, Caleb, C2019	Moeller, Chad, C2001-03	R
Julio, Jorge, RHP2006	Mohler, Mike, LHP2001	R
K	Mondesi, Raul, OF2003	R
Kata, Matt, INF2003-05 Kelly, Carson, C2019-23	Montero, Miguel, C2006-14 Mora, Melvin, INF2011	R R
Kelly, Merrill, RHP2019-	Moreno, Gabriel, C2023-	R
Kennedy, Buddy, INF2022-23	Morgan, Mike, RHP2000-02	R
Kennedy, Ian, RHP2010-13, 22	Moronta, Reyes, RHP2022	R
Kennedy, Joe, LHP2007	Mulholland, Terry, LHP2006	R
Keuchel, Dallas, LHP2022	Mulvey, Kevin, RHP2009-10	R R
Kieschnick, Roger, OF2014 Kim, Byung-Hyun, RHP1999-2003, '07	Murphy, Bill, LHP2007 Murphy, John Ryan, C2017-19	R
Kivlehan, Patrick, OF2018	Myers, Mike, LHP2002-03	R
Klassen, Danny, INF 1998-2000, '02	N	R
Knott, Eric, LHP2001	Nady, Xavier, INF/OF2011	R
Koch, Matt, RHP2016-19	Nance, Shane, LHP2004	R
Koplove, Mike, RHP2001-06 Korecky, Bobby, RHP2009	Negrón, Kristopher, INF 2017-18 Nelson, Kyle, LHP2022-	R R
Krehbiel, Joey, RHP2018	Nelson, Ryne, RHP2022-	R
Kroeger, Josh, OF2004	Nieves, Wil, C2012-13	R
Kroenke, Zach, LHP2010-11	Nippert, Dustin, RHP 2005-07	_
Kubel, Jason, OF2012-13	Norberto, Jordan, LHP2010	S
L	Nuñez, Vladimir, RHP 1998-99	S
Laird, Gerald, C2015 Lamb, Jake, INF2014-20	Nuño, Vidal, LHP2014-15	S
Langwell, Matt, RHP2013	O'Brien, Peter, INF/OF2015-16	S
LaRoche, Adam, INF2010	Oeltjen, Trent, OF2009	S
Lawlar, Jordan, INF2023-	Ojeda, Augie, INF2007-10	S
Leake, Mike, RHP2019	Olson, Gregg, RHP	S
Ledezma, Wil, LHP2008 Lee, Travis, INF/OF1998-2000	Olson, Tim, INF/OF2004 Oropesa, Eddie, LHP2002-03	S
Leone, Dominic, RHP2015-16	Ortíz, Russ, RHP 2005-06	S
Lewicki, Artie, RHP2020	Overbay, Lyle, INF2001-03, 2011-12	S
Lewis, Kyle, OF2023	Owings, Chris, INF/OF2013-18	S
Leyba, Domingo, INF2019, '21	Owings, Micah, RHP2007-08, '11	S
Ligtenberg, Kerry, RHP2005	P Pacheco, Jordan, INF2014-15	S
Lindstrom, Matt, RHP2012 Little, Mark, OF2002	Padilla, Vicente, RHP1999-2000	S
Locastro, Tim, OF2019-2021	Parker, Jarrod, RHP2011	S
Loewen, Adam, LHP2016	Parra, Gerardo, OF 2009-14	S
Longoria, Evan, INF2023	Parra, José, RHP2002	S
López, Albie, RHP2001	Paterson, Joe, LHP2011-14	S
López, Felipe, INF2009 López, Javier, LHP2005	Paul Yavier OF 2014	S S
López, Rodrigo, RHP2010	Paul, Xavier, OF2014 Payamps, Joel, RHP2019-20	S
López, Yoan2018-2021	Peacock, Matt, RHP2021-2022	S
Luplow, Jordan, INF/OF2022	Peguero, Jailen, RHP2007-08	S
	Peña, Tony, RHP2006-09	S
Lyon, Brandon, RHP2005-08	Peña, Wily Mo, OF2011 Pennington, Cliff, INF2013-15	S
M		S
Mantei, Matt, RHP1999-2004		
M Mantei, Matt, RHP1999-2004 Mantiply, Joe, RHP2020-	Peralta, David, OF2014-22	S
Mantei, Matt, RHP1999-2004	Peralta, David, OF2014-22 Perdomo, Geraldo, INF2021-	S
M Mantei, Matt, RHP	Peralta, David, OF2014-22 Perdomo, Geraldo, INF2021- Peréz, Oliver, LHP2014-15, 22 Peterson, Jace, INF2023-	S S
M Mantei, Matt, RHP	Peralta, David, OF	S S

ALL-IIME	1
paches and players who have participated	d
Marte, Andy, INF2014 Marte, Ketel, INF/OF2017-	F
Marte, Ketel, INF/OF2017- Marte, Starling, OF2020	F
Martin, Corbin, RHP2021-	F
Martínez, J.D., OF2017 Martínez, Joe, RHP2012 Martínez, Justin, RHP2023 -	F
Martínez, Justin, RHP2023-	F
Mathis, Jeff, C	F
Mayne, Brent, C2004 Mella, Keury, RHP2020-21	l.
Mella, Keury, RHP2020-21 McCarthy, Brandon, RHP2013-14	(
McCarthy, Jake, OF2021- McCracken, Quinton, OF 2002-05	l.
McCracken, Quinton, OF 2002-05 McDonald, John, INF 2011-12	F
McFarland, T.J., LHP 2017-19	F
McGough, Scott, RHP2023- Medders, Brandon, RHP 2005-08	F
Medlen, Kris, RHP2018 Mejía, Humberto, RHP2021	F
Mejia, Humberto, RHP2021 Mella, Keury, RHP2020-21	F
Melancon Mark RHP 2022-23	F
Meulens, Hensley, INF/OF1998 Michalak, Chris, LHP1998	F
Mickolio, Kam, RHP2011	F
Middleton, Keynan, RHP2022 Mieske, Matt, OF2000	F
Miley, Wade, LHP2011-14	F
Miller, Damian, C	F
Miller, Shelby, RHP	F
Misiewicz, Anthony, LHP2023	F
Moeller, Chad, C	F
Mondesi, Raul, OF2003	Ė
Montero, Miguel, C	F
Mora, Melvin, INF2011 Moreno, Gabriel, C2023-	F
Morgan Mike RHP 2000-02	F
Moronta, Reyes, RHP2022 Mulholland, Terry, LHP2006	F
Mulvev. Kevin. RHP	F
Murphy, Bill, LHP2007	F
Murphy, Bill, LHP	F
N	F
Nady, Xavier, INF/OF2011 Nance, Shane, LHP2004	F
Nance, Shane, LHP2004 Negrón, Kristopher, INF2017-18	F
Nelson, Kyle, LHP2022- Nelson, Ryne, RHP2022-	F
Nieves Wil C 2012-13	Ė
Nippert, Dustin, RHP	
Norberto, Jordan, LHP2010 Nuñez, Vladimir, RHP1998-99	9
Nuño, Vidal, LHP 2014-15	9
0 O'Brien, Peter, INF/OF2015-16	9
Oeltjen, Trent, OF2009	9
Oieda, Augie, INF 2007-10	0.
Olson, Gregg, RHP1998-99 Olson, Tim, INF/OF2004	9
Oropesa, Eddie, LHP2002-03	5
Ortíz, Russ, RHP	9
Overbay, Lyle, INF2001-03, 2011-12 Owings, Chris, INF/OF2013-18	9
Owings, Micah, RHP 2007-08, '11	9
Pacheco, Jordan, INF2014-15	9
Padilla, Vicente, RHP1999-2000	9
Parker, Jarrod, RHP2011 Parra, Gerardo, OF2009-14	0.0
Parra, José, RHP2002	9
Paterson, Joe, LHP2011-14	
Patterson, John, RHP2002-03 Paul, Xavier, OF2014	
Payamps, Joel, RHP2019-20 Peacock, Matt, RHP2021-2022	9
Peacock, Matt, RHP2021-2022	9
Peguero, Jailen, RHP2007-08 Peña, Tony, RHP2006-09	3
Peña, Wily Mo, OF2011	9
Pennington, Cliff, INF2013-15 Peralta David OF 2014-22	3
Peralta, David, OF2014-22 Perdomo, Geraldo, INF2021 -	3
Peréz, Oliver, LHP2014-15, 22	3

Pham, Tommy, OF2023	Smith, Riley, RHP2020-
Pickett, Ricky, LHP1998	Snyder, Chris, C
Plesac, Dan, LHP 1999-2000 Pollock, A.J., OF 2012-18	Sodowsky, Clint, RHP1998 Solomon, Peter, RHP2023
Poppen, Sean, RHP 2021-2022	Soria, Joakim, RHP2021
Powell, Dante, OF1999	Sosa, Juan, INF2001
Prado, Martín, INF/OF 2013-14	Souza Jr., Steven, OF2018-19
Prinz, Bret, RHP2001-03 Putz, J.J., RHP2011-14	Sparks, Steve, RHP2004 Spivey, Junior, INF2001-03
Q	Springer, Russ, RHP 1998, 2000-01
Q Qualls, Chad, RHP2008-10	Spruill, Zeke, RHP2013-14
Quentin, Carlos, OF2006-07	Stange, Daniel, RHP2010
Raggio, Brady, RHP2003	Stankiewicz, Andy, INF1998 Stewart, Chris, C2018
Ramírez, J.C., RHP2015	Stinnett, Kelly1998-2000, '05
Ramirez, Noé, RHP2021-22	Stites, Matt, RHP2014-15
Ramos, Henry, OF2021	Stottlemyre, Todd, RHP 1999-2002
Randolph, Stephen, LHP 2003-04	Strzelecki Peter, RHP2023-
Ransom, Cody, INF2011-12 Rauch, Jon, RHP2008-09	Sulser, Cole, RHP2023 Suppan, Jeff, RHP1998
Ray, Robbie, LHP2015-20	Swarzak, Anthony, RHP2021
Reddick, Josh, OF2021	Swihart, Blake, OF2019
Reed, Addison, RHP2014-15	Swindell, Greg, LHP 1999-2002
Reimold, Nolan, OF2014	T L A BUD 1000 00
Reinheimer, Jack, INF2017 Reyes, Dennys, LHP2003	Telemaco, Amaury, RHP 1998-99 Terrero, Luis, OF2003-05
Reynolds, Mark, INF2007-10	Thatcher, Joe, LHP2013-14
Reynolds, Matt, LHP2013-15	Thomas, Alek, OF2022-
Reynolds, Shane, RHP2004	Thompson, Ryan, RHP2023-
Reynoso, Armando, RHP 1999-2002	Tomás, Yasmany, OF2015-17, '19
Rivera, Emmanuel, INF2022- Rivera, Saul, RHP2010	Tracy, Chad, INF/OF2004-09 Trumbo, Mark, OF/INF2014-15
Roberts, Ryan, INF/OF2009-12	
Robertson, Connor, RHP2008	Uceta, Edwin, RHP2022
Robertson, Mike, INF/OF1998	Upton, Justin, OF2007-12
Rodney, Fernando, RHP2017 Rodríguez, Félix, RHP1998	Valdez, Cesar, RHP2010
Rodríguez, Rafael, RHP2010	Valdez, Efrain, LHP1998
Roe, Chaz, RHP2013	Valverde, José, RHP2003-07
Rojas, Josh, OF/INF2019-23	VanMeter, Josh, INF2020-21
Romak, Jamie, INF/OF2015	Vargas, Carlos, RHP2023 Vargas, Claudio, RHP2005-06
Romero, Alex, OF2008-09 Rondón, Hector, RHP2020	Vargas, Ildemaro, INF 2017-21
Rosa, Carlos, RHP2010	Varsho, Daulton, C/OF 2020-2022
Rosales, Adam, INF2017	Vasquez, Esmerling, RHP 2009-11
Rosales, Leo, RHP2008-10	Vázquez, Javier, RHP2005
Ross, Cody, OF2013-14 Rowland-Smith, Ryan, LHP2014	Villafuerte, Brandon, RHP2004 Villarreal, Óscar, RHP2003-05
Ruffin, Johnny, RHP2000	Vizcaino, Luis, RHP2003-03
Ruiz, José, RHP2023	Vogt, Stephen, C2020-2021
Ryal, Rusty, INF/OF2009-10	Vosberg, Ed, LHP1999
Ryan, Rob, OF1999-2001	Wagner Tyler PHP 2016
Saalfrank, Andrew, LHP2023-	Wagner, Tyler, RHP2016 Walker, Christian, INF2017-
Sabel, Erik, RHP1999, 2001	Walker, Taijuan, RHP2017-19
Sadler, Donnie, INF/OF2004, '07	Ward, Turner, OF 1999-2000
Saito, Takashi, RHP2012	Weaver, Luke, RHP
Salas, Fernando, RHP2018 Salazar, Jeff, OF2007-08	Webb, Brandon, RHP2003-09 Weber, Neil, LHP1998
Saltalamacchia, Jarrod, C2015	Webster, Allen, RHP2015
Sanchez, Duaner, RHP2002	Weeks Jr., Rickie, OF2016
Sanders, Reggie, OF2001	Weems, Jordan, RHP2021
Saunders, Joe, LHP2010-12 Scherzer, Max, RHP2008-09	Wendelken, J.B., RHP2021-22 Wheeler, Ryan, INF2012
Schilling, Curt, RHP2000-03	White, Devon, OF1998
Schlereth, Daniel, LHP2009	Whitesell, Josh, INF2008-09
Schmidt, Konrad (C)2010-12	Wickman, Bob, RHP2007
Schoeneweis, Scott, LHP2009	Widener, Taylor, RHP2020-22
Schugel, A.J., RHP2015 Schultz, Bo, RHP2014	Wilhelmsen, Tom, RHP2017 Williams, Matt, INF1998-03
Schultz, Mike, RHP2007	Willis, Dontrelle, LHP2010
Scott, Robby, LHP2019	Wilson, Bobby, C2014
Scribner, Troy, RHP2018	Wilson, Josh, INF2009, '11, '13
Segura, Jean, INF2016	Witt, Bobby, RHP2001
Service, Scott, RHP	Wolcott, Bob, RHP1998 Womack, Tony, INF/OF 1999-2003
Sexson, Richie, INF2023	Worrell, Tim, RHP2005
Shaw, Bryan, RHP2011-12	Υ
Sherfy, James, RHP2017-19	Young, Alex, LHP2019-2021
Shipley, Braden, RHP2016-18	Young, Andy, INF/OF 2020-2021
Sipp, Tony, LHP2013 Sittinger, Brandyn, RHP2021	Young, Chris, OF2006-12 Young, Ernie, OF1999
Skaggs, Tyler, LHP2012-13	Z
Slaten, Doug, LHP2006-09	Zagurski, Mike, LHP2012
Small, Aaron, RHP1998	Zavada, Clay, LHP2009
Smith, Caleb, LHP 2020-2022	
	Zavala, Seby, C2023
Smith, Jason, INF2007 Smith, Pavin, INF/OF2020-	

Smith, Riley, RHP2020- Snyder, Chris, C2004-10
Snyder, Chris, C
Soria, Joakim, RHP2021
Soca Juan INE 2001
Souza Jr., Steven, OF2018-19
Sparks, Steve, RHP2004
Spivey Junior INF 2001-03
Springer, Russ, RHP 1998, 2000-01 Spruill, Zeke, RHP 2013-14 Stange, Daniel, RHP2010
Spruill, Zeke, RHP2013-14
Stange, Daniel, RHP2010
Stankiewicz, Andy, INF1998
Stewart, Chris, C
Stinnett, Kelly 1998-2000, '05
Stattlemure Todd DUD 1000 2002
Strzelecki Peter, RHP2023-
Sulser, Cole, RHP2023
Suppan, Jeff, RHP1998
Suppan, Jeff, RHP1998 Swarzak, Anthony, RHP2021
Swihart Blake OF 2019
Swindell, Greg, LHP 1999-2002
Telemaco, Amaury, RHP 1998-99
Telemaco, Amaury, RHP 1998-99
Terrero, Luis, OF2003-05
Thatcher, Joe, LHP2013-14
Thomas, Alek, OF2022- Thompson, Ryan, RHP2023-
Tomás Vasmany OF 2015-17 '10
Tracy Chad INF/OF 2004-09
Tomás, Yasmany, OF2015-17, '19 Tracy, Chad, INF/OF2004-09 Trumbo, Mark, OF/INF2014-15
U
Uceta, Edwin, RHP2022
Upton, Justin, OF2007-12
V Valdez, Cesar, RHP2010
Valdez, Cesar, RHP2010
Valdez, Efrain, LHP1998
Valverde, José, RHP2003-07
VanMeter, Josh, INF2020-21
Vargas, Carlos, RHP2023 Vargas, Claudio, RHP2005-06
Vargas, Claudio, KHP2005-06 Vargas, Ildemaro, INF2017-21
Varsho, Daulton, C/OF 2020-2022
Vasquez Esmerling RHP 2009-11
Vasquez, Esmerling, RHP 2009-11
Vasquez, Esmerling, RHP 2009-11 Vázquez, Javier, RHP2005
Vasquez, Esmerling, RHP2009-11 Vázquez, Javier, RHP2005 Villafuerte, Brandon, RHP2004 Villarreal, Óscar, RHP2003-05
Vasquez, Esmerling, RHP

Hanley Frias

Juan Sosa

Jerry Gil

Rick Schu*

Kevin Seitzer

Felipe López

Kelly Johnson

Brett Butler

Aaron Hill

Jean Segura

Jeff Mathis

Danny Klassen*

Carlos Baerga

Bob Melvin

Tony Abreu

Chip Hale*

Alan Trammell

Daniel Descalso

Evan Longoria

Tony Perezchica*

4

Chris Burke

-TIME NUMERICAL ROSTER

Andy Green* Danny Klassen* Orlando Hudson Carlos Ouentin **Bobby Crosby** A I Hinch Joel Youngblood Cody Ransom Didi Gregorius Eric Young Michael Bourn Cody Ross Welington Castillo Tony Perezchica* Jarrod Dyson Robby Hammock* Domingo Leyba* Luke Weaver Wilmer Difo Corbin Carroll Kyle Lewis

8 Mike DiFelice Rob Ryan* Ryan Christenson* Roberto Alomar Félix José Matt Kata³ Mike Aldrete Lee Tinsley Damion Easley* Rusty Ryal³ Jack Howell Gerardo Parra* Jarrod Saltalamacchia Tuffy Gosewisch* Chris lannetta Tony Perezchica* Mike Leake Domingo Leyba* Ildemaro Vargas* Starling Marte Jordan Luplow Geraldo Perdomo Dominic Fletcher

> Matt Williams Rick Schu* Scott Hairston* Jeff Cirillo Gerardo Parra* Tuffy Gosewisch* Tim Laker* Adam Rosales Jon Jay Josh Ŕoias*

Nick Heath

Dante Powell Craia Counsell 10 Tony Batista Quinton McCracken* Donnie Sadler Alex Cintrón* Emilio Bonifacio Andy Green* David Eckstein Royce Clayton Rustv Rval* Justin Upton Melvin Mora Josh Wilson* Collin Cowaill Turner Ward* Cliff Pennington Chris Herrmann Jamie Romak Deven Marrero Michael Freeman Adam Jones Josh Roias* Ketel Marte Jordan Lawlar

Andy Stankiewicz 11 Tony Womack **Buck Showalter** Robby Hammock* Mark Little Koyie Hill* Matt Kata* Scott Hairston* José Guillen Chip Hale* Richie Sexson . Cole Gillespie Augie Ojeda Josh Wilson* Steve Sax **Ender Inciarte** Sean Burroughs* Rickie Weeks Jr. A.J. Pollock Grégor Blanco Darnell Coles Alex Avila* lose Herrera* Eduardo Escobar* 12

Alek Thomas Jorge Fábregas Steve Finley Alex Cintrón* Andy Fox Chin Hale* Jason Conti* Jeff Salazar* Rvan Christenson* Henry Blanco Quinton McCracken* Eric Chavez Brent Mayne Stephen Drew Nolan Reimold Rubby De La Rosa Adam Eaton Jerry Narron* David Peralta Daulton Varsho Dominic Canzone Lourdes Gurriel Jr. Jace Peterson

13 Jason Conti* Midre Cummings Mark Davis Jeff Fassero Tony Clark* Alberto Callaspo* Rodrigo López Jason Kubel Nick Ahmed

Carlos Tosca Eddie Rodríauez Tim Olson Brian Barden Rvan Roberts Jake Elmore Martín Prado Xavier Paul Andy Green* Peter O'Brien* Rey Fuentes Eduardo Escobar* Caleb Joseph Andy Young* Asdrubal Cabrera Henry Ramos Gravson Greiner Matt Davidson Gabriel Moreno

15 Brent Brede Rob Ryan³ Bob Brenly Koyie Hill* Shawn Green Jeff Salazar* Dan Haren Micah Owings* Josh Bell Turner Ward* Mark Trumbo Phil Gosselin Ildemaro Vargas* Andy Young³ Drew Ellis **Emmanuel Rivera**

16 Travis Lee Reggie Sanders Chad Moeller* Casey Fossum Conor Jackson* Josh Wilson* Trent Oeltien Bo Porter Wily Mo Peña John McDonald Chris Owings Tim Locastro Jake Hager Buddy Kennedy*

17 Jim Presley Mark Grace Tommy Jones Bobby Estalella Brandon Webb* Robby Hammock* Trevor Bauer Alfredo Marte Torey Lovullo

18 Chris Jones Edwin Díaz* Chris Donnels Chad Tracy Gerardo Parra* Willie Bloomquist Bobby Wilson Gerald Laird Dave Magadan Carson Kelly

Damian Miller Ricky Bottalico Doug DeVore Orlando Hernández Miguel Montero Danny Dorn Shelby Miller Yasmany Tomás* Pavin Smith

Jake Lamb* Tyler Clippard Armando Revnoso Mitch Haniger Luis Terrero* Sócrates Brito* Mark Reynolds Blake Swihart Geoff Blum Josh VanMeter Wil Nieves Yonny Hernandez Roger Kieschnick Rvne Nelson* Allen Webster 20 - Retired in 2010 Brandon Drury* Jeff Suppan Wyatt Mathisen Luis Gonzalez Drew Ellis

Dwayne Murphy Randy Choate* Al Pedrique Jason Smith Jamie D'Antona Lorenzo Bundy*

Willie Blair

Dan Plesac

Robin Yount

Chris Snyder

Ryan Church

Tyler Graham

Tony Campana

Zach Duke

Jack Cust

Mike Hampton Sean Burroughs* Jason Marquis Ryan Wheeler Heath Bell Zack Greinke Stephen Vogt Cooper Hummel Tony Perezchica* 22

Devon White Greg Swindell Mike Koplove* Hensley Meulens losé Cruz Ir Bob Wolcott* Eric Byrnes Lenny Harris Aaron Heilman* Danny Bautista Xavier Nadv Claudio Vargas* Matt Lindstrom Josh Whitesell Eric Hinske* Brandon Allen* Mike Harkey Kvle Jensen . Jorge De La Rosa Jake Lamb* Josh Reddick Brad Ziegler Caleb Smith

Seth Reer

23 Gregg Olson Bob Wolcott* Bernard Gilkey Matt Mieske Brian Bruney* Jeff DaVanon* Lyle Overbay* Steve Sparks Javier Vázguez Johnny Estrada Sócrates Brito* Kirk Gibson T.J. McFarland Óscar Hernández* Jake McCarthv* Mike Butcher Scott McGough

Zac Gallen* 24 Karim García Bob Welch* John Patterson Lorenzo Bundy* Chris Young Matt Davidson Yasmany Tomás* Luke Weaver Noe Ramirez Kyle Nelson 25 David Dellucci

Miguel Batista* Jake McCarthy* Alan Zinter Troy Glaus 32 Brandon Allen Alan Embree Adam LaRoche Don Baylor Albie López Archie Bradley Bob Welch* Corbin Martin Rick Helling

Kevin Jarvis Lance Cormier LD Durbin **Bob Wickman** Adam Dunn Craig Breslow Matt Albers Clav Buchholz

Zach Davies

Greg Colbrunn* Shea Hillenbrand **Buddy Groom** Brandon Medders* Alex Romero John Hester* Chris Johnson Nick Evans Andy Marte Óscar Hernández* J.D. Martínez Steven Souza Jr. Hector Rondón Bryan Holaday

Tommy Pham 35 Kelly Stinnett Chris Speier Mike Myers Brvan Price Clay Zavada Trevor Cahill A.J. Schugel Merrill Kelly 30

Todd Stottlemyre Mel Stottlemyre, Jr.* David Hernandez*

31 Russ Springer* Aaron Small Matt Mantei Edgar Gonzalez* Matt Herges* Tony Clark* John Hester* Ian Kennedy Jordan Pacheco Kyle Drabek Brad Boxberger Alex Avila* Caleh Smith Ian Kennedy

Todd Stottlemvre³

Randy Choate* Byung-Hyun Kim* Esmerling Vasquez Brandon McCarthy Kevin Cron Chris Devenski Brandon Pfaadt Jay Bell

Randy Choate* Billy Buckner Konrad Schmidt Russell Branyan Alberto Castillo David Holmberg Jake Barrett Matt Grace LR Rukauskas Mark Melancon

34 Brian Anderson Stephen Randolph* Tony Clark* Conor Jackson³ loe Saunders Mike Jacobs Chaz Roe Mel Stottlemvre Jr.* Tyler Wagner Braden Shipley Jon Duplantier*

Greg Colbrunn* Dontrelle Willis Braden Shipley Ron Gardenhire Matt Andriese Joel Payamps* Joe Mantiply

36 Clint Sodowsky Mike Morgan Erik Sabel* Brady Raggio Scott Service Kerry Ligtenberg Jailen Peguero Tom Gordon Edwin Jackson Wade Miley Enrique Burgos John Ryan Murphy Joel Pavamps* Joe Mantiply Tyler Clippard* lose Herrera* Anthony Misiewicz

37 Omar Daal Junior Spivey Shane Reynolds **Brad Halsey** Juan Cruz Bryan Shaw* Lvle Overbav* Tyler Skaggs Matt Stites Chris Stewart Kevin Ginkel

38 Joel Adamson Alex Cabrera* Curt Schilling Brandon Lyon Luke Carlin Sam Demel Will Harris* Robbie Ray Anthony Swarzak Paul Sewald

39 Barry Manuel Alex Cabrera* Chad Moeller* Mike Fetters* Javier López Brian Bruney* Jeff DaVanon* Dana Eveland Jordan Norberto Max Scherzer Brvan Shaw* Dave McKay

40 Andy Benes Darren Holmes* **Bobby Witt** Eddie Oropesa* Shane Nance Dennys Reyes Bill Murphy loe Kennedy Zach Kroenke J.J. Putz Andrew Chafin* Madison Bumgarner Bryce Jarvis

Edwin Díaz* Bobby Chouinard* **Bret Prinz** Greg Aquino Connor Robertson Daniel Hudson Jeremy Hazelbaker Troy Scribner Jake Diekman Wilmer Flores Junior Guerra Jordan Weems 42 - Retired in 1997

Jackie Robinson

43

Yamil Benítez Dan Carlson Miguel Batista* Raul Mondesi Brandon Villafuerte Josh Kroeger César Valdez Zach Kroenke* Matt Langwell Addison Reed Edwin Escobar Mike Fetters* Paul Fry Slade Cecconi 44

Amaury Telemaco Erubiel Durazo Michael Gosling Alberto Callaspo* Micah Owings* Bryan Augenstein Aaron Heilman* Paul Goldschmidt

45 Vicente Padilla Ken Huckaby Flmer Dessens Chad Durbin Claudio Vargas* Tim Worrell

-TIME NUMERICAL ROST Terry Mullholland Juan Brito 51 - Retired in 2015 63 77 Doug Slaten* Russ Ortíz Mike Robertson Brian Butterfield Efrain Valdez Doug Slaten³ D.J. Carrasco Randy Johnson Jonathan Albaladejo Kam Mickolio Enrique Gonzalez Robert Ellis Mike Koplove* Charles Brewer loe Martínez Yusmeiro Petit* Brandon Webb* IC Gutiérrez Robby Scott Fric Hinske* 52 Matt Reynolds Kris Benson Shawn Estes Bo Schultz Stuart Fairchild Barry Enright Mark Connor Casey Daigle* Jeremy Hellickson Matt Buschmann Ryan Cook Justin Martinez Mike Mohler 78 Kristopher Negrón Takashi Saito Blaine Boyer Adam Loewen José Parra 64 Drew Hedman Taylor Clarke Randall Delgado Duaner Sanchez Josh Collmenter Stefan Crichton Keurv Mella 80 Buddy Kennedy* Abraham Almonte Matt Koch Drey Jameson* Andrew Good Sean Poppen Wilson Valera Carlos Vargas Joakim Soria Brandon Medders* Jake Faria Peter Solomon Diego Castillo 81 J.B. Wendelken Austin Adams 46 Luis Vizcaino 65 Ryan Thompson Mike Schultz* Willie Banks 49 56 Jeff Bajenaru Joev Krehbiel Jon Garland 82 Scott Brow Bryan Corey Frik Sabel* Rafael Rodríguez Luis Frias Daniel Stange leff Motuzas Darren Holmes* Byung-Hyun Kim* Nelson Figueroa Armando Galarraga Brad Bergesen 66 Russ Springer* Edgar Gonzalez* Óscar Villarreal Oliver Peréz leff Banister Neil Weber Zeke Spruill Tony Peña Wil Ledezma Doug Davis Vicente Campos 83 Yoshihisa Hirano Zack Godley Tim Laker* Daniel Schlereth Daniel Cabrera Carlos Rosa Mark Reed Ryan Buchter Edwin Uceta **Bob Howry** Mike Zagurski Saul Rivera Zac Gallen* Dan Butler Brandyn Sittinger José Ruiz Juan Miranda Tony Sipp Yhency Brazoban Jeremy Beasley Jose Queliz Ryne Nelson* Patrick Corbin Mike Bolsinger Jarrod Parker Brett de Geus 67 Vladimir Nuñez* 84 Riley Smith Ariel Prieto Eury De La Rosa Reyes Moronta Humberto Quintero Glenn Sherlock Tyler Holton Stone Garrett Alex Young J.C. Ramírez Seby Zavala Christian Walker Tyler Gilbert Keith Hessler 99 47 60 68 Steve Hathaway Taijuan Walker Félix Rodríguez 54 Scott Schoeneweis Sócrates Brito* Fernando Rodney Troy Brohawn Miguel Aguilar Kevnan Middleton Ernie Young Ben Ford Bradin Hagens Stephen Randolph* Greg Holland Drey Jameson Johnny Ruffin Ed Vosberg J.J. Hoover 70 Eddie Oropesa* Kole Calhoun Nick Bierbrodt John Frascatore Luis "Pipe" Urueta Matt Herges Casey Daigle* *Indicates multiple Eddie Oropesa* Geraldo Guzmán 57 Dallas Keuchel Luis "Pipe" Urueta uniform numbers. Jason Grimsley José Valverde Ricky Pickett Chuck Kniffin 61 71 Bobby Korecky Leo Rosales Dennis Lewallyn Bobby Chouinard* Lyle Overbay* Mike Fetters Barry Enright Joe Paterson Jason Bulger Eric Knott Liván Hernández Tuffy Gosewisch* 72 Jhoulys Chacín Jorge Julio Chris Capuano Bronson Arroyo Joe Thatcher* Peter O'Brien* Yusmeiro Petit* Armando Almanza Garvin Alston Silvino Bracho Vidal Nuño Brent Strom David Hernandez* Chad Qualls **Dustin Nippert** Seth Frankoff Dominic Leone Charles Nagy Kris Medlen Kevin Mulvey 73 Tom Wilhelmsen Nabil Crismatt Patrick Kivlehan Ryan-Rowland Smith Jon Rauch Rick Short James Sherfy 62 Andrew Chafin* Evan Marshall Joe Thatcher* Artie Lewicki Mike Schultz* 74 Anthony Banda Travis Bergen Chase Anderson Humberto Castellanos Brett Jackson Ine Mather Matt Peacock Yoan López Jerry Narron* Cole Sulser Brandon Drury* 75 PLAYERS Tommy Henry Noé Ramirez Fernando Salas Zac Curtis Damion Easley Kyle Nelson* Ion Duplantier* 48 Humberto Mejia Taylor Widener Miguel Castro Chris Michalak 76

FRANCHISE FIRSTS

Andrew Chafin*

Andrew Saalfrank

MISCELLANEOUS

CEREMONIAL FIRST PITCH: Richard and Ashley Volpe (6-year old twins randomly selected from the stands, sitting in sec. 331).

NATIONAL ANTHEM: Alice Cooper; Rob Halford, formerly of Judas Priest; Nils Lofgren, of Bruce Springsteen and the E-Street Band band; Dave Mustaine of Megadeath; Kim and Joni Sledge of Sister Sledge; Andy West of the Dixie Dregs; Robin Wilson, formerly of the Gin Blossoms; local stars Alice Tatum and Margo Reed and soul singer Sam Moore.

POOL SCUBA DIVERS: Tim Hattrick and Willy D. Loon, formerly of KNIX radio. INDIAN BLESSING: Vernon Foster of the American Movement.

UMPIRES: Jim Quick, Dana DeMuth, Gary Darling, Larry Poncino.

GAME: 3/31/98 vs. COL.

Vladimir Nuñez*

Rod Barajas

TIME OF GAME: 2:50, 3/31/98 vs. COL. ROOF OPENING: 7:45 p.m., 3/31/98.

WIN: 4/5/98 vs. SF, 3-2. LOSS: 3/31/98 vs. COL, 9-2. ROAD WIN: 4/8/98 @ LAD, 3-0. ROAD LOSS: 4/7/98 @ LAD, 9-1.

EXTRA-INNING WIN: 4/25/98 @ FLA, 11 inn. (4-3).

SHUTOUT: 4/8/98 @ LAD, Brian Anderson (8.0 IP) & Félix Rodríguez (1.0 IP),

RAINOUT: 4/15/98 @ STL, rescheduled as doubleheader on 4/16. EJECTION: Devon White by home plate umpire Angel Hernández, 4/3/98 vs. SF, 1st inn.

PITCHING

PITCH: Andy Benes, 3/31/98 vs. COL @ 8:22 p.m. to Mike Lansing (ball).

LOSING PITCHER: Andy Benes, 3/31/98 vs. COL. WINNING PITCHER: Andy Benes, 4/5/98 vs. SF.

SAVE: Félix Rodríguez, 4/5 vs. SF.

STRIKEOUT: by Andy Benes, Larry Walker, 3/31/98 vs. COL, 3rd inn. STRIKE OUT THE SIDE: Willie Blair, May 3 @ MON, 2nd inn.

COMPLETE GAME: Brian Anderson, 4/13/98 @ SD, 8.0 IP (Lost, 1-0). COMPLETE GAME WIN: Andy Benes, 4/16/98 @ STL (GM-2), 9.0 IP (Won, 8-2). SHUTOUT: 7/30/98 vs. CHC, Omar Daal (4-0), 4-hitter.

PERFECT GAME: Randy Johnson, 5/18/04 @ ATL, 9.0 IP (Won, 2-0)

BATTING

Mike Koplove*

Jack Reinheimer Dan Carlson

BATTER: Devon White, 3/31/98 vs. COL (struck out by Darryl Kile).

BASERUNNER: Travis Lee, 1st inn., 3/31/98 vs. COL (single off Darryl Kile). HIT: Travis Lee, 1st inn., 3/31/98 vs. COL (single off Darryl Kile).

RUN SCORED: Travis Lee, 6th inn., 3/31/98 vs. COL.

RBI: Travis Lee, 6th inn., 3/31/98 vs. COL off Darryl Kile.

DOUBLE: Chris Jones, 8th inn., 4/2/98 vs. COL off Mike DeJean. TRIPLE: Brent Brede, 4/3/98 vs. SF, 9th inn., off Robb Nen.

HOME RUN: Travis Lee, 3/31/98 vs. COL, 6th inn., off Darryl Kile.

GRAND SLAM: Matt Williams, 4/14/98 @ STL, 4th inn., off Kent Mercker. HOME RUN (BY PITCHER): Andy Benes, 4/10/98 @ SD, 2nd inn., off Kevin

Brown. TWO HOME RUNS IN A GAME: Matt Williams, 4/25/98 @ FLA.

LEADOFF HOME RUN: Devon White, 5/1/98 @ MON, off Javier Vázquez.

HOME RUN INTO THE POOL: Mark Grace, 5/12/98, 6th inn., off Andy Benes. D-BACK HOME RUN INTO THE POOL: Devon White, 5/16/98 vs. PIT, 1st inn., off Jason Schmidt.

HOME RUN INTO FRIDAY'S FRONT ROW: Yamil Benítez, 6/27/98 vs. SEA, 2nd inn., off Jeff Fassero (452 ft.).

STOLEN BASE: Travis Lee, 4/1/98 vs. COL, 1st inn., off John Thomson and

STEAL OF HOME: Andy Fox, 8/16/98 vs. NYM, 1st inn., off Hideo Nomo and Mike Piazza (double steal).

PINCH-HIT HOME RUN: Tony Batista, 8/3/98 @ CHC, 5th inn., off Don Wengert (2-run).

BALL INTO POOL BY D-BACKS: Matt Williams, 4/3/98 vs. SF, 6th inn., off Mark Gardner (ground-rule double).

HIT BY PITCH: Jay Bell, 4/2/98 vs. COL, 3rd inn., by Pedro Astacio.

DEFENSIVE

OPPONENT'S ERROR: Vinny Castilla, 4/1/98 vs. COL, 2nd inn.. D-BACKS ERROR: Edwin Díaz, 4/1/98 vs. COL, 6th inn..

RETIRED NUMBERS

20

LUIS GONZALEZ, OF

D-BACKS CAREER

YEARS: 1999-2006

ACQUIRED: Traded by Detroit on Dec. 28, 1998 for OF Karim García.


AWARDS: 5x NL All-Star (1999, 2001-03, '05); 2001 NL Silver Slugger (OF); 2x NL Player of the Month (April 2001 & June 2001); 4x NL Player of the Week; 2005 Branch Rickey Award.

NOTES: Luis Gonzalez's No. 20 was the first former D-backs player to have his number retired by the organization...he is the franchise's all-time leader in nearly every offensive category after an 8-year stint with the D-backs from 1999-2006...Gonzo is remembered for his game-winning single in the bottom of the ninth inning in Game 7 of the 2001 World Series that gave the D-backs their first World Championship.

NUMBER RETIREMENT: Aug. 7, 2010.

ı	YEAR	AVG	G	AB	R	Н	2B	HR	RBI	BB	OBP	SLG	OPS	
ı	1999	.336	153	614	112	206	45	26	111	66	.403	.549	.952	l
ı	2000	.311	162	618	106	192	47	31	114	78	.392	.544	.935	l.
ı	2001	.325	162	609	128	198	36	57	142	100	.429	.688	1.117	Į.
ı	2002	.288	148	524	90	151	19	28	103	97	.400	.496	.896	l
ı	2003	.304	156	579	92	176	46	26	104	94	.402	.532	.934	ŀ
ı	2004	.259	105	379	69	98	28	17	48	68	.373	.493	.866	ŀ
ı	2005	.271	155	579	90	157	37	24	79	78	.366	.459	.825	ŀ
ı	2006	.271	153	586	93	159	52	15	73	69	.352	.444	.795	ŀ
ı	D-backs	.298	1194	4488	780	1337	310	224	774	650	.391	.529	.919	ŀ
_	MLB	.283	2591	9157	1412	2591	596	354	1439	1155	.367	.479	.845	ŀ

	ON THE D-	BACKS ALL	-TIME LEADERBO	ARD	
CATEGORY	RANK	NO.	CATEGORY	RANK	NO.
Games	1st	1,194	Average*	1st	298
Hits	1st	1,337	Slugging Pct.*	2nd	529
Home Runs	1st	224	On-base Pct.*	2nd	391
RBI	1st	774	OPS*	2nd	919
Total Bases	1st	2,373	Walks	2nd	650
Extra-Base Hits.	1st	561	* min. 1,000 plat	e appearance	25



5] RANDY JOHNSON, LHP

D-BACKS CAREER YEARS: 1999-2004, '07-08

ACQUIRED: Signed by Arizona as a free agent on Dec. 10. 1998.

AWARDS: 5x NL All-Star (1999-2002, '04); 4x NL Cy Young Award winner (1999-20); 4x NL Pitcher of the Month (July 1999, April 2000, April 2002 & Sept. 2002): 6x NL Pitcher of the Week.

NOTES: In 2015, Randy Johnson became the first player to be enshrined in the National Baseball Hall of Fame wearing a D-backs logo...the 10-time All-Star ranks second on the Major League strikeout list with 4,875, and holds nearly every major career pitching record in D-backs' franchise history...won 4 career ERA crowns (3 with Arizona) and 9 strikeout titles (5), tossed a perfect game on May 18, 2004 @ Braves and a no-hitter on June 2, 1990 vs. Detroit... named co-MVP of the 2001 World Series.

HALL OF FAME INDUCTION: 2015

NUMBER RETIREMENT: Aug. 8, 2015.

YEAR	W-L	ERA	GS	CG	SH	IP	Н	R	ER	BB	SO	WHIP
1999	17-9	2.48	35	12	2	271.2	207	86	75	70	364	1.02
2000	19-7	2.64	35	8	3	248.2	202	89	73	76	347	1.12
2001	21-6	2.49	34	3	2	249.2	181	74	69	71	372	1.01
2002	24-5	2.32	35	8	4	260	197	78	67	71	334	1.03
2003	6-8	4.26	18	1	1	114	125	61	54	27	125	1.33
2004	16-14	2.6	35	4	2	245.2	177	88	71	44	290	0.90
2007	4-3	3.81	10	0	0	56.2	52	26	24	13	72	1.15
2008	11-10	3.91	30	2	0	184	184	92	80	44	173	1.24
D-backs	118-62	2.83	233	38	14	1630.1	1325	594	513	416	2077	1.07

MLB 303-166 3.29 603 100 37 4135.1 3346 1703 1513 1497 4875 1.17

	ON THE D-	BACKS ALL	-TIME LEADERBO	ARD	
CATEGORY			CATEGORY		NO.
Wins					174
Starts	1st	232	ERA*	1st	2.84
Innings Pitched	1st	1630.1	Opponent Aver	age*1st	221
Strikeouts	1st	2077	*		
Complete Game	es1st	38	* as a starting pi	tcner	
Shutouts					



JACKIE ROBINSON

MLB CAREER

YEARS: 1947-1956

AWARDS: 6x NL All-Star (1949-54), 1947 Rookie of the Year, 1949 NL Most Valuable Player.

NOTES: Bud Selig announced on April 15, 1997, that Jackie Robinson's No. 42 was retired by Major League Baseball, barring players on any Major League club to wear the number...as an exception to the retired number policy, MLB has recently begun honoring Robinson's legacy by allowing players to wear No. 42 on April 15 each season to celebrate Jackie Robinson Day... for the 60th anniversary of Robinson's Major League debut, MLB invited players to wear No. 42 on Jackie Robinson Day in 2007...the gesture was originally the idea of Ken Griffey, Jr., who sought Rachel Robinson's permission to wear the number... after receiving her permission, Selig not only allowed Griffey to wear the number, but also extended an invitation to all clubs to do the same.



HALL OF FAME INDUCTION: 1962

NUMBER RETIREMENT: April 15, 1997.

BASEBALL OPERATIONS

TEAM DECODING

			EAM RECORDS
SEASON -	- CLUB GENERAL	SEASON	SERIES SWEPT BY D-BACKS, HOME
	NS, SEASON	(MIN. 4 (
100 98	1999 2002	6-0 4-0	PHI, 1999 & 2000 4x (last: SF, 2008)
94	2011		SERIES SWEPT BY D-BACKS, ROAD
93 92	2017 2001	(MIN. 4 (4-0	
	NS, SEASON, HOME		9x (last: PIT, 2019) SERIES SWEPT BY OPPONENT
55	2002	(MIN. 6	GAMES)
52	1999 & 2017	0-7	St. Louis, 2015
51 50	2011 2007	0-6 SFASON	Montreal, 2004 SERIES SWEPT BY OPPONENT, HOME
48	2001 & 2008	(MIN. 4	
	NS, SEASON, ROAD	0-4	7x (last: WSH, 2018)
48 44	1999 2001	(MIN. 4	SERIES SWEPT BY OPPONENT, ROAD GAMES)
43	2002 & 2011	0-9	SF, 2021
42	2018	0-6 0-4	SD, 1998
41 MOST WI	2005, 2017, 2019, 2023 NS, SEASON, INTERLEAGUE		5x (last: MIL, 2021) SWEPT BY D-BACKS
21	2023^	12	1999
14	2019	11	2002
12 11	2017 & 2022 2002, 2003, 2013, 2015, 2020*	10 9	2017, 2019 2000, 2001 & 2011
10	2011 & 2018	8	2007 & 2008
	SSES, SEASON		SWEPT BY D-BACKS, HOME
111 110	2004 2021	7 6	2002 & 2011 1999, 2000, 2001, 2008 & 2017
98	2014	4	2003, 2007, 2010, 2012, 2013 & 2023
97	1998 & 2010	3	2005, 2006, 2018, 2019, 2020*
93 MOST LO	2016 SSES, SEASON, HOME	2 SERIES S	2009, 2016 & 2022 SWEPT BY D-BACKS, ROAD
52	2004	6	1999
49	2021	4	7x (last: 2019)
48 47	2014 & 2016 1998	3 2	1998, 2000, 2001, 2012, 2018 & 2023 2005, 2008, 2011, 2013 & 2022
45	2005 & 2009	1	2003, 2009 & 2014
	SSES, SEASON, ROAD		SWEPT BY OPPONENTS 2004
61 59	2021 2004	19 15	2004
56	2010	13	2016
50	1998 & 2014	11 9	1998
47 MOST LO	2008, 2009 & 2022 SSES, SEASON, INTERLEAGUE	-	2009 & 2015 Swept by Opponents, Home
25	2023^	9	2004
16	2021	6	1998, 2010 & 2016
15 13	2016 2014	3	8x (last: 2023) 2000 & 2013
12	2004		SWEPT BY OPPONENTS, ROAD
MOST WI	NS OVER ONE CLUB, SEASON COL, 2008	10 9	2004 2010
14	COL, 2008 COL, 2002	7	2008 & 2016
13	COL, 2001, 2011 & 2015; LAD, 2005	6	2009 & 2015
12 MOST WI	8x (last: SD, 2018) NS VS. ONE CLUB, SEASON, HOME	5 SHIITOII	1998, 2000, 2006 & 2014 TS Participated in
9	SD & COL, 2002	25	2022
8	5x (last: SF, 2017)	23	2003
7 6	9x (last: SD, 2019) 16x (last: SF, 2022)	22 20	1998 & 2009 2001 & 2002
	NS OVER ONE CLUB, SEASON, ROAD	19	2005, 2007 & 2015
8	LAD, 2005; SF, 2015	SHUTOUT	
7 6	SF, 2019; SD, 2018; COL, 2006 & 2008 9x (last: COL, 2017)	13 12	2001 4x (last: 2015)
	SSES TO ONE CLUB, SEASON	11	2003, 2017, 2019
17	SF, 2021	10	3x (last: 2022)
16 15	LAD, 2004 & 2021 LAD, 2014	9 Shutou	5x (last: 2018) TS WON, HOME
14	SF, 2003 & 2004; LAD & SD, 2022	8	2011
13	7x (last: SF, 2016)	7	3x (last: 2009)
9	SSES TO ONE CLUB, SEASON, HOME SF, 2016	6 5	4x (last: 2018) 5x (last: 2023)
8	LAD, 2004 & 2014	4	3x (last: 2019)
7	7x (last: LAD & SD, 2022)		TS WON, AWAY
6 MOST LO	8x (last: COL & SF, 2018) SSES TO ONE CLUB, SEASON, AWAY	8 7	2003 6x (last: 2019)
9	3x (last: LAD & SF, 2021)	6	2012
8	5x (last: LAD, 2015)	5	4x (last: 2022)
7 6	13x (last: LAD & SD, 2022) 16x (last: SF, 2022)	4 Shutou	5x (last: 2023) TS LOST
SEASON	SERIES SWEPT BY D-BACKS	16	1998
(MIN. 6 G		15	2022
6-0	CIN, 2002; HOU, 2012	13 12	2014 2003
		11	2010

	SHUTOUT	S LOST, HOME
	9	1998
	8	2014
	7 6	2022 2003
	4	5x (last: 2023)
	SHUTOUT 9	S LOST, AWAY 2010
	8	2009 & 2022
	7	1998 & 2012
	6 5	4x (last: 2005) 6x (last: 2018)
		S, MOST VS. ONE OPPONENT
	5 4	SF, 2015
	3	SD, 2002 5x (last: LAD, 2012)
		S, MOST BY ONE OPPONENT
	5 4	LAD, 2003 LAD, 2002
	3	13x (last: LAD & SD, 2022)
		GAMES PLAYED
	55 53	2003 & 2013 2014
	52	2007 & 2017
	51	2018
	50 ONE-RUN	2019 GAMES WON
	34	2013
3	32 30	2007 2003
	29	2017
	28	2005 & 2011
		GAMES WON, HOME
3	22 19	2007 & 2013 2005
	18	2003 & 2017
	17 16	2011 2002, 2008 & 2019
		GAMES WON, ROAD
	12	2003 & 2013
	11 10	6x (last: 2018) 1999, 2007, 2016 & 2022
	9	1998, 2005, 2009 & 2023
	8	2000 & 2019
	UNE-RUN 31	GAMES LOST 2004 & 2018
	30	2014
	29	2022
	27 26	2000, 2009 & 2012 2006 & 2019
	ONE-RUN	GAMES LOST, HOME
	14 13	2014 & 2018 1998, 2004 & 2023
	12	2006, 2015, 2019 & 2022
	11	2012
	10 ONF-RUN	2001 & 2005 GAMES LOST, ROAD
	19	2000
	18	2004 & 2009
	17 16	1999, 2003, 2018 & 2022 2012 & 2014
	15	2001 & 2017
		NING GAMES PLAYED 2013
	25 21	1999
	18	2015 & 2019
	16 15	2003, 2014 & 2016 2001, 2005 & 2009
		NING GAMES WON
	17	2013
	11 10	1999 2009 & 2014
	9	6x (last: 2019)
	8	4x (last: 2016)
	EXTRA-IN 7	NING GAMES WON, HOME 2011
	6	1999, 2005 & 2013
	5 4	7x (last: 2019) 2009 & 2017
	3	2003, 2004, 2006, 2022 & 2023

*60-game season ^ New Balanced Schedule Began

<u> </u>	EXTRA-INNING GAMES WON, ROAD	VS. LEFT-HANDED STARTERS WON, HOME	AT-BATS, HIGHEST
	11 2013	21 2012	5,676 2013
	6 2009	16 1999	5,665 2016
S	5 4x (last: 2017)	15 2003, 2017 & 2023	5,658 1999
≧	4 6x (last: 2019)	14 6x (last: 2022)	5,649 2015
EXECUTIVES	3 8x (last: 2018)	13 2000 & 2002	5,645 2006
X	EXTRA-INNING GAMES LOST	VS. LEFT-HANDED STARTERS WON, ROAD 16 1999 & 2008	AT-BATS, LOWEST
	10 1999 9 2015, 2018 & 2019	16 1999 & 2008 15 2002	1,997 2020* 5,351 2022
	8 6x (last: 2016)	14 2007 & 2018	5,398 2007
	7 2005 & 2022	13 2023	5,409 2007
	EXTRA-INNING GAMES LOST, HOME	12 2003, 2015 & 2016	5,421 2011
	6 2018	VS. LEFT-HANDED STARTERS LOST	MOST RUNS SCORED, D-BACKS
	5 2019	41 2004	908 1999
	4 4x (last: 2016)	32 2010	819 2002
No	3 8x (last: 2022) EYTDA-INNING CAMES LOST DOAD	31 2012 30 2009 & 2018	818 2001 813 2019
ORGANIZATION	EXTRA-INNING GAMES LOST, ROAD 8 1999	30 2009 & 2018 25 2014 & 2022	812 2017
ZIN	6 2004	VS. LEFT-HANDED STARTERS LOST, HOME	FEWEST RUNS SCORED, D-BACKS
GA	5 4x (last: 2015)	20 2004	269 2020*
8	4 8x (last: 2022)	16 2009 & 2014	615 2004 & 2014
	3 2008, 2009 & 2018	15 2012 & 2018	665 1998
	DOUBLEHEADERS PLAYED	14 1998 & 2022	685 2013
	3 2006 & 2022	13 2010	693 2018
	2 1998 & 2014 Doubleheaders record (W-L-S)	VS. LEFT-HANDED STARTERS LOST, ROAD 21 2004	HITS, MOST 1,566 1999
]	10-5-10	19 2010	1,506 1999
	DOUBLEHEADERS RECORD, HOME	16 2012	1,494 2001 & 2015
IAF	3-0-0	15 2003, 2018 & 2023	1,479 2016
S	Won: MIA, 2012; TEX, 2013; COL, 2020*	14 2008 & 2009	1,471 2002
S	DOUBLEHEADERS RECORD, AWAY	PLAYERS USED (OVERALL)	HITS, FEWEST
COACHES & STAFF	7-5-10 Wan: SD 2022: ATL 2021: COL (2x) 2015:	64 2021 57 2022	482 2020*
OAI	Won: SD, 2023; ATL, 2021; COL (2x), 2015; ATL, 2006; NYM, 2002, 2003	54 2023	1,232 2022 1,283 2018
0	Lost: COL, 2004; PHI, 2005; WSH, 2006; WSH,	52 2x (last: 2014)	1,297 2021
	2022; LAD, 2022	51 2011	1,350 2007
	Split: 10x (last: LAD, 2022)	PITCHERS USED	DOUBLES, MOST
	1-0 GAMES WON	41 2021	331 2006
	3 2007	33 2022	318 2008
	2 5x (last: 2019)	30 2018 & 2023 29 2016	314 2017 308 2021
	1-0 GAMES LOST 3 6x (last: 2017)	29 2016 28 2010	308 2021 307 2009 & 2012
SS	2 8x (last: 2023)	TOTAL ATTENDANCE	DOUBLES, FEWEST
PLAYERS	VS. RIGHT-HANDED STARTERS WON	3,604,237 1998	101 2020*
PL/	70 2002 & 2011	3,200,103 2002	235 1998
	68 1999 & 2017	3,019,654 1999	259 2014 & 2018
	67 2001	2,946,097 2000	262 2022
	62 2000 & 2007 60 2015 & 2019	2,805,542 2003	274 2023 TRIPLES, MOST
	60 2015 & 2019 VS. RIGHT-HANDED STARTERS WON, HOME	SEASON - CLUB BATTING	56 2016
	42 2002	BATTING AVERAGE, HIGHEST	50 2018
S	37 2011 & 2017	.277 1999	48 2015
종	36 1999, 2007 & 2008	.267 2001, 2002 & 2006	47 2003, 2008 & 2014
율	34 2000 & 2001	.265 2000	46 1998 & 1999
త	32 2015	.264 2015 .263 2003	TRIPLES, FEWEST
R		.263 2003	
9 1	VS. RIGHT-HANDED STARTERS WON, ROAD	RATTING AVERAGE LOWEST	12 2020* 24 2022
- S	34 2005	BATTING AVERAGE, LOWEST .230 2022	24 2022
HISTORY & RECORDS		BATTING AVERAGE, LOWEST .230 2022 .235 2018	
	34 2005 33 2001 & 2011	.230 2022	24 2022 27 2005
TEAM HIST	34 2005 33 2001 & 2011 32 1999 31 2017 30 2019	.230 2022 .235 2018 .236 2021 .241 2020*	24 2022 27 2005 31 2013 & 2021 33 2012 HOME RUNS, MOST
	34 2005 33 2001 & 2011 32 1999 31 2017 30 2019 VS. RIGHT-HANDED STARTERS LOST	.230 2022 .235 2018 .236 2021 .241 2020* .246 1998	24 2022 27 2005 31 2013 & 2021 33 2012 HOME RUNS, MOST 220 2017 & 2019
	34 2005 33 2001 & 2011 32 1999 31 2017 30 2019 VS. RIGHT-HANDED STARTERS LOST 75 1998	.230 2022 .235 2018 .236 2021 .241 2020* .246 1998 SLUGGING PERCENTAGE, HIGHEST	24 2022 27 2005 31 2013 & 2021 33 2012 HOME RUNS, MOST 220 2017 & 2019 216 1999
TEAM	34 2005 33 2001 & 2011 32 1999 31 2017 30 2019 VS. RIGHT-HANDED STARTERS LOST	.230 2022 .235 2018 .236 2021 .241 2020* .246 1998 SLUGGING PERCENTAGE, HIGHEST .459 1999	24 2022 27 2005 31 2013 & 2021 33 2012 HOME RUNS, MOST 220 2017 & 2019
TEAM	34 2005 33 2001 & 2011 32 1999 31 2017 30 2019 VS. RIGHT-HANDED STARTERS LOST 75 1998 73 2014	.230 2022 .235 2018 .236 2021 .241 2020* .246 1998 SLUGGING PERCENTAGE, HIGHEST .459 1999	24 2022 27 2005 31 2013 & 2021 33 2012 HOME RUNS, MOST 220 2017 & 2019 216 1999 208 2001
TEAM	34 2005 33 2001 & 2011 32 1999 31 2017 30 2019 VS. RIGHT-HANDED STARTERS LOST 75 1998 73 2014 71 2016 70 2004 67 2006	.230 2022 .235 2018 .236 2021 .241 2020* .246 1998 .85ULGGING PERCENTAGE, HIGHEST .459 1999 .445 2017 .442 2001 .434 2019	24 2022 27 2005 31 2013 & 2021 33 2012 HOME RUNS, MOST 220 2017 & 2019 216 1999 208 2001 191 2005
TEAM	34 2005 33 2001 & 2011 32 1999 31 2017 30 2019 VS. RIGHT-HANDED STARTERS LOST 75 1998 73 2014 71 2016 70 2004 67 2006 VS. RIGHT-HANDED STARTERS LOST, HOME	.230 2022 .235 2018 .236 2021 .241 2020* .246 1998 SLUGGING PERCENTAGE, HIGHEST .459 1999 .445 2017 .442 2001 .434 2019 .432 2016	24 2022 27 2005 31 2013 & 2021 33 2012 HOME RUNS, MOST 220 2017 & 2019 216 1999 208 2001 191 2005 190 2016 HOME RUNS, FEWEST 58 2020*
TEAM	34 2005 33 2001 & 2011 32 1999 31 2017 30 2019 VS. RIGHT-HANDED STARTERS LOST 75 1998 73 2014 71 2016 70 2004 67 2006 VS. RIGHT-HANDED STARTERS LOST, HOME 39 2016	.230 2022 .235 2018 .236 2021 .241 2020* .246 1998 SLUGGING PERCENTAGE, HIGHEST .459 1999 .445 2017 .442 2001 .434 2019 .432 2016 SLUGGING PERCENTAGE, LOWEST	24 2022 27 2005 31 2013 & 2021 33 2012 HOME RUNS, MOST 220 2017 & 2019 216 1999 208 2001 191 2005 190 2016 HOME RUNS, FEWEST 58 2020* 118 2014
TEAM	34 2005 33 2001 & 2011 32 1999 31 2017 30 2019 VS. RIGHT-HANDED STARTERS LOST 75 1998 73 2014 71 2016 70 2004 67 2006 VS. RIGHT-HANDED STARTERS LOST, HOME 39 2016 34 2005 & 2006	.230 2022 .235 2018 .236 2021 .241 2020* .246 1998 SULUGGING PERCENTAGE, HIGHEST .459 1999 .445 2017 .442 2001 .434 2019 .432 2016 SULUGGING PERCENTAGE, LOWEST .376 2014	24 2022 27 2005 31 2013 & 2021 33 2012 HOME RUNS, MOST 220 2017 & 2019 216 1999 208 2001 191 2005 190 2016 HOME RUNS, FEWEST 58 2020* 118 2014 130 2013
TEAM	34 2005 33 2001 & 2011 32 1999 31 2017 30 2019 VS. RIGHT-HANDED STARTERS LOST 75 1998 73 2014 71 2016 70 2004 67 2006 VS. RIGHT-HANDED STARTERS LOST, HOME 39 2016 34 2005 & 2006 33 1998	.230 2022 .235 2018 .236 2021 .241 2020* .246 1998 SUUGGING PERCENTAGE, HIGHEST .459 1999 .445 2017 .442 2001 .434 2019 .432 2016 SLUGGING PERCENTAGE, LOWEST .376 2014 .382 2021	24 2022 27 2005 31 2013 & 2021 33 2012 HOME RUNS, MOST 220 2017 & 2019 216 1999 208 2001 191 2005 190 2016 HOME RUNS, FEWEST 58 2020* 118 2014 130 2013 135 2004
	34 2005 33 2001 & 2011 32 1999 31 2017 30 2019 VS. RIGHT-HANDED STARTERS LOST 75 1998 73 2014 71 2016 70 2004 67 2006 VS. RIGHT-HANDED STARTERS LOST, HOME 39 2016 34 2005 & 2006 33 1998 32 2004, 2014 & 2023	.230 2022 .235 2018 .236 2021 .241 2020* .246 1998 SLUGGING PERCENTAGE, HIGHEST 459 1999 .445 2017 .442 2001 .434 2019 .432 2016 SLUGGING PERCENTAGE, LOWEST .376 2014 .382 2021 .385 2022	24 2022 27 2005 31 2013 & 2021 33 2012 HOME RUNS, MOST 220 2017 & 2019 216 1999 208 2001 191 2005 190 2016 HOME RUNS, FEWEST 58 2020* 118 2014 130 2013 135 2004 144 2021
TEAM	34 2005 33 2001 & 2011 32 1999 31 2017 30 2019 VS. RIGHT-HANDED STARTERS LOST 75 1998 73 2014 71 2016 70 2004 67 2006 VS. RIGHT-HANDED STARTERS LOST, HOME 39 2016 34 2005 & 2006 33 1998	.230 2022 .235 2018 .236 2021 .241 2020* .246 1998 SUUGGING PERCENTAGE, HIGHEST .459 1999 .445 2017 .442 2001 .434 2019 .432 2016 SUUGGING PERCENTAGE, LOWEST .376 2014 .382 2021 .385 2022 .385 2022 .391 2013 & 2020* .393 1998 & 2004	24 2022 27 2005 31 2013 & 2021 33 2012 HOME RUNS, MOST 220 2017 & 2019 216 1999 208 2001 191 2005 190 2016 HOME RUNS, FEWEST 58 2020* 118 2014 130 2013 135 2004 144 2021 HOME RUNS, MOST, HOME 122 2017
TEAM	34 2005 33 2001 & 2011 32 1999 31 2017 30 2019 VS. RIGHT-HANDED STARTERS LOST 75 1998 73 2014 71 2016 70 2004 67 2006 VS. RIGHT-HANDED STARTERS LOST, HOME 39 2016 34 2005 & 2006 33 1998 32 2004, 2014 & 2023 31 2015 VS. RIGHT-HANDED STARTERS LOST, ROAD 42 1998	.230 2022 .235 2018 .236 2021 .241 2020* .246 1998 SUUGGING PERCENTAGE, HIGHEST .459 1999 .445 2017 .442 2001 .432 2016 SUUGGING PERCENTAGE, LOWEST .376 2014 .382 2021 .385 2022 .391 2013 & 2020* .393 1998 & 2004 ON-BASE PERCENTAGE, HIGHEST	24 2022 27 2005 31 2013 & 2021 33 2012 HOME RUNS, MOST 220 2017 & 2019 216 1999 208 2001 191 2005 190 2016 HOME RUNS, FEWEST 58 2020* 118 2014 130 2013 135 2004 144 2021 HOME RUNS, MOST, HOME 122 2017 113 2016
TEAM	34 2005 33 2001 & 2011 32 1999 31 2017 30 2019 VS. RIGHT-HANDED STARTERS LOST 75 1998 73 2014 71 2016 70 2004 67 2006 VS. RIGHT-HANDED STARTERS LOST, HOME 39 2016 34 2005 & 2006 33 1998 32 2004, 2014 & 2023 31 2015 VS. RIGHT-HANDED STARTERS LOST, ROAD 42 1998 41 2014	.230 2022 .235 2018 .236 2021 .241 2020* .246 1998 SUUGGING PERCENTAGE, HIGHEST .459 1999 .445 2017 .442 2001 .434 2019 .432 2016 SUUGGING PERCENTAGE, LOWEST .376 2014 .382 2021 .385 2022 .391 2013 & 2020* .393 1998 & 2004 ON-BASE PERCENTAGE, HIGHEST .347 1999	24 2022 27 2005 31 2013 & 2021 33 2012 HOME RUNS, MOST 220 2017 & 2019 216 1999 208 2001 191 2005 190 2016 HOME RUNS, FEWEST 58 2020* 118 2014 130 2013 135 2004 144 2021 HOME RUNS, MOST, HOME 122 2017 113 2016 107 2001
TEAM	34 2005 33 2001 & 2011 32 1999 31 2017 30 2019 VS. RIGHT-HANDED STARTERS LOST 75 1998 73 2014 71 2016 70 2004 67 2006 VS. RIGHT-HANDED STARTERS LOST, HOME 39 2016 34 2005 & 2006 33 1998 32 2004, 2014 & 2023 31 2015 VS. RIGHT-HANDED STARTERS LOST, ROAD 42 1998 41 2014 38 2004	.230 2022 .235 2018 .236 2021 .241 2020* .246 1998 SUUGGING PERCENTAGE, HIGHEST .459 1999 .445 2017 .442 2001 .434 2019 .432 2016 SLUGGING PERCENTAGE, LOWEST .376 2014 .382 2021 .385 2022 .385 2022 .391 2013 & 2020* .393 1998 & 2004 ON-BASE PERCENTAGE, HIGHEST .347 1999 .346 2002	24 2022 27 2005 31 2013 & 2021 33 2012 HOME RUNS, MOST 220 2017 & 2019 216 1999 208 2001 191 2005 190 2016 HOME RUNS, FEWEST 58 2020* 118 2014 130 2013 135 2004 144 2021 HOME RUNS, HOME 122 2017 113 2016 107 2001 101 1999
TEAM	34 2005 33 2001 & 2011 32 1999 31 2017 30 2019 VS. RIGHT-HANDED STARTERS LOST 75 1998 73 2014 71 2016 70 2004 67 2006 VS. RIGHT-HANDED STARTERS LOST, HOME 39 2016 34 2005 & 2006 33 1998 32 2004, 2014 & 2023 31 2015 VS. RIGHT-HANDED STARTERS LOST, ROAD 42 1998 41 2014 38 2004 37 2010	.230 2022 .235 2018 .236 2021 .241 2020* .246 1998 SUUGGING PERCENTAGE, HIGHEST .459 1999 .445 2017 .442 2001 .432 2016 SUUGGING PERCENTAGE, LOWEST .376 2014 .382 2021 .385 2022 .391 2013 & 2020* .393 1998 & 2004 ON-BASE PERCENTAGE, HIGHEST .347 1999 .346 2002 .341 2001	24 2022 27 2005 31 2013 & 2021 33 2012 HOME RUNS, MOST 220 2017 & 2019 216 1999 208 2001 191 2005 190 2016 HOME RUNS, FEWEST 58 2020* 118 2014 130 2013 135 2004 144 2021 HOME RUNS, MOST, HOME 122 2017 113 2016 107 2001 101 1999 98 2010
TEAM	34 2005 33 2001 & 2011 32 1999 31 2017 30 2019 VS. RIGHT-HANDED STARTERS LOST 75 1998 73 2014 71 2016 70 2004 67 2006 VS. RIGHT-HANDED STARTERS LOST, HOME 39 2016 34 2005 & 2006 33 1998 32 2004, 2014 & 2023 31 2015 VS. RIGHT-HANDED STARTERS LOST, ROAD 42 1998 41 2014 38 2004 37 2010 36 2022	.230 2022 .235 2018 .236 2021 .241 2020* .246 1998 SUUGGING PERCENTAGE, HIGHEST .459 1999 .445 2017 .442 2001 .434 2019 .432 2016 SUUGGING PERCENTAGE, LOWEST .376 2014 .382 2021 .385 2022 .391 2013 & 2020* .393 1998 & 2004 ON-BASE PERCENTAGE, HIGHEST .447 1999 .346 2002 .341 2001 .333 2000	24 2022 27 2005 31 2013 & 2021 33 2012 HOME RUNS, MOST 220 2017 & 2019 216 1999 208 2001 191 2005 190 2016 HOME RUNS, FEWEST 58 2020* 118 2014 130 2013 135 2004 144 2021 HOME RUNS, MOST, HOME 122 2017 113 2016 107 2001 101 1999 98 2010 HOME RUNS, FEWEST, HOME
BASEBALL OPERATIONS 13AM	34 2005 33 2001 & 2011 32 1999 31 2017 30 2019 VS. RIGHT-HANDED STARTERS LOST 75 1998 73 2014 71 2016 70 2004 67 2006 VS. RIGHT-HANDED STARTERS LOST, HOME 39 2016 34 2005 & 2006 33 1998 32 2004, 2014 & 2023 31 2015 VS. RIGHT-HANDED STARTERS LOST, ROAD 42 1998 41 2014 38 2004 37 2010	.230 2022 .235 2018 .236 2021 .241 2020* .246 1998 SUUGGING PERCENTAGE, HIGHEST .459 1999 .445 2017 .442 2001 .432 2016 SUUGGING PERCENTAGE, LOWEST .376 2014 .382 2021 .385 2022 .391 2013 & 2020* .393 1998 & 2004 ON-BASE PERCENTAGE, HIGHEST .347 1999 .346 2002 .341 2001	24 2022 27 2005 31 2013 & 2021 33 2012 HOME RUNS, MOST 220 2017 & 2019 216 1999 208 2001 191 2005 190 2016 HOME RUNS, FEWEST 58 2020* 118 2014 130 2013 135 2004 144 2021 HOME RUNS, MOST, HOME 122 2017 113 2016 107 2001 101 1999 98 2010 HOME RUNS, FEWEST, HOME
BASEBALL OPERATIONS	34 2005 33 2001 & 2011 32 1999 31 2017 30 2019 VS. RIGHT-HANDED STARTERS LOST 75 1998 73 2014 71 2016 70 2004 67 2006 VS. RIGHT-HANDED STARTERS LOST, HOME 39 2016 34 2005 & 2006 33 1998 32 2004, 2014 & 2023 31 2015 VS. RIGHT-HANDED STARTERS LOST, ROAD 42 1998 41 2014 38 2004 37 2010 36 2022 VS. LEFT-HANDED STARTERS, WON 32 1999 & 2012 28 2002, 2007, 2008, 2018 & 2023	.230 2022 .235 2018 .236 2021 .241 2020* .246 1998 SUUGGING PERCENTAGE, HIGHEST .459 1999 .445 2017 .442 2001 .434 2019 .432 2016 SUUGGING PERCENTAGE, LOWEST .376 2014 .382 2021 .385 2022 .391 2013 & 2020* .393 1998 & 2004 .0N-BASE PERCENTAGE, HIGHEST .347 1999 .346 2002 .341 2001 .333 2000 .332 2005 .0N-BASE PERCENTAGE, LOWEST	24 2022 27 2005 31 2013 & 2021 33 2012 HOME RUNS, MOST 220 2017 & 2019 216 1999 208 2001 191 2005 190 2016 HOME RUNS, FEWEST 58 2020* 118 2014 130 2013 135 2004 144 2021 HOME RUNS, MOST, HOME 122 2017 113 2016 107 2001 101 1999 98 2010 HOME RUNS, FEWEST, HOME 29 2020*
TEAM	34 2005 33 2001 & 2011 32 1999 31 2017 30 2019 VS. RIGHT-HANDED STARTERS LOST 75 1998 73 2014 71 2016 70 2004 67 2006 VS. RIGHT-HANDED STARTERS LOST, HOME 39 2016 34 2005 & 2006 33 1998 32 2004, 2014 & 2023 31 2015 VS. RIGHT-HANDED STARTERS LOST, ROAD 42 1998 41 2014 38 2004 37 2010 36 2022 VS. LEFT-HANDED STARTERS, WON 32 1999 & 2012 28 2002, 2007, 2008, 2018 & 2023 27 2003	.230 2022 .235 2018 .236 2021 .241 2020* .246 1998 SUUGGING PERCENTAGE, HIGHEST .459 1999 .445 2017 .442 2001 .434 2019 .432 2016 SUUGGING PERCENTAGE, LOWEST .376 2014 .382 2021 .385 2022 .391 2013 & 2020* .393 1998 & 2004 ON-BASE PERCENTAGE, HIGHEST .347 1999 .346 2002 .341 2001 .333 2000 .332 2005 ON-BASE PERCENTAGE, LOWEST .3302 2014 .302 2014	24 2022 27 2005 31 2013 & 2021 33 2012 HOME RUNS, MOST 220 2017 & 2019 216 1999 208 2001 191 2005 190 2016 HOME RUNS, FEWEST 58 2020* 118 2014 130 2013 135 2004 144 2021 HOME RUNS, MOST, HOME 122 2017 113 2016 107 2001 101 1999 98 2010 HOME RUNS, FEWEST, HOME 29 2020* 62 2014 68 2013 69 2015 & 2021
BASEBALL OPERATIONS	34 2005 33 2001 & 2011 32 1999 31 2017 30 2019 VS. RIGHT-HANDED STARTERS LOST 75 1998 73 2014 71 2016 70 2004 67 2006 VS. RIGHT-HANDED STARTERS LOST, HOME 39 2016 34 2005 & 2006 33 1998 32 2004, 2014 & 2023 31 2015 VS. RIGHT-HANDED STARTERS LOST, ROAD 42 1998 41 2014 38 2004 37 2010 36 2022 VS. LEFT-HANDED STARTERS, WON 32 1999 & 2012 28 2002, 2007, 2008, 2018 & 2023 27 2003 25 2001, 2013, 2017 & 2019	.230 2022 .235 2018 .236 2021 .241 2020* .246 1998 SUUGGING PERCENTAGE, HIGHEST .459 1999 .445 2017 .442 2001 .434 2019 .432 2016 SUUGGING PERCENTAGE, LOWEST .376 2014 .385 2022 .385 2022 .391 2013 & 2020* .391 2013 & 2020* .391 2013 & 2000 .391 2013 & 2000 .391 2013 & 2000 .391 2013 & 2000 .391 2013 & 2000 .391 2013 & 2000 .391 2000 .391 2000 .391 2000 .391 2000 .391 2000 .391 2000 .391 2000 .391 2000 .391 2000 .392 2005 .390 2021	24 2022 27 2005 31 2013 & 2021 33 2012 HOME RUNS, MOST 220 2017 & 2019 216 1999 208 2001 191 2005 190 2016 HOME RUNS, FEWEST 58 2020* 118 2014 130 2013 135 2004 144 2021 HOME RUNS, MOST, HOME 122 2017 113 2016 107 2001 101 1999 98 2010 HOME RUNS, FEWEST, HOME 29 2020* 62 2014 68 2013
BASEBALL OPERATIONS	34 2005 33 2001 & 2011 32 1999 31 2017 30 2019 VS. RIGHT-HANDED STARTERS LOST 75 1998 73 2014 71 2016 70 2004 67 2006 VS. RIGHT-HANDED STARTERS LOST, HOME 39 2016 34 2005 & 2006 33 1998 32 2004, 2014 & 2023 31 2015 VS. RIGHT-HANDED STARTERS LOST, ROAD 42 1998 41 2014 38 2004 37 2010 36 2022 VS. LEFT-HANDED STARTERS, WON 32 1999 & 2012 28 2002, 2007, 2008, 2018 & 2023 27 2003	.230 2022 .235 2018 .236 2021 .241 2020* .246 1998 SUUGGING PERCENTAGE, HIGHEST .459 1999 .445 2017 .442 2001 .434 2019 .432 2016 SUUGGING PERCENTAGE, LOWEST .376 2014 .382 2021 .391 2013 & 2020* .391 2013 & 2020* .393 1998 & 2004 ON-BASE PERCENTAGE, HIGHEST .347 1999 .346 2002 .341 2001 .333 2000 .332 2005 .0N-BASE PERCENTAGE, LOWEST .302 2014 .304 2022 .309 2021 .310 2004 & 2018	24 2022 27 2005 31 2013 & 2021 33 2012 HOME RUNS, MOST 220 2017 & 2019 216 1999 208 2001 191 2005 190 2016 HOME RUNS, FEWEST 58 2020* 118 2014 130 2013 135 2004 144 2021 HOME RUNS, MOST, HOME 122 2017 113 2016 107 2001 101 1999 98 2010 HOME RUNS, FEWEST, HOME 29 2020* 62 2014 68 2013 69 2015 & 2021
BASEBALL OPERATIONS	34 2005 33 2001 & 2011 32 1999 31 2017 30 2019 VS. RIGHT-HANDED STARTERS LOST 75 1998 73 2014 71 2016 70 2004 67 2006 VS. RIGHT-HANDED STARTERS LOST, HOME 39 2016 34 2005 & 2006 33 1998 32 2004, 2014 & 2023 31 2015 VS. RIGHT-HANDED STARTERS LOST, ROAD 42 1998 41 2014 38 2004 37 2010 36 2022 VS. LEFT-HANDED STARTERS, WON 32 1999 & 2012 28 2002, 2007, 2008, 2018 & 2023 27 2003 25 2001, 2013, 2017 & 2019	.230 2022 .235 2018 .236 2021 .241 2020* .246 1998 SUUGGING PERCENTAGE, HIGHEST .459 1999 .445 2017 .442 2001 .434 2019 .432 2016 SUUGGING PERCENTAGE, LOWEST .376 2014 .385 2022 .385 2022 .391 2013 & 2020* .391 2013 & 2020* .391 2013 & 2000 .391 2013 & 2000 .391 2013 & 2000 .391 2013 & 2000 .391 2013 & 2000 .391 2013 & 2000 .391 2000 .391 2000 .391 2000 .391 2000 .391 2000 .391 2000 .391 2000 .391 2000 .391 2000 .392 2005 .390 2021	24 2022 27 2005 31 2013 & 2021 33 2012 HOME RUNS, MOST 220 2017 & 2019 216 1999 208 2001 191 2005 190 2016 HOME RUNS, FEWEST 58 2020* 118 2014 130 2013 135 2004 144 2021 HOME RUNS, MOST, HOME 122 2017 113 2016 107 2001 101 1999 98 2010 HOME RUNS, FEWEST, HOME 29 2020* 62 2014 68 2013 69 2015 & 2021 71 2022
BASEBALL OPERATIONS	34 2005 33 2001 & 2011 32 1999 31 2017 30 2019 VS. RIGHT-HANDED STARTERS LOST 75 1998 73 2014 71 2016 70 2004 67 2006 VS. RIGHT-HANDED STARTERS LOST, HOME 39 2016 34 2005 & 2006 33 1998 32 2004, 2014 & 2023 31 2015 VS. RIGHT-HANDED STARTERS LOST, ROAD 42 1998 41 2014 38 2004 37 2010 36 2022 VS. LEFT-HANDED STARTERS, WON 32 1999 & 2012 28 2002, 2007, 2008, 2018 & 2023 27 2003 25 2001, 2013, 2017 & 2019	.230 2022 .235 2018 .236 2021 .241 2020* .246 1998 SUUGGING PERCENTAGE, HIGHEST .459 1999 .445 2017 .442 2001 .434 2019 .432 2016 SUUGGING PERCENTAGE, LOWEST .376 2014 .382 2021 .391 2013 & 2020* .391 2013 & 2020* .393 1998 & 2004 ON-BASE PERCENTAGE, HIGHEST .347 1999 .346 2002 .341 2001 .333 2000 .332 2005 .0N-BASE PERCENTAGE, LOWEST .302 2014 .304 2022 .309 2021 .310 2004 & 2018	24 2022 27 2005 31 2013 & 2021 33 2012 HOME RUNS, MOST 220 2017 & 2019 216 1999 208 2001 191 2005 190 2016 HOME RUNS, FEWEST 58 2020* 118 2014 130 2013 135 2004 144 2021 HOME RUNS, MOST, HOME 122 2017 113 2016 107 2001 101 1999 98 2010 HOME RUNS, FEWEST, HOME 29 2020* 62 2014 68 2013 69 2015 & 2021
BASEBALL OPERATIONS	34 2005 33 2001 & 2011 32 1999 31 2017 30 2019 VS. RIGHT-HANDED STARTERS LOST 75 1998 73 2014 71 2016 70 2004 67 2006 VS. RIGHT-HANDED STARTERS LOST, HOME 39 2016 34 2005 & 2006 33 1998 32 2004, 2014 & 2023 31 2015 VS. RIGHT-HANDED STARTERS LOST, ROAD 42 1998 41 2014 38 2004 37 2010 36 2022 VS. LEFT-HANDED STARTERS, WON 32 1999 & 2012 28 2002, 2007, 2008, 2018 & 2023 27 2003 25 2001, 2013, 2017 & 2019 24 2011	.230 2022 .235 2018 .236 2021 .241 2020* .246 1998 SUUGGING PERCENTAGE, HIGHEST .459 1999 .445 2017 .442 2001 .434 2019 .432 2016 SUUGGING PERCENTAGE, LOWEST .376 2014 .382 2021 .391 2013 & 2020* .391 2013 & 2020* .393 1998 & 2004 ON-BASE PERCENTAGE, HIGHEST .347 1999 .346 2002 .341 2001 .333 2000 .332 2005 .0N-BASE PERCENTAGE, LOWEST .302 2014 .304 2022 .309 2021 .310 2004 & 2018	24 2022 27 2005 31 2013 & 2021 33 2012 HOME RUNS, MOST 220 2017 & 2019 216 1999 208 2001 191 2005 190 2016 HOME RUNS, FEWEST 58 2020* 118 2014 130 2013 135 2004 144 2021 HOME RUNS, MOST, HOME 122 2017 113 2016 107 2001 101 1999 98 2010 HOME RUNS, FEWEST, HOME 29 2020* 62 2014 68 2013 69 2015 & 2021 71 2022

BASEBALL OPERATIONS

	NS, MOST, ROAD		ITS, MOST
123 115	2019 1999	1,529 1,465	2010 2021
	2022	1,460	2018
101	2001	1,456	2017
	2017	1,427	2016 ITS, FEWEST
	NS, FEWEST, ROAD 2020*	461	2020*
56	2014	965	2006
	2004	975	2000
62 73	2013 2003	1,006 1,016	2003 2002
	AND SLAMS	WALKS, N	
	2001	643	2002
	1999 2011 & 2017	606 589	2005 2010
5	1998	588	1999
	2012, 2014, 2019, 2022 & 2023		2001 & 2008
36	NS, MOST VS. ONE OPPONENT COL (19 games), 2019	WALKS, F	2020*
33	LAD (19 games), 2018	398	2014
	4x (last: LAD & SD [19 games]), 2017	441	2004
30 29	COL (19 games), 2003	463 489	2016 1998
	LAD (19 games), 2001 NS, FEWEST VS. ONE OPPONENT		NAL WALKS, MOST
(NL ONLY)		73	2001
1	Miami (7 games, 2015) & Pittsburgh	63	2003
	(6 games, 2015); Montreal (6 games), 2004	58 55	2002 2011
HOME RU	NS, MOST BY ONE OPPONENT		1999
	LAD (19 games), 2021		NAL WALKS, FEWEST
35	SF (19 games), 2019 & COL (19 games), 2016	5 11	2020* 2023
34	SF (19 games), 2001	14	2022
33	SF (19 games), 2021	24	2021
32 31	COL (19 games), 2003	31	2014 TCH. MOST
	LAD (19 games), 2015 NS, FEWEST BY ONE OPPONENT	70	2019
(NL ONLY)		67	2006
2 Pinch-Hi	7x (last: WSH, 2022)		1998
	2001	61 59	2011 2000 & 2022
	2005	HIT BY PI	TCH, FEWEST
62	2003 & 2015	33	2015
	1999 & 2021 2002	35 36	2004 2020*
	rs, fewest	37	2009
	2020*	39	2010
	2023 2022	SEASON -	CLUB PITCHING
	1998		RUN AVERAGE, LOWEST
	2009 & 2017	3.66	2017
	T AVERAGE, HIGHEST 1999	3.72 3.77	2018 1999
	2001		2011
.263	2003	3.84	2003
	2015 2014		RUN AVERAGE, HIGHEST 2021
	Γ AVERAGE, LOWEST	5.09	2016
	2020*	4.98	2004
.171 .187	1998 2023	4.84 4.81	2005 & 2020* 2010
.189	2022		E GAMES, MOST
.190	2009	16	1999 & 2000
	T HOME RUNS, MOST	14 12	2002 2001
12	2001 2007 & 2019	8	2006
10	2021	7	1998, 2003 & 2007
9	2005		E GAMES, FEWEST
8 PINCH-HI	2009 F Home Runs, Fewest	0 1	2019, 2020* & 2022 2015 & 2023
	2010 & 2020*	2	2014, 2016, 2017 & 2018
	2000 & 2023	3	2010
3	5x (last: 2015) 2004 & 2022	4 Shutout	2009 & 2012 S. MOST
5	1999, 2011 & 2018	5	2001, 2002 & 2003
	ASES, MOST	4	1999, 2000, 2006 & 2007
166 137	2023 1999 & 2016	SHUTOUT 0	S, FEWEST 2019, 2020* & 2022
133	2011	1	9x (last: 2023)
132	2015	2	6x (last: 2016)
	2007 ASES, FEWEST	STRIKEOU 1,482	ITS, MOST 2017
	2020*	1,482	2017
43	2021	1,427	2019
53	2004	1,351 1,318	2023
58 62	2008 2013	1,518	2016

STRIKEOUTS, FEWEST

2020*

1,038

1,058

1,070

٦	HIT BATS	MEN, FEWEST	HOME RU	NS, HOME	APPEARA	NCES, BY A RIGHT-HANDED
	23	2020*	26	Luis Gonzalez, 2001	ROOKIE P	
	38	2017	21	Jay Bell, 1999; Mark Reynolds, 2010	86	Óscar Villarreal, 2003
	41	1998	20	4x (last: Paul Goldschmidt, 2017)	75	Tony Peña, 2007; Yoshihisa Hirano, 2018
	42 48	2000 2015 & 2023	19 18	4x (last: Jake Lamb, 2016) Jason Kubel, 2012; Eduardo Escobar,	70 68	Yoan López, 2019 Jake Barrett, 2016
		NS ALLOWED, MOST	10	2019	67	Lance Cormier, 2005
	232	2021	HOME RU			NCES, BY A LEFT-HANDED
	220	2019	31	Luis Gonzalez, 2001	ROOKIE P	ITCHER
	210	2010	25	Mark Reynolds, 2009	66	Andrew Chafin, 2015
_	202	2016	21	Paul Goldschmidt, 2018; Christian	62	Joe Paterson, 2011
	197 HOME RII	2004 & 2023 NS ALLOWED, FEWEST	20	Walker, 2022 Luis Gonzalez, 2003; Paul Goldschmidt,	61 59	Doug Slaten, 2007 Troy Brohawn, 2001
	93	2020*	20	2015	57	Joe Mantiply, 2021
	147	2008	19	Paul Goldschmidt, 2013; Ketel Marte,	STARTS,	BY A ROOKIE PITCHER
	150	2003		2019	32	Merrill Kelly, 2019
	154	2014	GRAND SL		29	Wade Miley, 2012
	155 WINS RV	2012 STARTERS, MOST	3	Paul Goldschmidt, 2013 8x (last: Ketel Marte, 2019)	28 27	Brandon Webb, 2003 Micah Owings, 2007;
	72	2002	PINCH-HI		2,	Ryne Nelson, 2023
	71	2011	16	David Dellucci, 2001	26	Brad Halsey, 2005; Archie Bradley, 2016
	69	1999	15	Tony Clark, 2005	RUNS ALL	
	67	2001	13	Erubiel Durazo, 2001	126	Rodrigo López, 2010
_	66 WINS RV	2017 STARTERS, FEWEST	12 10	Alex Cintrón, 2005 Carlos Baerga, 2003; Tony Clark, 2007	117 116	Andy Benes, 1999 Miguel Batista, 2006;
_	10	2020*	CAUGHT S		110	Liván Hernández, 2007
	30	2021	13	Tony Womack, 1999	112	Javier Vázquez, 2005
	34	2004	12	Tony Womack, 2002	111	Andy Benes, 1998; Casey Fossum, 2004;
	41	2014	11	Tony Womack, 2000	FARNER F	Brandon Webb, 2004
	44	2022 Y STARTERS, MOST	10 9	6x (last: Jean Segura, 2016)	112	R UNS ALLOWED Liván Hernández, 2007
	80	2004		5x (last: Gerardo Parra, 2012) TS, FEWEST (MIN. 502 PA)	111	Rodrigo López, 2010
	76	1998	36	Mark Grace, 2001	106	Andy Benes, 1999; Javier Vázquez, 2005
	69	2014, 2016 & 2021	49	Shea Hillenbrand, 2004	105	Casey Fossum, 2004;
	66	2009	53	Martín Prado, 2013		Miguel Batista, 2006
	65	2005 & 2010	54	Tony Womack, 2001	102	Andy Benes, 1998
	25	Y STARTERS, FEWEST 2020*	58 GROUNDE	Luis Gonzalez, 2006; Ender Inciarte, 2015 D INTO DOUBLE PLAY, MOST	HITS 247	Liván Hernández, 2007
٦	40	1999	29	Martín Prado, 2013	237	Curt Schilling, 2001
	45	2002 & 2018	25	Paul Goldschmidt, 2013	231	Miguel Batista, 2006
	47	2022	21	Orlando Hudson, 2007	229	Brandon Webb, 2005
	49	2001 RELIEVERS, MOST	20	Danny Bautista, 2004;	227 WALKS	Rodrigo López, 2010
	38	2023		Justin Upton, 2010; Lourdes Gurriel Jr., 2023	119	Brandon Webb, 2004
	35	2013		*60-game season	103	Doug Davis, 2009
	33	2003	GROUNDE	D INTO DOUBLE PLAY, FEWEST	95	Doug Davis, 2007
	31	1999	(MIN. 502		84	Miguel Batista, 2006; Robbie Ray, 2019
	30	2007 & 2022	2	Andy Fox, 1998	82	Andy Benes, 1999
_	15	RELIEVERS, FEWEST 2020*	3 4	Chris Young, 2011 Tony Womack, 1999 & 2001;	WILD PIT	CHES
_	16	2010	, ·	Steve Finley, 1999;	17	Brandon Webb, 2004; Trevor Cahill, 2013
ı	17	2004, 2008 & 2012		Stephen Drew, 2007 & 2009		Zack Godley, 2018
ı	19	1998	5	Chris Young, 2007; Stephen Drew, 2008	16	Ian Kennedy, 2010
ı	21	2006		A PITCHER	14	Brandon Webb, 2005; Miguel Batista,
ı	41	Y RELIEVERS, MOST 2021 & 2022	19 18	Micah Owings, 2007; Dan Haren, 2010 Dan Haren, 2009; Daniel Hudson, 2011	13	2006 5x (last: Zack Godley, 2017)
ı	35	2018	16	3x (last: Dan Haren, 2008)	12	Doug Davis, 2009; Zack Greinke, 2017
ı	32	2010	15	4x (last: Zack Grienke, 2018)	BALKS	
ı	31	2004		NS, AS A PITCHER	6	Brian Anderson, 1998
ı	29	2014 Y RELIEVERS, FEWEST	3	Micah Owings, 2007	5 4	Brian Anderson, 2002 Brian Anderson, 2000; Ian Kennedy,
	10	2020*	2	Zack Greinke, 2019 Zach Duke, 2011	-	2012; Merrill Kelly, 2023
	14	2011		TED IN, AS A PITCHER	PICKOFFS	· · · · · · · · · · · · · · · · · · ·
٦	18	2017	15	Micah Owings, 2007	9	Brian Anderson, 1998 & 2000
	19	2002 & 2007	14	Daniel Hudson, 2011	8	Brian Anderson, 2002;
	20	2005 & 2012	11 9	Brandon Webb, 2008 Brandon Webb, 2006; Dan Haren, 2009	7	Doug Davis, 2007 Brian Anderson, 2001;
	SEASON -	INDIVIDUAL BATTING	 	5.aa5ii 11C55, 2000, Daii Haleli, 2009	·	Doug Davis, 2009
		NS, LEFT-HANDER		INDIVIDUAL PITCHING	6	Randy Johnson, 2000
	57	Luis Gonzalez, 2001		NCES, RHP		
	35 34	Steve Finley, 2000	86 79	Óscar Villarreal, 2003		AL GAME - CLUB GENERAL Used, D-Backs
	34	Steve Finley, 1999 Luis Gonzalez, 2000	79 78	Randall Delgado, 2016 Byung-Hyun Kim, 2001;	23	2x (last: vs. LAD, 9/17/13)
	30	3x (last: David Peralta, 2018)	1,0	Brad Ziegler, 2013	22	5x (last: vs. SD, 9/14/15)
_		NS, RIGHT-HANDER	77	Chad Qualls, 2008;	21	9x (last: @ NYM, 9/12/19)
_	44	Mark Reynolds, 2009		Brad Ziegler, 2012		USED, D-BACKS, EXTRA-INNINGS
	38 37	Jay Bell, 1999	76	Mike Koplove, 2004	30	vs. STL, 19 inn., 9/24/19
	36	Troy Glaus, 2005 3x (last: Christian Walker, 2022)	ΑΡΡΓΔΡΔΙ	Archie Bradley, 2018 NCES, LHP	26 25	vs. SF, 12 inn., 9/9/16 2x (last: vs. ATL, 10 inn., 9/6/18)
	35	Matt Williams, 1999	77	Andrew Chafin, 2018 & 2019	23	vs. PIT, 13 inn., 4/24/16
	HOME RU	NS, SWITCH-HITTER	74	Randy Choate, 2004	22	14x (last: @ SD, 15 inn., 9/28/18)
	35	Eduardo Escobar, 2019	71	Andrew Chafin, 2017		GAME TIME, 9-INNINGS, HOME
	32	Ketel Marte, 2019	69	Mike Myers, 2002; Joe Mantiply, 2022	4:11	COL, 4/4/16
	30 25	Tony Clark, 2005 Ketel Marte, 2023	68	Oliver Perez, 2014; Kyle Nelson, 2023	4:02 4:01	COL, 7/20/18 LAD, 3/23/14 (AUS)
	22	2x (last: Eduardo Escobar, 2021)			4:00	MIL, 8/6/16
					3:58	SF, 8/30/02

TEAM HISTORY & RECORDS

LONGEST	GAME TIME, 9-INNINGS, ROAD	SMALLE	ST HOME CROWD (PRE-2020)	FFWFST	HITS, D-BACKS
	@ COL, 6/24/16	12,215	SD, 4/26/17	0	3x (last: @ MIA, 6/3/17,
	@ CIN, 9/6/19	14,110	SD, 7/5/16		Edinson Volquez no-hitter)
	@ COL, 5/17/12	14,675	SD, 4/5/17	1	19x (last: @ MIL, 10/4/22)
3:59	@ CHC, 8/3/17; @ COL, 9/23/12	14,758	SD, 4/24/17	FEWEST	HITS, OPPONENTS
3:58	@ COL, 6/4/14	15,308	SF, 4/6/17	0	4x (last: vs. SD, 8/14/21,
	GAME TIME, 9-INNINGS, HOME	SMALLE	ST HOME CROWD (POST-2020)		Tyler Gilbert no-hitter)
	WSH, 5/31/08	1	2021 due to pandemic	1	13x (last: @ ATL, 4/25/21)
	STL, 9/9/06	8,855	MIA, 5/10/22		BACKS, EXTRA-INNINGS
	LAD, 4/10/01; PIT, 8/5/08	9,058	MIA, 5/11/22	22	@ PHI, 18 inn., 8/24/13
	CHC, 8/17/99; CHC, 8/22/03	9,071	MIA, 5/8/23	21	@ PIT, 12 inn., 8/6/09
	LAD, 5/23/98; COL, 9/15/04	9,815	KC, 4/24/23	20	4x (last: @ LAD, 12 inn., 6/12/13)
	GAME TIME, 9-INNINGS,ROAD @ PIT, 8/25/04	10,482	MIA, 5/10/23 T road crowd	19 18	2x (last: vs. CLE, 14 inn., 6/24/14) 2x (last: vs. ATL, 11 inn., 8/24/16)
	@ SD, 7/23/98; @ DET, 6/25/04	61,674	@ SD, 4/24/99		PPONENTS, EXTRA-INNINGS
	@ SF, 10/2/05; @ WSH, 9/28/16	60,021	@ SD, 4/10/00	20	2x (last: vs. PIT, 13 inn., 4/24/16)
	@ SF, 4/22/07	59,103	@ SD, 4/8/02	19	2x (last: vs. LAD, 15 inn., 4/2/18)
	@ SD, 4/30/05	56,182	@ LAD, 4/13/10	18	2x (last: @ COL, 10 inn., 5/30/19)
	GAME TIME, EXTRA-INNINGS, HOME	55,868	@ LAD, 7/3/05	17	5x (last: vs. PHI, 10 inn., 6/29/16)
	STL, 19 inn., 9/24/19		ST ROAD CROWD	16	8x (last: vs. SF, 12 inn., 7/17/15)
	LAD, 15 inn., 4/2/18	*excludes 2	2021 due to pandemic	HITS, BO	OTH CLUBS, EXTRA-INNINGS
	CHC, 15 inn., 4/28/19	2,064	@ OAK, 5/15/23	35	2x (last: vs. PIT 20, ARI 15, 13 inn.,
	CLE, 14 inn., 6/24/15; STL,	4,340	@ MON, 5/1/01		4/24/16)
	16 inn., 4/3/13	4,352	@ MON, 5/2/01	34	2x (last: @ COL 18, ARI 16, 10 inn.,
5:31	SD, 16 inn., 7/8/18	4,788	@ MON, 5/3/01		5/30/19
LONGEST (GAME TIME, EXTRA-INNINGS, ROAD	5,048	@ MON, 5/31/99	33	6x (last: vs. LAD 19, ARI 14, 15 inn.,
7:06	@ PHI, 18 inn., 8/24/13				4/2/18)
	@ LAD, 13 inn., 3/29/19		UAL GAME - CLUB BATTING	32	7x (last: vs. ATL 14 ARI 18, 11 inn.,
	@ SF, 18 inn., 5/29/01	1	CORED, D-BACKS		8/24/16)
	@ MIL, 17 inn., 5/31/15	20	vs. SD, 7/7/18		HITS, D-BACKS, EXTRA-INNINGS
	@ NYM, 15 inn., 7/4/13	19	@ TEX, 7/17/19	3	6x (last: vs. SF, 10 inn., 5/19/19)
	GAME TIME, EXTRA-INNINGS, HOME	18	3x (last: vs. WSH, 8/3/19)	4	6x (last: @ SD, 11 inn., 6/21/22)
	PIT, 10 inn., 7/8/23	17	4x (last: vs. COL, 9/28/02)	5	14x (last: @ SF, 11 inn., 7/31/23)
	TOR, 10 inn., 9/4/13	16	5x (last: @ ATL, 7/18/23)	6	14x (last: vs. HOU, 10 inn., 4/13/22)
	SD, 10 inn., 5/15/06		CORED, OPPONENTS		HITS, OPPONENTS, EXTRA-INNINGS
	2x (last: BAL, 11 inn., 8/13/13)	22	@ LAD, 7/10/21	2	2x (last: @ LAD, 11 inn., 8/9/19)
	LAD, 10 inn., 4/1/03	21	vs. HOU, 10/2/2015	3	4x (last: vs. CIN, 10 inn., 9/14/08)
	GAME TIME, EXTRA-INNINGS, ROAD	20	@ COL, 9/23/03	4	7x (last: vs. PIT, 10 inn., 7/8/23)
	@ SF, 10 inn., 5/28/02	19	3x (last: @ COL, 7/11/18)	5 FFWFCT	17x (last: vs. TEX, 11 inn., 8/21/23)
	@ SD, 10 inn., 6/22/04 @ COL, 10 inn., 9/23/04 (GM 2)	18	5x (last: vs. PHI, 8/31/22) CORED, D-BACKS, EXTRA-INNINGS	6	HITS, BOTH CLUBS, EXTRA-INNINGS @ SF, 10 inn., 5/28/02
	@ DET, 10 inn., 6/29/03	14	@ CIN, 10 inn, 4/22/21)	8	vs. SF, 10 inn., 5/19/19
	@ PIT, 11 inn., 9/2/98	12	4x (last: @ PHI, 18 inn., 8/24/13)	9	4x (last: PIT, 10 inn., 7/8/23)
	GAME, INNINGS, HOME	11	4x (last: @ PIT, 12 inn., 8/6/09)	10	3x (last: @ SF, 11 inn., 7/31/23)
	STL, 9/24/19	10	11x (last: @ COL, 13 inn., 4/6/21)		S, D-BACKS
	4x (last: SD, 7/8/18)		CORED, OPPONENTS, EXTRA-INNINGS	17	2x (last: @ COL, 7/17/02)
	4x (last: CHC, 4/28/19)	12	3x (last: vs. PIT, 13 inn., 4/24/16)	16	4x (last: @ SF, 5/24/19)
	5x (last: PHI, 8/6/18)	11	5x (last: vs. SF, 10 inn., 8/2/21)	15	4x (last: vs. CIN, 8/28/16)
	GAME, INNINGS, ROAD	10	4x (last: vs. SEA, 11 inn., 9/5/21)	14	4x (last: @ SF, 4/17/15)
	4x (last: @ PHI, 8/24/13)	RUNS S	CORED, BOTH CLUBS, HOME	SINGLES	S, OPPONENTS
17	@ MIL, 5/31/2015	26	HOU, 21, ARI 5, 10/2/15	19	@ COL, 9/21/02
	@ PIT, 8/18/13	25	4x (last: ARI 18, WSH 7, 8/3/19)	17	2x (last: vs. PHI, 8/31/22)
	6x (last: @ SD, 9/28/18)	24	6x (last: ARI 13, MIA 11, 9/22/17)	16	3x (last: vs. SF, 8/17/19)
	6x (last: @ PIT, 5/31/17)	23	4x (last: STL 16, ARI 7, 8/20/22)	15	2x (last: @ COL, 9/22/13)
	MARGIN OF VICTORY	22	9x (last: ARI 10, PIT 12, 4/24/16)	14	10x (last: vs. CIN, 5/28/18)
	@ SF, 5/24/19		CORED, BOTH CLUBS, ROAD		S, D-BACKS, EXTRA-INNINGS
	2x (last: 7/17/19 @ TEX)	29	2x (ARI 16, ATL 13, 7/18/23 & COL 20,	17	@ LAD, 12 inn., 6/12/13
	6x (last: 9/4/17 @ LAD)	25	ARI 9, 9/23/03)	16	2x (last: vs. CLE, 14 inn., 6/24/14)
	11x (last: 6/12/22 @ PHI) MARGIN OF DEFEAT	25 24	3x (last: ARI 14, CIN 11, 4/22/21) ARI 14, COL 8, 6/4/14	15 14	vs. LAD, 16 inn., 4/13/99 3x (last: @ NYM, 15 inn., 7/4/13)
	@ LAD, 7/10/21	23		13	
	ws. LAD, 9/2/02	23	5x (last: ARI 10, COL 13, 9/9/22) 5x (last: ARI 8, CIN 14, 6/7/22)		4x (last: @ PIT, 16 inn., 8/18/13) 5, OPPONENTS, EXTRA-INNINGS
	2x (last: @ COL, 7/11/18)		ATTED IN, D-BACKS	17	@ SD, 15 inn., 4/29/05
	2x (last: @ COL, 77 17 10) 2x (last: vs. PHI, 8/31/22)	19	2x (last: 7/17/19 @ TEX)	15	2x (last: vs. LAD, 15 inn., 4/2/18)
	2x (last: vs. WSH, 5/14/21)	18	2x (last: 8/3/18 vs. WSH)	14	@ LAD, 11 inn., 4/14/10
	SHUTOUT VICTORY	17	@ SF, 5/24/19	13	9x (last: vs. PHI, 10 inn., 6/29/16)
	2x (last: @ LAD, 9/4/17)	16	@ STL, 7/4/1999	12	10x (last: @ CIN, 11 inn., 7/19/17)
12	2x (last: @ ATL, 5/16/09)	RUNS B	ATTED IN, OPPONENTS	DOUBLE	S, D-BACKS
	5x (last: vs. SF, 8/27/17)	22	@ LAD, 7/10/21	8	3x (last: vs. COL, 10/2/21)
10	5x (last: vs. SD, 7/26/13)	19	2x (last: @ COL, 9/23/03)	7	11x (last: vs. SF, 4/5/17)
	11x (last: vs. SD, 4/21/23)	18	5x (last: @ LAD, 3/30/19)		S, OPPONENTS
	SHUTOUT DEFEAT	17	2x (last: vs. WSH, 5/14/21)	9	vs. ATL, 7/29/07
	vs. ATL, 7/29/07	16	5x (last: @ CHC, 8/1/17)	8	3x (last: vs. MIA, 9/17/19)
	4x (last: @ SF, 7/12/22)	HITS, D		7	10x (last: @ COL, 4/30/23)
	@ SD, 9/3/03	21	4x (last: @ TEX, 7/17/19)		S, D-BACKS, EXTRA-INNINGS
	3x (last: @ SD, 8/2/07)	20	4x (last: @ COL, 6/21/17)	8	@ SD, 18 inn., 6/7/09
	5x (last: vs. HOU, 4/15/06)	19	11x (last: @ COL, 5/6/15 - GM 1)	7	vs. HOU, 11 inn., 7/8/99
	HOME CROWD		PPONENTS	6	4x (last: @ HOU, 10 inn., 9/18/21)
	LAD, 8/31/19	24	3x (last: vs. PHI, 8/31/22)		S, OPPONENTS, EXTRA-INNINGS
	BOS, 6/9/07	23	2x (last: vs. CHC, 4/4/05)	7	vs. PIT, 13 inn., 4/24/16
	CIN, 4/9/07	22	vs. WSH, 5/14/21	6 TDIDLEC	2x (last: vs. CHC, 12 inn., 7/24/13)
	SEA, 6/26/98	21	@ LAD, 7/10/21		I D-BACKS
49,192	SD, 4/5/10		OTH CLUBS	3 TDIDLES	11x (last: vs. CIN, 8/25/23)
		38	@ COL 19, ARI 19, 9/22/13		Fy (lasty)s CLE 6 (18/23)
		35 34	vs. CHC 23, ARI 12, 4/4/05 @ COL 16, ARI 18, 8/12/20	3 TDIDLES	5x (last: vs. CLE, 6/18/23) 5, D-BACKS, EXTRA-INNINGS
			W LUL IU. ANI 10. 0/12/20	INITLES	, D-DHORS, EXTRA-IMMINUS
		33 32	3x (last: @ COL 13, ARI 21, 6/4/14) 7x (last: @ COL 14, ARI 18, 8/10/20)	2	14x (last: vs. CIN, 11 inn., 8/26/23)

TRIPLES, OPPONENTS, EXTRA-INNINGS MOST SACRIFICE FLIES, D-BACKS, WALKS, D-BACKS, EXTRA-INNINGS 6x (last: vs. ATL, 10 inn., 9/8/18) EXTRA-INNINGS @ PHI, 18 inn., 8/24/13 HOME RUNS. D-BACKS @ LAD, 4/14/10 vs. HOU, 13 inn., 6/5/02 10x (last: vs. ATL, 10 inn., 5/31/22) @ PHI. 6/10/19 12 vs. LAD, 10 inn., 5/26/02 MOST SACRIFICE BUNTS, D-BACKS @ CHC, 5/20/22 11 @ PHI, 11 inn., 7/25/06 INTENTIONAL WALKS 6x (last: vs. MIA, 6/1/18) 6x (last: vs. WSH, 5/6/23) MOST SACRIFICE BUNTS, D-BACKS, HOME RUNS, OPPONENTS vs. LAD, 9/9/09 2x (last: @ LAD, 7/10/21) **EXTRA-INNINGS** 14x (last: vs. WSH, 7/21/17) 9x (last: @ SD, 8/9/20) vs. LAD, 15 inn., 8/25/06 INTENTIONAL WALKS, EXTRA-INNINGS HOME RUNS, D-BACKS, EXTRA-INNINGS 7x (last: @ MIL, 17 inn., 5/31/15) 3x (last: @ SD, 18 inn., 6/7/09) vs. SF, 11 inn., 8/16/19 MOST LEFT ON BASE, D-BACKS 13x (last: vs. STL, 19 inn., 9/24/19) 7x (last: @ LAD, 12 inn., 5/8/18) 16 4x (last: vs. STL, 6/11/10) HIT BY PITCH 5x (last: @ SF, 9/19/15) @ WSH, 4/15/21) HOME RUNS, D-BACKS, HOME 15 5 4x (last: vs. SF, 8/16/19) 14 14x (last: @ KC, 8/23/22) 3x (last: vs. COL, 9/6/23) 13x (last: vs. WSH, 8/3/19) MOST LEFT ON BASE, OPPONENTS 22x (last: vs. LAD, 5/27/22) HOME RUNS, D-BACKS, ROAD @ COL, 6/24/16 HIT BY PITCH, EXTRA-INNINGS 16 6x (last: @ LAD, 9/20/22-GM 1) @ ANA, 13 inn., 6/13/99 @ PHI. 6/10/19 15 @ CHC, 5/20/22 14 11x (last: vs. COL, 5/2/21) 5x (last: vs. HOU, 10 inn., 4/13/22) 3x (last: @ LAD, 9/4/17) MOST LEFT ON BASE, BOTH CLUBS STOLEN BASES, D-BACKS HOME RUNS, OPPONENTS, EXTRA-INNINGS 28 vs. COL 16, ARI, 12; 6/24/16) @ MIN, 8/6/23 2x (last: vs. HOU 15, ARI 12; 8/4/06) 3x (last: @ MIL, 6/21/23) 2x (last: @ CIN, 10 inn., 4/22/21) 27 2x (last: @ COL, 13 inn., 4/6/21) 26 2x (last: @ PIT 10, ARI 16; 5/10/06) 5x (last: @ COL, 9/11/22) 4x (last: vs. LAD, 11 inn., 9/1/19) 25 6x (last: @ NYM 12, ARI 13; 5/7/21) 9x (last: @ vs. PIT, 7/7/23) FEWEST LEFT ON BASE, D-BACKS STOLEN BASES, D-BACKS, EXTRA-INNINGS EXTRA-BASE HITS, D-BACKS @ SD, 10 inn., 8/19/16 6x (last: @ SF, 10 inn., 10/2/22) 13 vs. LAD, 5/17/14 6x (last: @ SF, 8/1/23) 12 @ MON, 6/2/1999 23x (last: @ LAD, 3/30/23) 2x (last: vs. CLE, 6/8/03) FEWEST LEFT ON BASE, OPPONENTS 11x (last: @ CHC, 9/9/23) 6x (last: vs. HOU, 8/5/20) 0 6x (last: @ PIT, 5/11/17) STOLEN BASES, OPPONENTS **EXTRA-BASE HITS, OPPONENTS** 28x (last: @ CWS, 9/28/23) 4x (last: vs. LAD, 4/13/14) MOST LEFT ON BASE, D-BACKS, STOLEN BASES, OPPONENTS, EXTRA-INNINGS 13 vs. NYM, 8/24/05 7x (last: @ LAD, 7/10/21) **EXTRA-INNINGS** @ SD, 4/25/99 7x (last: vs. LAD, 5/26/22) @ PHI, 18 inn., 8/24/13 5x (last: @ CLE, 11 inn., 8/1/22) EXTRA-BASE HITS. D-BACKS. EXTRA-INNINGS 21 2x (last: vs. LAD, 15 inn., 8/25/06) INDIVIDUAL GAME - CLUB PITCHING PITCHERS USED, 9-INNINGS 10 vs. KC, 10 inn., 6/10/05 19 3x (last: vs. CLE, 14 inn., 6/24/14) 2x (last: @ SD, 18 inn., 6/7/09) 17 4x (last: @vs. HOU, 10 inn., 4/13/22) @ COL, 6/24/16 EXTRA-BASE HITS, OPPONENTS, EXTRA-INNINGS 5x (last: vs. CHC, 12 inn., 7/24/13) 14x (last: @ SD, 9/21/19) 5x (last: vs. PIT, 13 inn., 4/24/16) MOST LEFT ON BASE, OPPONENTS, PITCHERS USED, EXTRA-INNINGS **EXTRA-INNINGS** 10x (last: vs. MIL, 10 inn., 9/3/22) 13 vs. STL, 19 inn., 9/24/19 TOTAL BASES, D-BACKS 20 @ NYM, 13 inn., 7/1/13 12 vs. SF, 12 inn., 9/9/16 3x (last: @ SD, 15 inn., 9/28/18) vs. LAD, 5/17/14 19 2x (last: vs. LAD, 15 inn., 4/2/18) 41 @ TEX, 7/17/19 17 2x (last: @ LAD, 13 inn., 3/29/19) STRIKEOUTS, 9-INNINGS 40 @ STL, 4/17/01 16 5x (last: vs. Cubs, 13 inn., 9/16/23) 18 @ HOU, 7/4/01 39 @ PHI, 6/10/19 13x (last: @ OAK, 12 inn., 5/16/23) 9x (last: vs. MIL, 9/14/02) 2x (last: vs. SEA, 6/20/12) MOST LEFT ON BASE, BOTH CLUBS, STRIKEOUTS, 9-INNINGS, HOME 38 TOTAL BASES, OPPONENTS **FXTRA-INNINGS** 4x (last: vs. MIL, 9/14/02) @ LAD, 7/10/21 @ PHI, 18 inn., ARI 24, PHI; 17; 8/24/13 12x (last: vs. CIN, 8/24/23) 49 41 16 STRIKEOUTS, 9-INNINGS, ROAD 46 vs. LAD, 9/2/02 32 vs. LAD, 15 inn., ARI 21, LAD 11; vs. NYM, 8/24/05 8/25/06) @ HOU, 7/4/1 44 42 @ COL, 6/18/00 31 4x (last: vs. LAD, 15 inn., ARI 12, CLE 19; 17 5x (last: @ FLA, 4/28/02) 11x (last: @ ATL, 4/18/19) 41 @ MIN. 8/18/17 4/2/18) 16 TOTAL BASES, D-BACKS, EXTRA-INNINGS 11x (last: @ CIN, 9/7/19) 30 2x (last: @ CHC, 14 inn., ARI 14, CHC 16; 15 vs. KC, 10 inn., 6/10/05 STRIKEOUTS, EXTRA-INNINGS 39 36 vs. LAD, 11 inn., 4/9/05 29 4x (last: @ OAK, 12 inn., ARI 14, OAK 15) 25 vs. STL, 19 inn., 9/24/19 35 @ PIT, 12 inn., 8/6/09 23 @ TB, 13 inn., 5/8/19 INDIVIDUAL GAME - CLUB BATTING (CONT.) 34 2x (last: vs. ATL, 11 inn., 8/24/16) 21 3x (last: @ MIL, 15 inn., 4/22/04) 33 2x (last: vs. SF, 11 inn., 8/16/19) FEWEST LEFT ON BASE, D-BACKS, 20 2x (last: vs. SD, 16 inn., 7/8/18) TOTAL BASES, OPPONENTS, EXTRA-INNINGS 2x (last: vs. CHC, 15 inn., 4/28/19) **EXTRA-INNINGS** STRIKEOUTS, EXTRA-INNINGS, HOME vs. SF, 11 inn., 8/16/19 4x (last: @ SD, 10 inn., 9/30/18) 34 2x (last: @ CIN, 10 inn., 4/22/21) 32 3 5x (last: vs. LAD, 10 inn., 9/14/22) vs. STL, 19 inn., 9/24/19 29 4x (last: vs. PIT, 13 inn., 4/24/16) 8x (last: vs. LAD, 10 inn., 9/8/20) 21 vs. CIN, 11 inn., 5/8/01 FEWEST LEFT ON BASE, OPPONENTS, 28 vs. PHI, 10 inn., 7/26/14 20 vs. SD, 16 inn., 7/8/18 6x (last: vs. LAD, 15 inn., 4/2/18) **EXTRA-INNINGS** 19 vs. CHC, 15 inn., 4/28/19 **FEWEST TOTAL BASES. D-BACKS** vs. TOR, 10 inn.; 9/4/13 17 3x (last: vs. COL, 13 inn., 4/30/17) 0 3x (last: @ MIA, 6/3/17, 3x (last: vs. SD, 10 inn., 9/25/05) STRIKEOUTS, EXTRA-INNINGS, ROAD 8x (last: @ LAD, 10 inn., 9/2/20) @ TB, 13 inn., 5/8/19 Edinson Volquez no-hitter) 23 10x (last: @ MIL, 10/4/22) PINCH HITTERS USED 21 2x (last: @ MIL, 15 inn., 4/22/04) FEWEST TOTAL BASES, OPPONENTS @ PHI, 18 inn., 8/24/13 vs. LAD, 9/17/13 20 4x (last: vs. SD, 8/14/21), @ SF, 9/6/01 19 @ SD, 13 inn., 9/2/01 Tyler Gilbert no-hitter PINCH HITTERS USED, EXTRA-INNINGS 2x (last: @ CIN, 15 inn., 7/28/14) 10x (last: @ ATL, 4/25/21-GM 1) vs. STL, 19 inn., 9/24/19 WALKS, 9-INNINGS FEWEST TOTAL BASES, D-BACKS, EXTRA-INNINGS 6x (last: vs. LAD, 15 inn., 2006) 3x (last: @ TB, 6/26/10) 6 11 STRIKEOUTS, D-BACKS 2x (last: @ ATL, 10 inn., 8/16/15) 10 14x (last: vs. SD, 8/15/21) 2x (last: vs. SF, 10 inn., 5/19/19) WALKS, EXTRA-INNINGS 18 2x (last: vs. CHC, 6/5/16) 4x (last: vs. HOU, 10 inn., 4/13/22) 6 17 2x (last: @ SD, 8/8/21) 13 vs. NYY, 10 inn., 6/23/10 12 6x (last: @ SF, 11 inn., 7/31/23) 16 15x (last: vs. SF, 9/23/22) 2x (last: vs. LAD, 10 inn., 9/8/20) 13x (last: vs. PIT, 10 inn., 7/8/23) STRIKEOUTS, D-BACKS, EXTRA-INNINGS @ NYM, 13 inn., 7/1/13 FEWEST TOTAL BASES, OPPONENTS, EXTRA-INNINGS 23 vs. STL, 19 inn., 9/24/19 HIT BATSMEN, 9-INNINGS 2x (last: @ SF, 10 inn., 5/28/02) 19 @ TB, 13 inn., 5/8/19 4x (last: vs. CIN, 6/15/22) 2x (last: vs. LAD, 11 inn., 9/1/19) 18 vs. SD, 16 inn., 7/8/18 HIT BATSMEN. EXTRA-INNINGS 5 2x (last: @ STL, 10 inn., 7/3/99) 17 3x (last: @ SD, 15 inn., 9/28/18) vs. WSH, 11 inn., 6/5/11 6 10x (last: vs. PIT, 10 inn., 7/8/23) 16 5x (last: @ CIN, 10 inn., 4/21/21) 3x (last: vs. LAD, 15 inn., 7/25/03) WALKS, D-BACKS INDIVIDUAL GAME - CLUB FIELDING GROUNDED INTO DOUBLE PLAYS TURNED, MOST SACRIFICE FLIES, D-BACKS 13 vs. SF. 9/24/11 D-BACKS 2x (last: vs. SEA, 6/18/12) 12 @ COL, 9/22/99 9x (last: @ NYY, 9/24/23) 8x (last: vs. WSH, 5/7/23) 8x (last: @ COL, 5/29/19) 3 11 GROUNDED INTO DOUBLE PLAYS TURNED, **OPPONENTS**

2x (last: @ STL, 7/5/07)

PLAYERS

TRIPLE PLAYS TURNED, D-BACKS STRIKEOUTS, RELIEVER INDIVIDUAL GAME - CLUB FIELDING INNING 2x (last: @ LAD, 5/4/09) 16 Randy Johnson, @ SD, 7/18/01 **ERRORS** ERRORS. D-BACKS Vidal Nuño, vs. WSH, 5/11/15 14x (last: vs. STL, 7th inn., 6/27/17) vs. LAD, 7/3/10 7 7x (last: Riley Smith, vs. TEX, 9/22/20) 6 CONSECUTIVE - CLUB GENERAL 5x (last: @ COL, 8/14/19) 10x (last: Drey Jameson, vs. COL, 6 ERRORS. OPPONENTS 5/29/23) GAMES WON STRIKEOUTS, ROOKIE 4x (last: @ MIL, 7/27/16) 13 8/24-9/6/17 15x (last: @ LAD, 9/20/22) Alex Young, @ CIN, 9/7/19 6/18-30/03 12 FRRORS, BOTH CLUBS 11 4x (last: Archie Bradley, vs. SD, 10/1/16) 4x (last: 8/23-31/11) 9 vs. SF, 4/8/12 10 6x (last: Merrill Kelly, vs. NYM, 6/2/19) 4x (last: 4/4-12/08) 2x (last: @ ATL, 9/5/00) HOME RUNS ALLOWED GAMES WON, HOME 6 8x (last: @ SD, 6/22/22) 2x (last: Zack Greinke, @ LAD, 9/5/16) 15 8/9-9/10/11 2x (last: 6/7-7/9/03) INNINGS PITCHED, STARTER 11 **INDIVIDUAL GAME - PLAYER BATTING** 9.0 many times (last: Zac Gallen, q 2x (last: 5/15-6/8/17) HITS, 9-INNING GAME @ CHC, 9/8/23) 2x (last: 7/6-24/12) 15x (last: Ildemaro Vargas, @ SF, 8.2 8x (last: Merrill Kelly, vs. COL, 5/6/22) GAMES WON, ROAD 5 5/24/19) 10x (last: Josh Collmenter, vs. SD, 9 2x (last: 8/24-9/16/17) 8.1 HITS, EXTRA-INNING GAME 8/22/14) 8 7/20-31/99 10x (last: David Peralta, @ CIN, 10 inn., INNINGS PITCHED, RELIEVER 2x (last: 6/11-24/11) 4/22/21) 7.0 Randy Johnson, @ SD, 7/18/01 6 9x (last: 6/6-19/23) RUNS SCORED Vidal Nuño, vs. WSH, 5/11/15 GAMES LOST 62 Paul Goldschmidt, vs. LAD, 5/17/14 6.0 2x (last: Brandon Pfaadt, @ CHC, 17 6/2-20/21 14 AT-BATS, 9-INNING GAME 9/10/23) 7/9-25/04 2x (last: Eduardo Escobar, @ TEX, 5 2 2x (last: Braden Shipley, @ MIN, 8/20/17) 13 5/16-29/21 7/17/19) 4x (last: Caleb Smith, vs. SD, 8/12/21) 6/18-29/04 5.1 11 AT-BATS, EXTRA-INNING GAME HIT RATSMEN 10 5/23-6/2/10 10 Adam Eaton, @ PHI, 18 inn., 8/24/13 4 Zac Gallen, vs. CIN, 6/15/22 GAMES LOST, HOME 9 3x (last: Gerardo Parra & Martín Prado, 3 8x (last: Madison Bumgarner, vs. HOU, 11 7/15-25/04 @ PHI, 18 inn., 8/24/13) 8/4/20) 2x (last: 9/3-22/21) 8 HIT FOR CYCLE WILD PITCHES 3x (last: 6/2-20/21) 7 Luis Gonzalez, @ HOU, 7/5/00 Zack Greinke, vs. LAD, 8/31/17 8x (last: 5/16-29/21) Greg Colbrunn, @ SD, 9/18/02 GAMES LOST, ROAD 8x (last: Zack Godley, vs. CHC, 8/13/17) Stephen Drew, vs. STL, 9/1/08 RUNS. STARTER 24 5/4-6/25/21 Kelly Johnson, vs. SF, 7/23/10 10 7x (last: Wade Miley, vs. KC, 8/5/14) 14 5/18-6/18/10 RUNS. RELIEVER Aaron Hill, vs. SEA, 6/18/12 11 8/17-9/19/08 Aaron Hill, @ MIL, 6/29/12 10 Eddie Oropesa, vs. LAD, 9/2/02 10 2x (last: 9/5-21/14) SINGLES Omar Daal, @ COL, 6/18/00 15x (last: Peter Solomon, @ STL, 3x (last: Jean Segura, @ SD, 8/19/16) CONSECUTIVE - CLUB BATTING DOUBLES. 4/19/23) HITS IN ONE GAME, D-BACKS 15x (last: Peter Solomon, @ COL, 4/30/23) 4x (last: @ PIT, 3th inn., 8/17/13) David Peralta, vs. LAD, 4/22/17 **TRIPLES** EARNED RUNS, STARTER 12x (last: @ LAD, 7th inn., 9/4/17) 6x (last: Wade Miley, vs. KC, 8/5/14) HITS IN ONE GAME, OPPONENTS 2 12x (last: Jace Peterson, vs. CIN, 10 8/25/23) 18x (last: Zach Davies, @ ATL, 7/18/23) 9 @ STL, 7th inn., 9/23/02 HOME RUNS EARNED RUNS, RELIEVER 2x (last: vs. MIA, 9th inn., 5/11/22) 8 J.D. Martinez, @ LAD, 9/4/17 10 Eddie Oropesa, vs. LAD, 9/2/02 3x (last: vs. SD, 5th inn., 4/28/21) Omar Daal, @ COL, 6/18/00 12x (last: Josh Rojas, @ CHC, 5/20/22) HOME RUNS HIT, D-BACKS 3 8 10x (last: Peter Solomon, @ STL, @ MIL, 4th inn., 8/11/10 RUNS BATTED IN Erubiel Durazo, vs. PHI, 5/17/02 4/19/23) 6x (last: @ PHI, 1st inn., 6/10/19) 8 Chris Iannetta, vs. MIA, 9/22/17 6 13x (last: Peter Solomon, @ COL, HOME RUNS HIT, OPPONENTS 7x (last: Eduardo Escobar, vs. WSH, 7 4/30/23) 3x (last: @ CIN, 6th inn, 7/22/23) GAMES HITTING A HOME RUN, D-BACKS 5/15/21) TOTAL BASES INDIVIDUAL GAME - CLUB HITTING INNING 2x (last: 4/17-5/4/21 (22 HR) 15 J.D. Martínez, @ LAD, 9/4/17 PLATE APPEARANCES 5/12-26/17 (29 HR) 16 14 Shea Hillenbrand, vs. COL, 7/7/03 vs. PIT, 4th inn., 4/11/10 15 16

2x (last: Greg Colbrunn, @ SD, 9/18/02) 14 13 3x (last: Kelly Johnson, vs. FLA, 5/30/11)

EXTRA-BASE HITS

11x (last: J.D. Martínez, @ LAD, 9/4/17) STOLEN BASES 4

2x (last: Mark Reynolds, @ FLA, Game 1, 11x (last: Corbin Carroll, @ CHC, 9/8/23) 3

WALKS

2x (last: Tony Campana & Cliff Pennington, @ PHI, 8/24/13)

GROUNDED INTO DOUBLE PLAY 2 many players (last: Christian Walker, @ CWS, 9/27/23)

HIT BY PITCH

Tim Locastro, @ SF, 5/24/19 HITS BY PITCHER

3x (last: Dan Haren, vs. STL, 4/20/10) 8x (last: Josh Collmenter, @ SF, 4/17/15)

RBI BY PITCHER 6 Micah Owings, @ ATL, 8/18/07 2x (last: Zack Greinke, @ SD, 4/2/19)

13x (last: Jeremy Hellickson, vs. PHI,

3

INDIVIDUAL GAME - PLAYER PITCHING

STRIKEOUTS, STARTER

8/11/15)

Randy Johnson, vs. CIN, 5/8/01 20 17 4x (last: Randy Johnson vs. MIL, 9/14/02) 16 3x (last: Randy Johnson, vs. CHC,

15 3x (last: Randy Johnson, vs. LAD,

8/31/04)

11 vs. PHI, 2nd inn., 8/11/15 10 @ COL, 4th, 6/21/17

7x (last: @ COL, 5th inn., 9/9/22)

vs. PHI, 2nd inn., 8/11/15

vs. LAD, 5th inn., 5/2/06

vs. PIT, 4th inn., 4/11/10

5x (last: vs. HOU, 4th inn., 8/5/20)

HITS

15

14

13

13

RUNS

10 vs. PHI, 2nd inn., 8/11/15 3x (last: vs. HOU, 4th inn., 8/5/20) 9 8 10x (last: @ SD, 4th inn., 8/6/21) HOME RIINS

@ MIL, 4th inn., 8/11/10; @ SD, 5th inn., 4

4/1/21 STOLEN BASES

3x (last: @ SD, 8th inn., 4/4/23) 26x (last: @ ATL, 8th inn., 7/18/23)

INDIVIDUAL GAME - CLUB PITCHING INNING

RUNS ALLOWED

11 @ TEX, 5th inn., 6/23/98 10 6x (last: vs. FLA, 8th inn., 7/9/09) 9 5x (last: @ MIN, 1st inn., 8/20/17) 13x (last: vs. STL, 9th inn., 8/20/22)

HITS ALLOWED

10 2x (last: vs. MIA, 4th inn., 8/20/12) 4x (last: @ CWS, 4th inn., 5/9/14) 8

9x (last: vs. MIA, 9th inn., 5/11/22) HOME RUNS ALLOWED

@ LAD, 5th inn., 9/5/16)

13 9/17-30/99 (21 HR)

12 3x (last: 7/20-8/1/09; 20 HR) 11 4x (last: 6/3-15/23; 14 HR)

GAMES HITTING A HOME RUN, OPPONENT 7/25-8/12/20; 43 HR 18

5/20-6/6/21 (30 HR) & 5/20-6/7/22 (31 17

HR) 16 9/10-9/26/21; 33 HR

5/26-6/12/99; 21 HR 15

GAMES WITH AN EXTRA-BASE HIT

4/14-7/26/98

91

79 2x (last: 4/28-7/29/23

77 5/24-8/19/07 74 5/11-7/31/11 71 6/3-8/20/06

GAMES STEALING A BASE

10 7/13-22/07 9 7/3-14/02

8 6/20-28/23 2x (last: 8/7-14/00)

CONSECUTIVE - CLUB PITCHING

SCORELESS INNINGS PITCHED, D-BACKS 31.0

7/24-27/02 27.0 9/16-20/15 24.0 4/30-5/3/14 23.0 7/25-27/03 22.0

4x (last: 6/11-14/19) SCORELESS INNINGS PITCHED, OPPONENTS

31.0 5/31-6/2/10 6/4-6/22 26.0 25.0 8/26-29/18 24.0 5/30-6/1/06 23.0 4x (last: 8/20-22/11)

139

٦	SCORELE	SS INNINGS VS. ONE CLUB	TIMES RE	ACHING BASE SAFELY	HITLESS I	NNINGS TO START A GAME
	29.0	vs. PIT, 7/24-8/5/09	10	Paul Goldschmidt, 8/17-19/18	9.0	Tyler Gilbert, vs. SD, 8/14/21
	28.0	vs. WSH, 5/31-7/9/08	9	Tim Locastro, 9/23-27/20		Edwin Jackson, @ TB, 6/25/10
	26.0	SF, 9/9-20/15		Paul Goldschmidt, 4/25-26/17 & 7/25-		Randy Johnson (perfect game), @ ATL,
	25.0	vs. SD, 7/21-27/02		27/17		5/18/04
	23.0	2x (last: LAD, 7/25-27/03)		Mark Reynolds, 9/21-23/07	8.1	Andy Benes, @ CIN, 9/13/98
		, , ,		Raul Mondesi, 8/23-25/03	7.2	Patrick Corbin vs. SF, 4/17/18
	CONSECU	JTIVE - CLUB FIELDING		Greg Colbrunn, 4/22-30/00	/	Curt Schilling (2.0 IP) and Randy
		GROUNDING INTO DOUBLE PLAY,	AT-RATS	HITTING HOME RUNS		Johnson (5.2 IP), @ SD, 7/18/01
	D-BACKS		4	J.D. Martínez, 9/4/17	PERFECT	INNINGS TO START A GAME
	10	6/1-11/00	3	Josh Rojas, 5/20/22	9.0	Randy Johnson (perfect game), @ ATL,
_	9	4x (last: 4/5-15/10)	3	Paul Goldschmidt, 5/4-5/17	5.0	5/18/04
	8	7x (last: 4/3-13/10) 7x (last: 9/5-13/22)		Steve Finley, 9/8/99	7.1	Curt Schilling, @ SD, 5/26/01
٦	7	8x (last: 9/16-23/17)		Shea Hillenbrand, 7/7/03	6.2	Miguel Batista, @ OAK, 7/1/06
		GROUNDING INTO DOUBLE PLAY,		Luis Gonzalez, 5/10/04	6.2	Doug Davis, @ SD, 7/29/08
	OPPONEN			Damion Easley, 6/3/06		S INNINGS, STARTER
	17	5/7-27/06		Chris Young, 9/6/09	44.1	Zac Gallen, 8/8-9/11/22
	12	9/14-26/10			42.0	Brandon Webb, 7/20-8/17/07
	11	2x (last: 4/5-17/13)	PINCH-HI	Mark Reynolds, 8/1-3/09	30.0	Brandon Webb, 7/20-8/17/07 Brandon Webb, 5/20-6/5/06
	9	6x (last: 9/8-16/18)	5	Tony Abreu, 9/10-10/1/10	28.0	Zac Gallen, 4/4-4/26/23
	8		Э		27.2	
		4x (last: 5/27-6/4/18)	4	Tony Clark, 5/27-6/7/05		Robbie Ray, 5/14-6/6/17
		VITHOUT AN ERROR	4	10x (last: Daniel Descalso,		S INNINGS, RELIEVER
	14	8/22-9/6/14		5/30-6/16/18	25.0	Brandon Lyon, 4/9-6/12/08
_	12	5/27-6/9/12		TIVE INDUVIDUAL DITOURS	23.2	J.J. Putz, 6/23-8/31/12
	11	4/21-5/1/13		TIVE - INDIVIDUAL PITCHING	22.2	Yoshihisa Hirano, 5/6-7/3/18
٦	10	9/15-24/14	WINS	D W 0/3/25 = 22 = 22	21.0	Willie Banks, 6/25-8/23/98
	9 INNINCE	5x (last: 5/28-6/6/22)	13	Brandon Webb, 9/7/07-5/15/08	20.2	Matt Mantei, 6/30-8/25/03
		WITHOUT AN ERROR	11	Brian Anderson, 7/24/99-6/2/00		S APPEARANCES, RELIEVER
	123.1	8/22-9/7/14	10	2x (last: Randy Johnson,	26	Yoshihisa Hirano, 5/6-7/3/18)
	114.0	5/26-6/10/12		8/28/01-4/26/02)	24	2x (last: J.J. Putz, 6/23-8/31/12) &
	109.1	4/20-5/3/13	9	4x (last: Robbie Ray,		Brandon Lyon (4/9-6/12/08)
	94.0	9/16-28/05		8/24/17-6/27/18)	19	6x (last: Andrew Chafin, 7/10-8/22/15)
ı	92.2	9/14-25/14	8	6x (last: Zack Greinke,	18	2x (last: J.J. Putz, 8/13-9/27/11)
ı		COMMITTING AN ERROR		5/17-8/9/16)	17	Joe Mantiply, 5/7-6/21/22)
ı	9	8/8-17/12		DECISIONS		TS, SINGLE GAME, STARTER
	8	2x (last: 6/27-7/4/12)	11	Brandon Webb, 9/22/07-5/15/08	7	Randy Johnson, 5/8/01
	7	3x (last: 4/22-28/14)	9	Randy Johnson, 9/24/99-5/5/00		Randy Johnson, 7/4/01
	6	7x (last: 8/26-31/21)	8	Randy Johnson, 9/27/01-4/26/02		Randy Johnson, 7/18/01
ı			7	3x (last: Zack Greinke, 5/17-6/18/16)		Curt Schilling, 7/21/01
ı		JTIVE - INDIVIDUAL	6	6x (last: Brandon Webb,		TS TO START A GAME
ı		PLAYED, SINGLE SEASON		7/26-8/21/08)	6	Randy Johnson, @ NYM, 8/5/02
ı	162	Luis Gonzalez, 2000 & 2001	WINS, ST			Randy Johnson, vs. PHI, 5/9/07
ı	141	Chris Young, 2008	13	Brandon Webb, 9/7/07-5/15/08	5	Randy Johnson, vs. STL, 7/20/00
ı	124	Eric Byrnes, 2007	10	3x (last: Randy Johnson,		Robbie Ray, @ WSH, 5/3/17
ı	119	Luis Gonzalez, 2002		8/28/01-4/26/02)		TS, MULTIPLE GAMES
ı		SFUL STOLEN BASE ATTEMPTS,	9	4x (last: Robbie Ray,	8	Randy Johnson, 7/31-8/5/02
ı	SINGLE S			8/24/17-6/27/18)		Byung-Hyun Kim, 5/4-7/02
ı	30	Eric Byrnes, 7/7-9/11/07	8	3x (last: Zack Greinke, 5/17-8/9/16)		Matt Mantei, 7/27-8/3/00
	18	Paul Goldschmidt, 8/11-10/1/16				Byung-Hyun Kim, 6/21-26/00
	17	Tim Locastro, 4/18-25/19, Josh Rojas,	CONSECU	TIVE - INDIVIDUAL PITCHING (CONT.)		Byung-Hyun Kim, 5/3-9/00
		5/11-8/17/22 & Corbin Carroll (8/22-	WINNING	DECISIONS, STARTER	7	7x (last: Zac Gallen, 7/26-31/20)
ı		9/29/23)	11	Brandon Webb, 9/22/07-5/15/08		RETIRED, SINGLE GAME
ı	16	Tony Womack, 5/20-6/29/99 & Corbin	9	Randy Johnson, 9/24/99-5/5/00	27	Randy Johnson, @ ATL, 5/18/04
ı		Carroll (5/20-7/7/23)	8	Randy Johnson, 9/27/01-4/26/02	22	Curt Schilling, @ SD, 5/26/01
ı	15	3x (last: Chris Owings, 4/9-8/28/16)	7	3x (last: Zack Greinke, 5/17-6/18/16)	20	3x (last: Vidal Nuño, vs. COL, 8/30/14)
ı	GAMES V	VITH ONE OR MORE HITS	6	6x (last: Brandon Webb,	19	Armando Reynoso, @ COL, 9/28/00
١	30	Luis Gonzalez, 4/11-5/18/99	l .	7/26-8/21/08)		
۱	26					RETIRED, MULTIPLE GAMES
١	24	Paul Goldschmidt, 9/10/13-4/4/14	WINS, RE	LIEVER	39	Randy Johnson, 5/12-23/04
ı	24	Tony Womack, 5/2-20/00	8	LIEVER Juan Cruz, 6/23/07-9/26/08	39 25	Randy Johnson, 5/12-23/04 Jake Barrett, 8/31-9/18/16
ı	21	Tony Womack, 5/2-20/00 Danny Bautista, 4/7-30/04	8 7	LIEVER Juan Cruz, 6/23/07-9/26/08 4x (last: Brad Ziegler, 5/27-8/31/13)	39	Randy Johnson, 5/12-23/04 Jake Barrett, 8/31-9/18/16 Doug Davis, 7/23-29/08
ı	21 19	Tony Womack, 5/2-20/00 Danny Bautista, 4/7-30/04 Matt Williams, 5/26-6/18/99	8	LIEVER Juan Cruz, 6/23/07-9/26/08 4x (last: Brad Ziegler, 5/27-8/31/13) 2x (last: Mike Koplove,	39 25 24	Randy Johnson, 5/12-23/04 Jake Barrett, 8/31-9/18/16 Doug Davis, 7/23-29/08 Zac Gallen, 6/15-21/22
	21 19 GAMES V	Tony Womack, 5/2-20/00 Danny Bautista, 4/7-30/04 Matt Williams, 5/26-6/18/99 WITH TWO OR MORE HITS	8 7 6	LIEVER Juan Cruz, 6/23/07-9/26/08 4x (last: Brad Ziegler, 5/27-8/31/13) 2x (last: Mike Koplove, 8/23/02-6/15/03	39 25	Randy Johnson, 5/12-23/04 Jake Barrett, 8/31-9/18/16 Doug Davis, 7/23-29/08 Zac Gallen, 6/15-21/22 Curt Schilling, 5/21-26/01
	21 19	Tony Womack, 5/2-20/00 Danny Bautista, 4/7-30/04 Matt Williams, 5/26-6/18/99 WITH TWO OR MORE HITS Ketel Marte, 6/15-25/19	8 7 6	LIEVER Juan Cruz, 6/23/07-9/26/08 4x (last: Brad Ziegler, 5/27-8/31/13) 2x (last: Mike Koplove, 8/23/02-6/15/03 5x (last: Andrew Chafin, 4/28-7/3/15)	39 25 24	Randy Johnson, 5/12-23/04 Jake Barrett, 8/31-9/18/16 Doug Davis, 7/23-29/08 Zac Gallen, 6/15-21/22 Curt Schilling, 5/21-26/01 Miguel Batista, 6/25-7/1/06
	21 19 GAMES V 8 7	Tony Womack, 5/2-20/00 Danny Bautista, 4/7-30/04 Matt Williams, 5/26-6/18/99 WITH TWO OR MORE HITS Ketel Marte, 6/15-25/19 Luis Gonzalez, 6/6-13/01	8 7 6 5 WINNING	LIEVER Juan Cruz, 6/23/07-9/26/08 4x (last: Brad Ziegler, 5/27-8/31/13) 2x (last: Mike Koplove, 8/23/02-6/15/03 5x (last: Andrew Chafin, 4/28-7/3/15) DECISIONS, RELIEVER	39 25 24 23	Randy Johnson, 5/12-23/04 Jake Barrett, 8/31-9/18/16 Doug Davis, 7/23-29/08 Zac Gallen, 6/15-21/22 Curt Schilling, 5/21-26/01 Miguel Batista, 6/25-7/1/06 Luke Weaver, 4/6-11/21
	21 19 GAMES V 8 7 CONSECU	Tony Womack, 5/2-20/00 Danny Bautista, 4/7-30/04 Matt Williams, 5/26-6/18/99 WITH TWO OR MORE HITS Ketel Marte, 6/15-25/19 Luis Gonzalez, 6/6-13/01 JTIVE AT-BATS WITH A HIT	8 7 6 5 WINNING 3	LIEVER Juan Cruz, 6/23/07-9/26/08 4x (last: Brad Ziegler, 5/27-8/31/13) 2x (last: Mike Koplove, 8/23/02-6/15/03 5x (last: Andrew Chafin, 4/28-7/3/15) DECISIONS, RELIEVER 2x (last: Tony Peña, 7/25-30/06)	39 25 24	Randy Johnson, 5/12-23/04 Jake Barrett, 8/31-9/18/16 Doug Davis, 7/23-29/08 Zac Gallen, 6/15-21/22 Curt Schilling, 5/21-26/01 Miguel Batista, 6/25-7/1/06 Luke Weaver, 4/6-11/21 Willie Banks, 7/14-29/98
	21 19 GAMES V 8 7 CONSECU 7	Tony Womack, 5/2-20/00 Danny Bautista, 4/7-30/04 Matt Williams, 5/26-6/18/99 WITH TWO 0R MORE HITS Ketel Marte, 6/15-25/19 Luis Gonzalez, 6/6-13/01 JITIVE AT-BATS WITH A HIT 6x (last: Paul Goldschmidt, 4/25-26/17)	8 7 6 5 WINNING 3	LIEVER Juan Cruz, 6/23/07-9/26/08 4x (last: Brad Ziegler, 5/27-8/31/13) 2x (last: Mike Koplove, 8/23/02-6/15/03 5x (last: Andrew Chafin, 4/28-7/3/15) DECISIONS, RELIEVER 2x (last: Tony Peña, 7/25-30/06) DECISIONS, ROOKIE	39 25 24 23	Randy Johnson, 5/12-23/04 Jake Barrett, 8/31-9/18/16 Doug Davis, 7/23-29/08 Zac Gallen, 6/15-21/22 Curt Schilling, 5/21-26/01 Miguel Batista, 6/25-7/1/06 Luke Weaver, 4/6-11/21
	21 19 GAMES V 8 7 CONSECU 7 GAMES V	Tony Womack, 5/2-20/00 Danny Bautista, 4/7-30/04 Matt Williams, 5/26-6/18/99 NITH TWO OR MORE HITS Ketel Marte, 6/15-25/19 Luis Gonzalez, 6/6-13/01 JTIVE AT-BATS WITH A HIT 6x (last: Paul Goldschmidt, 4/25-26/17) NITH A HOME RUN	8 7 6 5 WINNING 3 WINNING 7	LIEVER Juan Cruz, 6/23/07-9/26/08 4x (last: Brad Ziegler, 5/27-8/31/13) 2x (last: Mike Koplove, 8/23/02-6/15/03 5x (last: Andrew Chafin, 4/28-7/3/15) DECISIONS, RELIEVER 2x (last: Tony Peña, 7/25-30/06) DECISIONS, ROOKIE Stephen Randolph, 6/7-8/13/03	39 25 24 23 22 SAVES	Randy Johnson, 5/12-23/04 Jake Barrett, 8/31-9/18/16 Doug Davis, 7/23-29/08 Zac Gallen, 6/15-21/22 Curt Schilling, 5/21-26/01 Miguel Batista, 6/25-7/1/06 Luke Weaver, 4/6-11/21 Willie Banks, 7/14-29/98 Dan Haren, 6/24-30/09
	21 19 GAMES V 8 7 CONSECU 7 GAMES V 4	Tony Womack, 5/2-20/00 Danny Bautista, 4/7-30/04 Matt Williams, 5/26-6/18/99 WITH TWO OR MORE HITS Ketel Marte, 6/15-25/19 Luis Gonzalez, 6/6-13/01 JTIVE AT-BATS WITH A HIT 6x (last: Paul Goldschmidt, 4/25-26/17) WITH A HOME RUN 6x (last: Eduardo Escobar, 4/8-11/21)	8 7 6 5 WINNING 3	LIEVER Juan Cruz, 6/23/07-9/26/08 4x (last: Brad Ziegler, 5/27-8/31/13) 2x (last: Mike Koplove, 8/23/02-6/15/03 5x (last: Andrew Chafin, 4/28-7/3/15) DECISIONS, RELIEVER 2x (last: Tony Peña, 7/25-30/06) DECISIONS, ROOKIE Stephen Randolph, 6/7-8/13/03 2x (last: Chase Anderson,	39 25 24 23 22 SAVES 43	Randy Johnson, 5/12-23/04 Jake Barrett, 8/31-9/18/16 Doug Davis, 7/23-29/08 Zac Gallen, 6/15-21/22 Curt Schilling, 5/21-26/01 Miguel Batista, 6/25-7/1/06 Luke Weaver, 4/6-11/21 Willie Banks, 7/14-29/98 Dan Haren, 6/24-30/09 Brad Ziegler, 5/29/15-6/20/16
	21 19 GAMES V 8 7 CONSECU 7 GAMES V 4	Tony Womack, 5/2-20/00 Danny Bautista, 4/7-30/04 Matt Williams, 5/26-6/18/99 WITH TWO OR MORE HITS Ketel Marte, 6/15-25/19 Luis Gonzalez, 6/6-13/01 JITIVE AT-BATS WITH A HIT 6x (last: Paul Goldschmidt, 4/25-26/17) WITH A HOME RUN 6x (last: Eduardo Escobar, 4/8-11/21) WITH A RBI	8 7 6 5 WINNING 3 WINNING 7 5	LIEVER Juan Cruz, 6/23/07-9/26/08 4x (last: Brad Ziegler, 5/27-8/31/13) 2x (last: Mike Koplove, 8/23/02-6/15/03 5x (last: Andrew Chafin, 4/28-7/3/15) DECISIONS, RELIEVER 2x (last: Tony Peña, 7/25-30/06) DECISIONS, ROOKIE Stephen Randolph, 6/7-8/13/03	39 25 24 23 22 SAVES 43 28	Randy Johnson, 5/12-23/04 Jake Barrett, 8/31-9/18/16 Doug Davis, 7/23-29/08 Zac Gallen, 6/15-21/22 Curt Schilling, 5/21-26/01 Miguel Batista, 6/25-7/1/06 Luke Weaver, 4/6-11/21 Willie Banks, 7/14-29/98 Dan Haren, 6/24-30/09 Brad Ziegler, 5/29/15-6/20/16 J.J. Putz, 7/27/11-4/12/12
	21 19 GAMES V 8 7 CONSECU 7 GAMES V 4 GAMES V 8	Tony Womack, 5/2-20/00 Danny Bautista, 4/7-30/04 Matt Williams, 5/26-6/18/99 WITH TWO OR MORE HITS Ketel Marte, 6/15-25/19 Luis Gonzalez, 6/6-13/01 JITIVE AT-BATS WITH A HIT 6x (last: Paul Goldschmidt, 4/25-26/17) WITH A HOME RUN 6x (last: Eduardo Escobar, 4/8-11/21) WITH A RBI 2x (last: Paul Goldschmidt, 6/1-8/13)	8 7 6 5 WINNING 3 WINNING 7 5	LIEVER Juan Cruz, 6/23/07-9/26/08 4x (last: Brad Ziegler, 5/27-8/31/13) 2x (last: Mike Koplove, 8/23/02-6/15/03 5x (last: Andrew Chafin, 4/28-7/3/15) DECISIONS, RELIEVER 2x (last: Tony Peña, 7/25-30/06) DECISIONS, ROOKIE Stephen Randolph, 6/7-8/13/03 2x (last: Chase Anderson, 5/11-6/8/14)	39 25 24 23 22 SAVES 43 28 22	Randy Johnson, 5/12-23/04 Jake Barrett, 8/31-9/18/16 Doug Davis, 7/23-29/08 Zac Gallen, 6/15-21/22 Curt Schilling, 5/21-26/01 Miguel Batista, 6/25-7/1/06 Luke Weaver, 4/6-11/21 Willie Banks, 7/14-29/98 Dan Haren, 6/24-30/09 Brad Ziegler, 5/29/15-6/20/16 JJ. Putz, 7/27/11-4/12/12 Gregg Olson, 6/13-9/22/98
	21 19 GAMES V 8 7 CONSECU 7 GAMES V 4 GAMES V 8 7	Tony Womack, 5/2-20/00 Danny Bautista, 4/7-30/04 Matt Williams, 5/26-6/18/99 WITH TWO OR MORE HITS Ketel Marte, 6/15-25/19 Luis Gonzalez, 6/6-13/01 JTIVE AT-BATS WITH A HIT 6x (last: Paul Goldschmidt, 4/25-26/17) WITH A HOME RUN 6x (last: Eduardo Escobar, 4/8-11/21) WITH A RBI 2x (last: Paul Goldschmidt, 6/1-8/13) 5x (last: Eduardo Escobar, 5/21-28/19)	8 7 6 5 WINNING 3 WINNING 7 5 LOSSES 11	LIEVER Juan Cruz, 6/23/07-9/26/08 4x (last: Brad Ziegler, 5/27-8/31/13) 2x (last: Mike Koplove, 8/23/02-6/15/03 5x (last: Andrew Chafin, 4/28-7/3/15) DECISIONS, RELIEVER 2x (last: Tony Peña, 7/25-30/06) DECISIONS, ROOKIE Stephen Randolph, 6/7-8/13/03 2x (last: Chase Anderson, 5/11-6/8/14) Edgar Gonzalez, 6/5/04-6/28/06	39 25 24 23 22 SAVES 43 28 22 19	Randy Johnson, 5/12-23/04 Jake Barrett, 8/13-9/18/16 Doug Davis, 7/23-29/08 Zac Gallen, 6/15-21/22 Curt Schilling, 5/21-26/01 Miguel Batista, 6/25-7/1/06 Luke Weaver, 4/6-11/21 Willie Banks, 7/14-29/98 Dan Haren, 6/24-30/09 Brad Ziegler, 5/29/15-6/20/16 JJ. Putz, 7/27/11-4/12/12 Gregg Olson, 6/13-9/22/98 JJ. Putz, 5/26-8/31/12
	21 19 GAMES V 8 7 CONSECU 7 GAMES V 4 GAMES V 8 7 GAMES V	Tony Womack, 5/2-20/00 Danny Bautista, 4/7-30/04 Matt Williams, 5/26-6/18/99 WITH TWO OR MORE HITS Ketel Marte, 6/15-25/19 Luis Gonzalez, 6/6-13/01 JTIVE AT-BATS WITH A HIT 6x (last: Paul Goldschmidt, 4/25-26/17) WITH A HOME RUN 6x (last: Eduardo Escobar, 4/8-11/21) WITH A RBI 2x (last: Paul Goldschmidt, 6/1-8/13) 5x (last: Eduardo Escobar, 5/21-28/19) WITH A RUN SCORED	8 7 6 5 WINNING 3 WINNING 7 5 LOSSES 11 8	LIEVER JUAN CTUZ, 6/23/07-9/26/08 4x (last: Brad Ziegler, 5/27-8/31/13) 2x (last: Mike Koplove, 8/23/02-6/15/03 5x (last: Andrew Chafin, 4/28-7/3/15) DECISIONS, RELIEVER 2x (last: Tony Peña, 7/25-30/06) DECISIONS, ROOKIE Stephen Randolph, 6/7-8/13/03 2x (last: Chase Anderson, 5/11-6/8/14) Edgar Gonzalez, 6/5/04-6/28/06 2x (last: Vidal Nuño, 7/13/14-5/31/15)	39 25 24 23 22 SAVES 43 28 22 19	Randy Johnson, 5/12-23/04 Jake Barrett, 8/31-9/18/16 Doug Davis, 7/23-29/08 Zac Gallen, 6/15-21/22 Curt Schilling, 5/21-26/01 Miguel Batista, 6/25-7/1/06 Luke Weaver, 4/6-11/21 Willie Banks, 7/14-29/98 Dan Haren, 6/24-30/09 Brad Ziegler, 5/29/15-6/20/16 JJ. Putz, 7/27/11-4/12/12 Gregg Olson, 6/13-9/22/98
	21 19 GAMES V 8 7 CONSECU 7 GAMES V 8 7 GAMES V 12	Tony Womack, 5/2-20/00 Danny Bautista, 4/7-30/04 Matt Williams, 5/26-6/18/99 WITH TWO OR MORE HITS Ketel Marte, 6/15-25/19 Luis Gonzalez, 6/6-13/01 JITIVE AT-BATS WITH A HIT 6x (last: Paul Goldschmidt, 4/25-26/17) WITH A HOME RUN 6x (last: Eduardo Escobar, 4/8-11/21) WITH A RBI 2x (last: Paul Goldschmidt, 6/1-8/13) 5x (last: Eduardo Escobar, 5/21-28/19) WITH A RUN WITH A RUN CSCRED Ketel Marte, 6/4-20/23	8 7 6 5 WINNING 3 WINNING 7 5 LOSSES 11 8 7	LIEVER Juan Cruz, 6/23/07-9/26/08 4x (last: Brad Ziegler, 5/27-8/31/13) 2x (last: Mike Koplove, 8/23/02-6/15/03 5x (last: Andrew Chafin, 4/28-7/3/15) DECISIONS, RELIEVER 2x (last: Tony Peña, 7/25-30/06) DECISIONS, ROOKIE Stephen Randolph, 6/7-8/13/03 2x (last: Chase Anderson, 5/11-6/8/14) Edgar Gonzalez, 6/5/04-6/28/06 2x (last: Vidal Nuño, 7/13/14-5/31/15) 11x (last: Patrick Corbin, 7/8-8/19/16)	39 25 24 23 22 SAVES 43 28 22 19 16	Randy Johnson, 5/12-23/04 Jake Barrett, 8/31-9/18/16 Doug Davis, 7/23-29/08 Zac Gallen, 6/15-21/22 Curt Schilling, 5/21-26/01 Miguel Batista, 6/25-7/1/06 Luke Weaver, 4/6-11/21 Willie Banks, 7/14-29/98 Dan Haren, 6/24-30/09 Brad Ziegler, 5/29/15-6/20/16 JJ. Putz, 7/27/11-4/12/12 Gregg Olson, 6/13-9/22/98 JJ. Putz, 5/26-8/31/12 JJ. Putz, 4/1-5/29/11
	21 19 GAMES V 8 7 CONSECU 7 GAMES V 4 GAMES V 8 7 GAMES V 12 11	Tony Womack, 5/2-20/00 Danny Bautista, 4/7-30/04 Matt Williams, 5/26-6/18/99 WITH TWO OR MORE HITS Ketel Marte, 6/15-25/19 Luis Gonzalez, 6/6-13/01 JTIVE AT-BATS WITH A HIT 6x (last: Paul Goldschmidt, 4/25-26/17) WITH A HOME RUN 6x (last: Eduardo Escobar, 4/8-11/21) WITH A RBI 2x (last: Paul Goldschmidt, 6/1-8/13) 5x (last: Eduardo Escobar, 5/21-28/19) WITH A RUN SCORED Ketel Marte, 6/4-20/23 2x (last: Jay Bell, 9/19/99-4/4/00)	8 7 6 5 WINNING 3 WINNING 7 5 LOSSES 11 8 7 LOSING D	LIEVER Juan Cruz, 6/23/07-9/26/08 4x (last: Brad Ziegler, 5/27-8/31/13) 2x (last: Mike Koplove, 8/23/02-6/15/03 5x (last: Andrew Chafin, 4/28-7/3/15) DECISIONS, RELIEVER 2x (last: Tony Peña, 7/25-30/06) DECISIONS, ROOKIE Stephen Randolph, 6/7-8/13/03 2x (last: Chase Anderson, 5/11-6/8/14) Edgar Gonzalez, 6/5/04-6/28/06 2x (last: Vidal Nuño, 7/13/14-5/31/15) 11x (last: Patrick Corbin, 7/8-8/19/16) ECISIONS	39 25 24 23 22 SAVES 43 28 22 19 16 CONSECU	Randy Johnson, 5/12-23/04 Jake Barrett, 8/31-9/18/16 Doug Davis, 7/23-29/08 Zac Gallen, 6/15-21/22 Curt Schilling, 5/21-26/01 Miguel Batista, 6/25-71/106 Luke Weaver, 4/6-11/21 Willie Banks, 7/14-29/98 Dan Haren, 6/24-30/09 Brad Ziegler, 5/29/15-6/20/16 JJ. Putz, 7/27/11-4/12/12 Gregg Olson, 6/13-9/22/98 JJ. Putz, 5/26-8/31/12 JJ. Putz, 4/1-5/29/11 TIVE - INDIVIDUAL FIELDING
	21 19 GAMES V 8 7 CONSECU 7 GAMES V 4 GAMES V 8 7 GAMES V 12 11 10	Tony Womack, 5/2-20/00 Danny Bautista, 4/7-30/04 Matt Williams, 5/26-6/18/99 WITH TWO OR MORE HITS Ketel Marte, 6/15-25/19 Luis Gonzalez, 6/6-13/01 JTIVE AT-BATS WITH A HIT 6x (last: Paul Goldschmidt, 4/25-26/17) WITH A HOME RUN 6x (last: Eduardo Escobar, 4/8-11/21) WITH A RBI 2x (last: Paul Goldschmidt, 6/1-8/13) 5x (last: Eduardo Escobar, 5/21-28/19) WITH A RUN SCORED Ketel Marte, 6/4-20/23 2x (last: Jay Bell, 9/19/99-4/4/00) Craig Counsell, 6/6-18/05	8 7 6 5 WINNING 3 WINNING 7 5 LOSSES 11 8 7 LOSING D	LIEVER Juan Cruz, 6/23/07-9/26/08 4x (last: Brad Ziegler, 5/27-8/31/13) 2x (last: Mike Koplove, 8/23/02-6/15/03 5x (last: Andrew Chafin, 4/28-7/3/15) DECISIONS, RELIEVER 2x (last: Tony Peña, 7/25-30/06) DECISIONS, ROOKIE Stephen Randolph, 6/7-8/13/03 2x (last: Chase Anderson, 5/11-6/8/14) Edgar Gonzalez, 6/5/04-6/28/06 2x (last: Vidal Nuño, 7/13/14-5/31/15) 11x (last: Patrick Corbin, 7/8-8/19/16) ECISIONS Edgar Gonzalez, 6/5-8/24/04	39 25 24 23 22 SAVES 43 28 22 19 16 CONSECU ERRORLES	Randy Johnson, 5/12-23/04 Jake Barrett, 8/31-9/18/16 Doug Davis, 7/23-29/08 Zac Gallen, 6/15-21/22 Curt Schilling, 5/21-26/01 Miguel Batista, 6/25-7/1/06 Luke Weaver, 4/6-11/21 Willie Banks, 7/14-29/98 Dan Haren, 6/24-30/09 Brad Ziegler, 5/29/15-6/20/16 JJ. Putz, 7/27/11-4/12/12 Gregg Olson, 6/13-9/22/98 JJ. Putz, 5/26-8/31/12 JJ. Putz, 4/1-5/29/11 TIVE - INDIVIDUAL FIELDING IS GAMES, PITCHER
	21 19 GAMES V 8 7 CONSECL 7 GAMES V 4 GAMES V 12 11 10 9	Tony Womack, 5/2-20/00 Danny Bautista, 4/7-30/04 Matt Williams, 5/26-6/18/99 WITH TWO OR MORE HITS Ketel Marte, 6/15-25/19 Luis Gonzalez, 6/6-13/01 JITIVE AT-BATS WITH A HIT 6x (last: Paul Goldschmidt, 4/25-26/17) WITH A HOME RUN 6x (last: Eduardo Escobar, 4/8-11/21) WITH A RBI 2x (last: Paul Goldschmidt, 6/1-8/13) 5x (last: Eduardo Escobar, 5/21-28/19) WITH A RUN SCORED Ketel Marte, 6/4-20/23 2x (last: Jay Bell, 9/19/99-4/4/00) Craig Counsell, 6/6-18/05 7x (last: J.D. Martínez, 8/26-9/5/17)	8 7 6 5 WINNING 7 5 LOSSES 11 8 7 LOSING D 7 6	LIEVER Juan Cruz, 6/23/07-9/26/08 4x (last: Brad Ziegler, 5/27-8/31/13) 2x (last: Mike Koplove, 8/23/02-6/15/03 5x (last: Andrew Chafin, 4/28-7/3/15) DECISIONS, RELIEVER 2x (last: Tony Peña, 7/25-30/06) DECISIONS, ROOKIE Stephen Randolph, 6/7-8/13/03 2x (last: Chase Anderson, 5/11-6/8/14) Edgar Gonzalez, 6/5/04-6/28/06 2x (last: Vidal Nuño, 7/13/14-5/31/15) 11x (last: Patrick Corbin, 7/8-8/19/16) EDISIONS Edgar Gonzalez, 6/5-8/24/04 Randy Johnson, 6/3-7/1/01	39 25 24 23 22 SAVES 43 28 22 19 16 CONSECU ERRORLES 272	Randy Johnson, 5/12-23/04 Jake Barrett, 8/31-9/18/16 Doug Davis, 7/23-29/08 Zac Gallen, 6/15-21/22 Curt Schilling, 5/21-26/01 Miguel Batista, 6/25-71//06 Luke Weaver, 4/6-11/21 Willie Banks, 7/14-29/98 Dan Haren, 6/24-30/09 Brad Ziegler, 5/29/15-6/20/16 JJ. Putz, 7/27/11-4/12/12 Gregg Olson, 6/13-9/22/98 JJ. Putz, 5/26-8/31/12 JJ. Putz, 4/1-5/29/11 TIVE - INDIVIDUAL FIELDING S GAMES, PITCHER Andrew Chafin, 8/14/15-9/13/19
	21 19 GAMES V 8 7 CONSECU 7 GAMES V 4 GAMES V 12 11 10 9 GAMES F	Tony Womack, 5/2-20/00 Danny Bautista, 4/7-30/04 Matt Williams, 5/26-6/18/99 WITH TWO OR MORE HITS Ketel Marte, 6/15-25/19 Luis Gonzalez, 6/6-13/01 JTIVE AT-BATS WITH A HIT 6x (last: Paul Goldschmidt, 4/25-26/17) WITH A HOME RUN 6x (last: Eduardo Escobar, 4/8-11/21) WITH A RBI 2x (last: Paul Goldschmidt, 6/1-8/13) 5x (last: Eduardo Escobar, 5/21-28/19) WITH A RUN SCORED Ketel Marte, 6/4-20/23 2x (last: Jay Bell, 9/19/99-4/4/00) Craig Counsell, 6/6-18/05 7x (last: J.D. Martínez, 8/26-9/5/17) REACHING BASE SAFELY	8 7 6 5 WINNING 3 WINNING 7 5 LOSSES 11 8 7 LOSING D 7 6 5	LIEVER Juan Cruz, 6/23/07-9/26/08 4x (last: Brad Ziegler, 5/27-8/31/13) 2x (last: Mike Koplove, 8/23/02-6/15/03 5x (last: Andrew Chafin, 4/28-7/3/15) DECISIONS, RELIEVER 2x (last: Tony Peña, 7/25-30/06) DECISIONS, ROOKIE Stephen Randolph, 6/7-8/13/03 2x (last: Chase Anderson, 5/11-6/8/14) Edgar Gonzalez, 6/5/04-6/28/06 2x (last: Vidal Nuño, 7/13/14-5/31/15) 11x (last: Patrick Corbin, 7/8-8/19/16) ECISIONS Edgar Gonzalez, 6/5-8/24/04 Randy Johnson, 6/3-7/1/01 12x (last: Shelby Miller, 4/23/17-7/11/18)	39 25 24 23 22 SAVES 43 28 22 19 16 CONSECU ERRORLES 272 272	Randy Johnson, 5/12-23/04 Jake Barrett, 8/31-9/18/16 Doug Davis, 7/23-29/08 Zac Gallen, 6/15-21/22 Curt Schilling, 5/21-26/01 Miguel Batista, 6/25-71/06 Luke Weaver, 4/6-11/21 Willie Banks, 7/14-29/98 Dan Haren, 6/24-30/09 Brad Ziegler, 5/29/15-6/20/16 JJJ. Putz, 7/27/11-4/12/12 Gregg Olson, 6/13-9/22/98 JJJ. Putz, 5/26-8/31/12 JJ. Putz, 4/1-5/29/11 TIVE - INDIVIDUAL FIELDING S GAMES, PITCHER Andrew Chafin, 8/14/15-9/13/19 Greg Swindell, 4/5/99-9/23/02
	21 19 GAMES V 8 7 CONSECL 7 GAMES V 4 GAMES V 12 11 10 9 GAMES F 4	Tony Womack, 5/2-20/00 Danny Bautista, 4/7-30/04 Matt Williams, 5/26-6/18/99 WITH TWO OR MORE HITS Ketel Marte, 6/15-25/19 Luis Gonzalez, 6/6-13/01 JTIVE AT-BATS WITH A HIT 6x (last: Paul Goldschmidt, 4/25-26/17) WITH A HOME RUN 6x (last: Eduardo Escobar, 4/8-11/21) WITH A RBI 2x (last: Paul Goldschmidt, 6/1-8/13) 5x (last: Eduardo Escobar, 5/21-28/19) WITH A RUN SCORED Ketel Marte, 6/4-20/23 2x (last: Jay Bell, 9/19/99-4/4/00) Craig Counsell, 6/6-18/05 7x (last: J.D. Martínez, 8/26-9/5/17) REACHINE BASE SAFELY Jay Bell, 6/27-8/17/98	8 7 6 5 WINNING 3 WINNING 7 5 LOSSES 11 8 7 LOSING D 7 6 5 COMPLET	LIEVER Juan Cruz, 6/23/07-9/26/08 4x (last: Brad Ziegler, 5/27-8/31/13) 2x (last: Mike Koplove, 8/23/02-6/15/03 5x (last: Andrew Chafin, 4/28-7/3/15) DECISIONS, RELIEVER 2x (last: Tony Peña, 7/25-30/06) DECISIONS, ROOKIE Stephen Randolph, 6/7-8/13/03 2x (last: Chase Anderson, 5/11-6/8/14) Edgar Gonzalez, 6/5/04-6/28/06 2x (last: Vidal Nuño, 7/13/14-5/31/15) 11x (last: Patrick Corbin, 7/8-8/19/16) ECISIONS Edgar Gonzalez, 6/5-8/24/04 Randy Johnson, 6/3-7/1/01 12x (last: Shelby Miller, 4/23/17-7/11/18) E GAMES	39 25 24 23 22 SAVES 43 28 22 19 16 CONSECU ERRORLES 272 272 225 200	Randy Johnson, 5/12-23/04 Jake Barrett, 8/31-9/18/16 Doug Davis, 7/23-29/08 Zac Gallen, 6/15-21/22 Curt Schilling, 5/21-26/01 Miguel Batista, 6/25-7/1/06 Luke Weaver, 4/6-11/21 Willie Banks, 7/14-29/98 Dan Haren, 6/24-30/09 Brad Ziegler, 5/29/15-6/20/16 JJ. Putz, 7/27/11-4/12/12 Gregg Olson, 6/13-9/22/98 JJ. Putz, 5/26-8/31/12 JJ. Putz, 4/1-5/29/11 TIVE - INDIVIDUAL FIELDING IS GAMES, PITCHER Andrew Chafin, 8/14/15-9/13/19 Greg Swindell, 4/5/99-9/23/02 Josh Collmenter, 4/17/11-7/25/16
	21 19 GAMES V 8 7 CONSECL 7 GAMES V 4 GAMES V 12 11 10 9 GAMES F 40 35	Tony Womack, 5/2-20/00 Danny Bautista, 4/7-30/04 Matt Williams, 5/26-6/18/99 WITH TWO OR MORE HITS Ketel Marte, 6/15-25/19 Luis Gonzalez, 6/6-13/01 JITIVE AT-BATS WITH A HIT 6x (last: Paul Goldschmidt, 4/25-26/17) WITH A HOME RUN 6x (last: Eduardo Escobar, 4/8-11/21) WITH A RBI 2x (last: Paul Goldschmidt, 6/1-8/13) 5x (last: Eduardo Escobar, 5/21-28/19) WITH A RIN SCORED Ketel Marte, 6/4-20/23 2x (last: Jay Bell, 9/19/99-4/4/00) Craig Counsell, 6/6-18/05 7x (last: J.D. Martínez, 8/26-9/5/17) REACHING BASE SAFELY Jay Bell, 6/27-8/17/98 Luis Gonzalez, 4/5-5/18/99	8 7 6 5 WINNING 3 WINNING 7 5 LOSSES 11 8 7 LOSING D 7 6 5 COMPLET 3	LIEVER Juan Cruz, 6/23/07-9/26/08 4x (last: Brad Ziegler, 5/27-8/31/13) 2x (last: Mike Koplove, 8/23/02-6/15/03 5x (last: Andrew Chafin, 4/28-7/3/15) DECISIONS, RELIEVER 2x (last: Tony Peña, 7/25-30/06) DECISIONS, ROOKIE Stephen Randolph, 6/7-8/13/03 2x (last: Chase Anderson, 5/11-6/8/14) Edgar Gonzalez, 6/5/04-6/28/06 2x (last: Vidal Nuño, 7/13/14-5/31/15) 11x (last: Patrick Corbin, 7/8-8/19/16) EDISIONS Edgar Gonzalez, 6/5-8/24/04 Randy Johnson, 6/3-7/1/01 12x (last: Shelby Miller, 4/23/17-7/11/18) EG GAMES 3x (last: Brandon Webb, 8/5-17/07)	39 25 24 23 22 SAVES 43 22 19 16 CONSECU ERRORLES 272 225 200 187	Randy Johnson, 5/12-23/04 Jake Barrett, 8/31-9/18/16 Doug Davis, 7/23-29/08 Zac Gallen, 6/15-21/22 Curt Schilling, 5/21-26/01 Miguel Batista, 6/25-71//06 Luke Weaver, 4/6-11/21 Willie Banks, 7/14-29/98 Dan Haren, 6/24-30/09 Brad Ziegler, 5/29/15-6/20/16 JJ. Putz, 7/27/11-4/12/12 Gregg Olson, 6/13-9/22/98 JJ. Putz, 5/26-8/31/12 JJ. Putz, 4/1-5/29/11 TIVE - INDIVIDUAL FIELDING S GAMES, PITCHER Andrew Chafin, 8/14/15-9/13/19 Greg Swindell, 4/5/99-9/23/02 Josh Collmenter, 4/17/11-7/25/16 Randall Delgado, 8/26/14-9/28/18
	21 19 GAMES V 8 7 CONSECL 7 GAMES V 4 8 7 GAMES V 12 11 10 9 GAMES F 40 35 33	Tony Womack, 5/2-20/00 Danny Bautista, 4/7-30/04 Matt Williams, 5/26-6/18/99 WITH TWO OR MORE HITS Ketel Marte, 6/15-25/19 Luis Gonzalez, 6/6-13/01 JTIVE AT-BATS WITH A HIT 6x (last: Paul Goldschmidt, 4/25-26/17) WITH A HOME RUN 6x (last: Eduardo Escobar, 4/8-11/21) WITH A RBI 2x (last: Paul Goldschmidt, 6/1-8/13) 5x (last: Eduardo Escobar, 5/21-28/19) WITH A RUN SCORED Retel Marte, 6/4-20/23 2x (last: Jay Bell, 9/19/99-4/4/00) Craig Counsell, 6/6-18/05 7x (last: J.D. Martínez, 8/26-9/5/17) REACHING BASE SAFELY Jay Bell, 6/27-8/17/98 Luis Gonzalez, 4/5-5/18/99 Orlando Hudson, 4/2-5/6/07	8 7 6 5 WINNING 3 WINNING 7 5 LOSSES 11 8 7 LOSING D 7 6 5 COMPLET	LIEVER Juan Cruz, 6/23/07-9/26/08 4x (last: Brad Ziegler, 5/27-8/31/13) 2x (last: Mike Koplove, 8/23/02-6/15/03 5x (last: Andrew Chafin, 4/28-7/3/15) DECISIONS, RELIEVER 2x (last: Tony Peña, 7/25-30/06) DECISIONS, ROOKIE Stephen Randolph, 6/7-8/13/03 2x (last: Chase Anderson, 5/11-6/8/14) Edgar Gonzalez, 6/5/04-6/28/06 2x (last: Vidal Nuño, 7/13/14-5/31/15) 11x (last: Patrick Corbin, 7/8-8/19/16) ECISIONS Edgar Gonzalez, 6/5-8/24/04 Randy Johnson, 6/3-7/1/01 12x (last: Shelby Miller, 4/23/17-7/11/18) E GAMES 3x (last: Brandon Webb, 8/5-17/07) 11x (last: Brandon Webb,	39 25 24 23 22 SAVES 43 28 22 19 16 CONSECU ERRORLES 272 225 200 187 177	Randy Johnson, 5/12-23/04 Jake Barrett, 8/31-9/18/16 Doug Davis, 7/23-29/08 Zac Gallen, 6/15-21/22 Curt Schilling, 5/21-26/01 Miguel Batista, 6/25-71/06 Luke Weaver, 4/6-11/21 Willie Banks, 7/14-29/98 Dan Haren, 6/24-30/09 Brad Ziegler, 5/29/15-6/20/16 JJ. Putz, 7/27/11-4/12/12 Gregg Olson, 6/13-9/22/98 JJ. Putz, 5/26-8/31/12 JJ. Putz, 4/1-5/29/11 TIVE - INDIVIDUAL FIELDING S GAMES, PITCHER Andrew Chafin, 8/14/15-9/13/19 Greg Swindell, 4/5/99-9/23/02 Josh Collmenter, 4/17/11-7/25/16 Randall Delgado, 8/26/14-9/28/18 José Valverde, 5/29/04-9/28/07
	21 19 6AMES V 8 7 CONSECL 7 GAMES V 4 GAMES V 12 11 10 9 GAMES F 40 35 33 33	Tony Womack, 5/2-20/00 Danny Bautista, 4/7-30/04 Matt Williams, 5/26-6/18/99 WITH TWO OR MORE HITS Ketel Marte, 6/15-25/19 Luis Gonzalez, 6/6-3/30/1 JTIVE AT-BATS WITH A HIT 6x (last: Paul Goldschmidt, 4/25-26/17) WITH A HOME RUN 6x (last: Eduardo Escobar, 4/8-11/21) WITH A RBI 2x (last: Paul Goldschmidt, 6/1-8/13) 5x (last: Eduardo Escobar, 5/21-28/19) WITH A RUN SCORED Ketel Marte, 6/4-20/23 2x (last: Jay Bell, 9/19/99-4/4/00) Craig Counsell, 6/6-18/05 7x (last: J.D. Martínez, 8/26-9/5/17) REACHINE BASE SAFELY Jay Bell, 6/27-8/17/98 Luis Gonzalez, 4/5-5/18/99 Orlando Hudson, 4/2-5/6/07 Paul Goldschmidt, 6/7-7/1/12/14	8 7 6 5 WINNING 3 WINNING 7 5 LOSSES 11 8 7 LOSING D 7 6 5 COMPLET 3	LIEVER Juan Cruz, 6/23/07-9/26/08 4x (last: Brad Ziegler, 5/27-8/31/13) 2x (last: Mike Koplove, 8/23/02-6/15/03 5x (last: Andrew Chafin, 4/28-7/3/15) DECISIONS, RELIEVER 2x (last: Tony Peña, 7/25-30/06) DECISIONS, ROOKIE Stephen Randolph, 6/7-8/13/03 2x (last: Chase Anderson, 5/11-6/8/14) Edgar Gonzalez, 6/5/04-6/28/06 2x (last: Vidal Nuño, 7/13/14-5/31/15) 11x (last: Patrick Corbin, 7/8-8/19/16) EDISIONS Edgar Gonzalez, 6/5-8/24/04 Randy Johnson, 6/3-7/1/01 12x (last: Shelby Miller, 4/23/17-7/11/18) EG GAMES 3x (last: Brandon Webb, 8/5-17/07)	39 25 24 23 22 SAVES 43 28 22 19 16 CONSECU ERRORLES 272 272 200 187 177 ERRORLES	Randy Johnson, 5/12-23/04 Jake Barrett, 8/13-9/18/16 Doug Davis, 7/23-29/08 Zac Gallen, 6/15-21/22 Curt Schilling, 5/21-26/01 Miguel Batista, 6/25-7/1/06 Luke Weaver, 4/6-11/21 Willie Banks, 7/14-29/98 Dan Haren, 6/24-30/09 Brad Ziegler, 5/29/15-6/20/16 JJ. Putz, 7/27/11-4/12/12 Gregg Olson, 6/13-9/22/98 JJ. Putz, 5/26-8/31/12 JJ. Putz, 4/1-5/29/11 TIVE - INDIVIDUAL FIELDING IS GAMES, PITCHER Andrew Chafin, 8/14/15-9/13/19 Greg Swindell, 4/5/99-9/23/02 Josh Collmenter, 4/17/11-7/25/16 Randall Delgado, 8/26/14-9/28/18 José Walverde, 5/29/04-9/28/07 IS GAMES, CATCHER
	21 19 GAMES V 8 7 CONSECL 7 GAMES V 4 8 7 GAMES V 12 11 10 9 GAMES F 40 35 33	Tony Womack, 5/2-20/00 Danny Bautista, 4/7-30/04 Matt Williams, 5/26-6/18/99 WITH TWO OR MORE HITS Ketel Marte, 6/15-25/19 Luis Gonzalez, 6/6-13/01 JTIVE AT-BATS WITH A HIT 6x (last: Paul Goldschmidt, 4/25-26/17) WITH A HOME RUN 6x (last: Eduardo Escobar, 4/8-11/21) WITH A RBI 2x (last: Paul Goldschmidt, 6/1-8/13) 5x (last: Eduardo Escobar, 5/21-28/19) WITH A RUN SCORED Ketel Marte, 6/4-20/23 2x (last: Jay Bell, 9/19/99-4/4/00) Craig Counsell, 6/6-18/05 7x (last: J.D. Martínez, 8/26-9/5/17) REACHING BASE SAFELY Jay Bell, 6/27-8/17/98 Luis Gonzalez, 4/5-5/18/99 Orlando Hudson, 4/2-5/6/07 Paul Goldschmidt, 6/7-7/12/14 3x (last: Paul Goldschmidt,	8 7 6 5 WINNING 3 WINNING 7 5 LOSSES 11 8 7 LOSING D 7 6 5 COMPLET 3	LIEVER Juan Cruz, 6/23/07-9/26/08 4x (last: Brad Ziegler, 5/27-8/31/13) 2x (last: Mike Koplove, 8/23/02-6/15/03 5x (last: Andrew Chafin, 4/28-7/3/15) DECISIONS, RELIEVER 2x (last: Tony Peña, 7/25-30/06) DECISIONS, ROOKIE Stephen Randolph, 6/7-8/13/03 2x (last: Chase Anderson, 5/11-6/8/14) Edgar Gonzalez, 6/5/04-6/28/06 2x (last: Vidal Nuño, 7/13/14-5/31/15) 11x (last: Patrick Corbin, 7/8-8/19/16) ECISIONS Edgar Gonzalez, 6/5-8/24/04 Randy Johnson, 6/3-7/1/01 12x (last: Shelby Miller, 4/23/17-7/11/18) E GAMES 3x (last: Brandon Webb, 8/5-17/07) 11x (last: Brandon Webb,	39 25 24 23 22 SAVES 43 22 19 16 CONSECU ERRORLES 272 225 200 187 177 ERRORLES 240	Randy Johnson, 5/12-23/04 Jake Barrett, 8/31-9/18/16 Doug Davis, 7/23-29/08 Zac Gallen, 6/15-21/22 Curt Schilling, 5/21-26/01 Miguel Batista, 6/25-71//06 Luke Weaver, 4/6-11/21 Willie Banks, 7/14-29/98 Dan Haren, 6/24-30/09 Brad Ziegler, 5/29/15-6/20/16 JJ, Putz, 7/27/11-4/12/12 Gregg Olson, 6/13-9/22/98 JJ. Putz, 5/26-8/31/12 JJ. Putz, 4/1-5/29/11 TiVE - INDIVIDUAL FIELDING IS GAMES, PITCHER Andrew Chafin, 8/14/15-9/13/19 Greg Swindell, 4/5/99-9/23/02 Josh Collmenter, 4/17/11-7/25/16 Randall Delgado, 8/26/14-9/28/18 José Valverde, 5/29/04-9/28/07 IS GAMES, CATCHER Chris Snyder, 8/22/07-6/5/10
	21 19 6AMES V 8 7 CONSECL 7 GAMES V 4 GAMES V 12 11 10 9 GAMES F 40 35 33 33	Tony Womack, 5/2-20/00 Danny Bautista, 4/7-30/04 Matt Williams, 5/26-6/18/99 WITH TWO OR MORE HITS Ketel Marte, 6/15-25/19 Luis Gonzalez, 6/6-3/30/1 JTIVE AT-BATS WITH A HIT 6x (last: Paul Goldschmidt, 4/25-26/17) WITH A HOME RUN 6x (last: Eduardo Escobar, 4/8-11/21) WITH A RBI 2x (last: Paul Goldschmidt, 6/1-8/13) 5x (last: Eduardo Escobar, 5/21-28/19) WITH A RUN SCORED Ketel Marte, 6/4-20/23 2x (last: Jay Bell, 9/19/99-4/4/00) Craig Counsell, 6/6-18/05 7x (last: J.D. Martínez, 8/26-9/5/17) REACHINE BASE SAFELY Jay Bell, 6/27-8/17/98 Luis Gonzalez, 4/5-5/18/99 Orlando Hudson, 4/2-5/6/07 Paul Goldschmidt, 6/7-7/1/12/14	8 7 6 5 WINNING 3 WINNING 7 5 LOSSES 11 8 7 LOSING D 7 6 5 COMPLET 3	LIEVER Juan Cruz, 6/23/07-9/26/08 4x (last: Brad Ziegler, 5/27-8/31/13) 2x (last: Mike Koplove, 8/23/02-6/15/03 5x (last: Andrew Chafin, 4/28-7/3/15) DECISIONS, RELIEVER 2x (last: Tony Peña, 7/25-30/06) DECISIONS, ROOKIE Stephen Randolph, 6/7-8/13/03 2x (last: Chase Anderson, 5/11-6/8/14) Edgar Gonzalez, 6/5/04-6/28/06 2x (last: Vidal Nuño, 7/13/14-5/31/15) 11x (last: Patrick Corbin, 7/8-8/19/16) ECISIONS Edgar Gonzalez, 6/5-8/24/04 Randy Johnson, 6/3-7/1/01 12x (last: Shelby Miller, 4/23/17-7/11/18) E GAMES 3x (last: Brandon Webb, 8/5-17/07) 11x (last: Brandon Webb,	39 25 24 23 22 SAVES 43 28 22 19 16 CONSECU ERRORLES 272 225 200 187 177 ERRORLES 240 146	Randy Johnson, 5/12-23/04 Jake Barrett, 8/31-9/18/16 Doug Davis, 7/23-29/08 Zac Gallen, 6/15-21/22 Curt Schilling, 5/21-26/01 Miguel Batista, 6/25-71/106 Luke Weaver, 4/6-11/21 Willie Banks, 7/14-29/98 Dan Haren, 6/24-30/09 Brad Ziegler, 5/29/15-6/20/16 JJ, Putz, 7/27/11-4/12/12 Gregg Olson, 6/13-9/22/98 JJ, Putz, 5/26-8/31/12 JJ, Putz, 4/1-5/29/11 TIVE - INDIVIDUAL FIELDING SC GAMES, PITCHER Andrew Chafin, 8/14/15-9/13/19 Greg Swindell, 4/5/99-9/23/02 Josh Collmenter, 4/17/11-7/25/16 Randall Delgado, 8/26/14-9/28/18 José Valverde, 5/29/04-9/28/07 SC GAMES, CATCHER Chris Snyder, 8/22/07-6/5/10 Rod Barajas, 4/13/02-9/27/03
	21 19 6AMES V 8 7 CONSECL 7 GAMES V 4 GAMES V 12 11 10 9 GAMES F 40 35 33 33	Tony Womack, 5/2-20/00 Danny Bautista, 4/7-30/04 Matt Williams, 5/26-6/18/99 WITH TWO OR MORE HITS Ketel Marte, 6/15-25/19 Luis Gonzalez, 6/6-13/01 JTIVE AT-BATS WITH A HIT 6x (last: Paul Goldschmidt, 4/25-26/17) WITH A HOME RUN 6x (last: Eduardo Escobar, 4/8-11/21) WITH A RBI 2x (last: Paul Goldschmidt, 6/1-8/13) 5x (last: Eduardo Escobar, 5/21-28/19) WITH A RUN SCORED Ketel Marte, 6/4-20/23 2x (last: Jay Bell, 9/19/99-4/4/00) Craig Counsell, 6/6-18/05 7x (last: J.D. Martínez, 8/26-9/5/17) REACHING BASE SAFELY Jay Bell, 6/27-8/17/98 Luis Gonzalez, 4/5-5/18/99 Orlando Hudson, 4/2-5/6/07 Paul Goldschmidt, 6/7-7/12/14 3x (last: Paul Goldschmidt,	8 7 6 5 WINNING 3 WINNING 7 5 LOSSES 11 8 7 LOSING D 7 6 5 COMPLET 3	LIEVER Juan Cruz, 6/23/07-9/26/08 4x (last: Brad Ziegler, 5/27-8/31/13) 2x (last: Mike Koplove, 8/23/02-6/15/03 5x (last: Andrew Chafin, 4/28-7/3/15) DECISIONS, RELIEVER 2x (last: Tony Peña, 7/25-30/06) DECISIONS, ROOKIE Stephen Randolph, 6/7-8/13/03 2x (last: Chase Anderson, 5/11-6/8/14) Edgar Gonzalez, 6/5/04-6/28/06 2x (last: Vidal Nuño, 7/13/14-5/31/15) 11x (last: Patrick Corbin, 7/8-8/19/16) ECISIONS Edgar Gonzalez, 6/5-8/24/04 Randy Johnson, 6/3-7/1/01 12x (last: Shelby Miller, 4/23/17-7/11/18) E GAMES 3x (last: Brandon Webb, 8/5-17/07) 11x (last: Brandon Webb,	39 25 24 23 22 SAVES 43 28 22 19 16 CONSECU ERRORLES 272 225 200 187 177 ERRORLES 240 146 146	Randy Johnson, 5/12-23/04 Jake Barrett, 8/31-9/18/16 Doug Davis, 7/23-29/08 Zac Gallen, 6/15-21/22 Curt Schilling, 5/21-26/01 Miguel Batista, 6/25-71/06 Luke Weaver, 4/6-11/21 Willie Banks, 7/14-29/98 Dan Haren, 6/24-30/09 Brad Ziegler, 5/29/15-6/20/16 JJ. Putz, 7/27/11-4/12/12 Gregg Olson, 6/13-9/22/98 JJ. Putz, 5/26-8/31/12 JJ. Putz, 4/1-5/29/11 TIVE - INDIVIDUAL FIELDING S GAMES, PITCHER Andrew Chafin, 8/14/15-9/13/19 Greg Svindell, 4/5/99-9/23/02 Josh Collmenter, 4/17/11-7/25/16 Randall Delgado, 8/26/14-9/28/18 José Valverde, 5/29/04-9/28/07 S GAMES, CATCHER Chris Snyder, 8/22/07-6/5/10 Rod Barajas, 4/13/02-9/27/03 Carson Kelly, 9/23/21-8/12/23
	21 19 6AMES V 8 7 CONSECL 7 GAMES V 4 GAMES V 12 11 10 9 GAMES F 40 35 33 33	Tony Womack, 5/2-20/00 Danny Bautista, 4/7-30/04 Matt Williams, 5/26-6/18/99 WITH TWO OR MORE HITS Ketel Marte, 6/15-25/19 Luis Gonzalez, 6/6-13/01 JTIVE AT-BATS WITH A HIT 6x (last: Paul Goldschmidt, 4/25-26/17) WITH A HOME RUN 6x (last: Eduardo Escobar, 4/8-11/21) WITH A RBI 2x (last: Paul Goldschmidt, 6/1-8/13) 5x (last: Eduardo Escobar, 5/21-28/19) WITH A RUN SCORED Ketel Marte, 6/4-20/23 2x (last: Jay Bell, 9/19/99-4/4/00) Craig Counsell, 6/6-18/05 7x (last: J.D. Martínez, 8/26-9/5/17) REACHING BASE SAFELY Jay Bell, 6/27-8/17/98 Luis Gonzalez, 4/5-5/18/99 Orlando Hudson, 4/2-5/6/07 Paul Goldschmidt, 6/7-7/12/14 3x (last: Paul Goldschmidt,	8 7 6 5 WINNING 3 WINNING 7 5 LOSSES 11 8 7 LOSING D 7 6 5 COMPLET 3	LIEVER Juan Cruz, 6/23/07-9/26/08 4x (last: Brad Ziegler, 5/27-8/31/13) 2x (last: Mike Koplove, 8/23/02-6/15/03 5x (last: Andrew Chafin, 4/28-7/3/15) DECISIONS, RELIEVER 2x (last: Tony Peña, 7/25-30/06) DECISIONS, ROOKIE Stephen Randolph, 6/7-8/13/03 2x (last: Chase Anderson, 5/11-6/8/14) Edgar Gonzalez, 6/5/04-6/28/06 2x (last: Vidal Nuño, 7/13/14-5/31/15) 11x (last: Patrick Corbin, 7/8-8/19/16) ECISIONS Edgar Gonzalez, 6/5-8/24/04 Randy Johnson, 6/3-7/1/01 12x (last: Shelby Miller, 4/23/17-7/11/18) E GAMES 3x (last: Brandon Webb, 8/5-17/07) 11x (last: Brandon Webb,	39 25 24 23 22 SAVES 43 28 22 19 16 CONSECU ERRORLES 272 225 200 187 177 ERRORLES 240 146 140 98	Randy Johnson, 5/12-23/04 Jake Barrett, 8/31-9/18/16 Doug Davis, 7/23-29/08 Zac Gallen, 6/15-21/22 Curt Schilling, 5/21-26/01 Miguel Batista, 6/25-71//06 Luke Weaver, 4/6-11/21 Willie Banks, 7/14-29/98 Dan Haren, 6/24-30/09 Brad Ziegler, 5/29/15-6/20/16 JJ, Putz, 7/27/11-4/12/12 Gregg Olson, 6/13-9/22/98 JJ, Putz, 5/26-8/31/12 JJ, Putz, 4/1-5/29/11 TiVE - INDIVIDUAL FIELDING IS GAMES, PITCHER Andrew Chafin, 8/14/15-9/13/19 Greg Swindell, 4/5/99-9/23/02 Josh Collmenter, 4/17/11-7/25/16 Randall Delgado, 8/26/14-9/28/18 José Valverde, 5/29/04-9/28/07 IS GAMES, CATCHER Chris Snyder, 8/22/07-6/5/10 Rod Barajas, 4/13/02-9/27/03 Carson Kelly, 9/23/21-8/12/23 Damian Miller, 9/2/01-8/28/02
	21 19 6AMES V 8 7 CONSECL 7 GAMES V 4 GAMES V 12 11 10 9 GAMES F 40 35 33 33	Tony Womack, 5/2-20/00 Danny Bautista, 4/7-30/04 Matt Williams, 5/26-6/18/99 WITH TWO OR MORE HITS Ketel Marte, 6/15-25/19 Luis Gonzalez, 6/6-13/01 JTIVE AT-BATS WITH A HIT 6x (last: Paul Goldschmidt, 4/25-26/17) WITH A HOME RUN 6x (last: Eduardo Escobar, 4/8-11/21) WITH A RBI 2x (last: Paul Goldschmidt, 6/1-8/13) 5x (last: Eduardo Escobar, 5/21-28/19) WITH A RUN SCORED Ketel Marte, 6/4-20/23 2x (last: Jay Bell, 9/19/99-4/4/00) Craig Counsell, 6/6-18/05 7x (last: J.D. Martínez, 8/26-9/5/17) REACHING BASE SAFELY Jay Bell, 6/27-8/17/98 Luis Gonzalez, 4/5-5/18/99 Orlando Hudson, 4/2-5/6/07 Paul Goldschmidt, 6/7-7/12/14 3x (last: Paul Goldschmidt,	8 7 6 5 WINNING 3 WINNING 7 5 LOSSES 11 8 7 LOSING D 7 6 5 COMPLET 3	LIEVER Juan Cruz, 6/23/07-9/26/08 4x (last: Brad Ziegler, 5/27-8/31/13) 2x (last: Mike Koplove, 8/23/02-6/15/03 5x (last: Andrew Chafin, 4/28-7/3/15) DECISIONS, RELIEVER 2x (last: Tony Peña, 7/25-30/06) DECISIONS, ROOKIE Stephen Randolph, 6/7-8/13/03 2x (last: Chase Anderson, 5/11-6/8/14) Edgar Gonzalez, 6/5/04-6/28/06 2x (last: Vidal Nuño, 7/13/14-5/31/15) 11x (last: Patrick Corbin, 7/8-8/19/16) ECISIONS Edgar Gonzalez, 6/5-8/24/04 Randy Johnson, 6/3-7/1/01 12x (last: Shelby Miller, 4/23/17-7/11/18) E GAMES 3x (last: Brandon Webb, 8/5-17/07) 11x (last: Brandon Webb,	39 25 24 23 22 SAVES 43 22 19 16 CONSECU ERRORLES 272 225 200 187 177 ERRORLES 240 146 140 98 94	Randy Johnson, 5/12-23/04 Jake Barrett, 8/31-9/18/16 Doug Davis, 7/23-29/08 Zac Gallen, 6/15-21/22 Curt Schilling, 5/21-26/01 Miguel Batista, 6/25-71/106 Luke Weaver, 4/6-11/21 Willie Banks, 7/14-29/98 Dan Haren, 6/24-30/09 Brad Ziegler, 5/29/15-6/20/16 JJ. Putz, 7/27/11-4/12/12 Gregg Olson, 6/13-9/22/98 JJ. Putz, 5/26-8/31/12 JJ. Putz, 4/1-5/29/11 TIVE - INDIVIDUAL FIELDING SC GAMES, PITCHER Andrew Chafin, 8/14/15-9/13/19 Greg Swindell, 4/5/99-9/23/02 Josh Collmenter, 4/17/11-7/25/16 Randall Delgado, 8/26/14-9/28/18 José Valverde, 5/29/04-9/28/07 SC GAMES, CATCHER Chris Snyder, 8/22/07-6/5/10 Rod Barajas, 4/13/02-9/27/03 Carson Kelly, 9/23/21-8/12/23 Damian Miller, 9/2/01-8/28/02 Alex Avila, 4/14/18-8/25/19
	21 19 6AMES V 8 7 CONSECL 7 GAMES V 4 GAMES V 12 11 10 9 GAMES F 40 35 33 33	Tony Womack, 5/2-20/00 Danny Bautista, 4/7-30/04 Matt Williams, 5/26-6/18/99 WITH TWO OR MORE HITS Ketel Marte, 6/15-25/19 Luis Gonzalez, 6/6-13/01 JTIVE AT-BATS WITH A HIT 6x (last: Paul Goldschmidt, 4/25-26/17) WITH A HOME RUN 6x (last: Eduardo Escobar, 4/8-11/21) WITH A RBI 2x (last: Paul Goldschmidt, 6/1-8/13) 5x (last: Eduardo Escobar, 5/21-28/19) WITH A RUN SCORED Ketel Marte, 6/4-20/23 2x (last: Jay Bell, 9/19/99-4/4/00) Craig Counsell, 6/6-18/05 7x (last: J.D. Martínez, 8/26-9/5/17) REACHING BASE SAFELY Jay Bell, 6/27-8/17/98 Luis Gonzalez, 4/5-5/18/99 Orlando Hudson, 4/2-5/6/07 Paul Goldschmidt, 6/7-7/12/14 3x (last: Paul Goldschmidt,	8 7 6 5 WINNING 3 WINNING 7 5 LOSSES 11 8 7 LOSING D 7 6 5 COMPLET 3	LIEVER Juan Cruz, 6/23/07-9/26/08 4x (last: Brad Ziegler, 5/27-8/31/13) 2x (last: Mike Koplove, 8/23/02-6/15/03 5x (last: Andrew Chafin, 4/28-7/3/15) DECISIONS, RELIEVER 2x (last: Tony Peña, 7/25-30/06) DECISIONS, ROOKIE Stephen Randolph, 6/7-8/13/03 2x (last: Chase Anderson, 5/11-6/8/14) Edgar Gonzalez, 6/5/04-6/28/06 2x (last: Vidal Nuño, 7/13/14-5/31/15) 11x (last: Patrick Corbin, 7/8-8/19/16) ECISIONS Edgar Gonzalez, 6/5-8/24/04 Randy Johnson, 6/3-7/1/01 12x (last: Shelby Miller, 4/23/17-7/11/18) E GAMES 3x (last: Brandon Webb, 8/5-17/07) 11x (last: Brandon Webb,	39 25 24 23 22 SAVES 43 28 22 19 16 CONSECU ERRORLES 272 225 200 187 177 ERRORLES 240 146 140 98	Randy Johnson, 5/12-23/04 Jake Barrett, 8/31-9/18/16 Doug Davis, 7/23-29/08 Zac Gallen, 6/15-21/22 Curt Schilling, 5/21-26/01 Miguel Batista, 6/25-71//06 Luke Weaver, 4/6-11/21 Willie Banks, 7/14-29/98 Dan Haren, 6/24-30/09 Brad Ziegler, 5/29/15-6/20/16 JJ, Putz, 7/27/11-4/12/12 Gregg Olson, 6/13-9/22/98 JJ, Putz, 5/26-8/31/12 JJ, Putz, 4/1-5/29/11 TiVE - INDIVIDUAL FIELDING IS GAMES, PITCHER Andrew Chafin, 8/14/15-9/13/19 Greg Swindell, 4/5/99-9/23/02 Josh Collmenter, 4/17/11-7/25/16 Randall Delgado, 8/26/14-9/28/18 José Valverde, 5/29/04-9/28/07 IS GAMES, CATCHER Chris Snyder, 8/22/07-6/5/10 Rod Barajas, 4/13/02-9/27/03 Carson Kelly, 9/23/21-8/12/23 Damian Miller, 9/2/01-8/28/02

ERRORLESS GAMES, FIRST BASE

- Paul Goldschmidt, 6/6/17-4/4/18 Paul Goldschmidt, 4/25-7/26/16
- Christian Walker, 10/4/22-6/28/23 Paul Goldschmidt, 7/6/14-5/31/15 76 70
- Travis Lee, 6/6/99-6/12/00 65 Christian Walker, 7/1/23-9/15/23

Paul Goldschmidt, 8/29/12-5/9/13 63

ERRORLESS GAMES, SECOND BASE

79

- 120 Augie Ojeda, 6/15/07-8/12/10 86 Craig Counsell, 6/26/01-5/5/05 72 Chris Owings, 5/1-8/16/15;
- Ketel Marte, 3/29-8/21/19 Ketel Marte, 6/11/22-5/2/23
- 66 61 Aaron Hill, 7/1-9/8/12

ERRORLESS GAMES, THIRD BASE

- Craig Counsell, 7/11/02-8/17/03; Eduardo Escobar, 5/9-6/29/19 43 Emmanuel Rivera, 8/3/22-6/2/23
- Emmanuel Rivera, 6/14-9/24/23 42 Augie Ojeda, 6/19/07-5/19/09 Chad Tracy, 9/25/04-5/13/06
 - Matt Williams, 8/20/98-4/12/99 41 Jake Lamb, 8/17/14-6/14/15 Matt Williams, 7/4/99-8/21/99 ERRORLESS GAMES, SHORTSTOP

- 68 Geraldo Perdomo, 9/19/22-6/25/23
- 53 44 Nick Ahmed, 4/21-6/24/18
- Stephen Drew, 5/2-6/23/10 43 John McDonald, 9/6/11-8/25/12
- Geraldo Perdomo, 6/26-8/13/22 37 Didi Gregorius, 7/7-9/5/14

ERRORLESS GAMES, OUTFIELDER

125

204 Luis Gonzalez, 9/6/00-4/19/02 165 Shawn Green, 4/4/05-4/16/06 Luis Gonzalez, 9/13/05-9/2/06 141 130 Eric Byrnes, 5/14/06-4/20/07

David Peralta, 8/13/14-8/23/15 Steve Finley, 5/27/01-5/16/02





142

POSTSEASON TEAM RECORDS

ALL SERIES INDIVIDUAL BATTING SERIES RECORDS MOST RUNS, SERIES Reggie Sanders, 2001 WS MOST RUNS, GAME 6x (last: Tommy Pham, 2023 DS GM 1) MOST HITS, SERIES Ketel Marte, 2023 CS MOST HITS, GAME 4x (last: Tommy Pham, 2023 DS GM 1 & WS GM 2) MOST DOUBLES, SERIES Ketel Marte, 2023 CS MOST DOUBLES, GAME 4x (last: Tommy Pham, 2023 WS GM 2)

MOST TRIPLES, SERIES Ketel Marte, 2017 WC

MOST TRIPLES, GAME Ketel Marte, 2017 WC

MOST HOME RUNS, SERIES Chris Young, 2011 DS MOST HOME RUNS, GAME Chris Young, GM 4, 2011 (DS)

MOST RBI, SERIES 2x (last: Danny Bautista & Matt Williams, 2001 WS)

MOST RBI. GAME 3x (last: Paul Goldschmidt, GM 3, 2011 DS)

MOST EXTRA-BASE HITS, SERIES Ketel Marte, 2023 CS MOST EXTRA-BASE HITS, GAME

13x (last: Tommy Pham, 2023 WS GM 2)

TEAM BATTING SERIES RECORDS RUNS. SERIES

2001 WS vs. NYY RUNS, GAME 15 2001 WS GM 6 vs. NYY

HITS, SERIES 2001 WS vs. NYY

HITS, GAME 2001 WS GM 6 vs. NYY DOUBLES, SERIES 2001 WS vs. NYY

DOUBLES, GAME 2001 WS GM 6 vs. NYY TRIPLES. SERIES

2017 WC vs. COL TRIPLES, GAME

2017 WC vs. COL HOME RUNS, SERIES 2011 DS vs. MIL

HOME RUNS, GAME 4x (last: 2023 DS vs. LAD)

36 2001 WS vs NYY

RBI, GAME 2001 WS GM 6 vs. NYY STOLEN BASES, SERIES

2023 CS vs. PHI STOLEN BASES, GAME

4x (last: 2023 WS GM 1 vs. TEX)

INDIVIDUAL PITCHING SERIES RECORDS

GAMES WON, SERIES Randy Johnson, 2001 WS

GAMES LOST, SÉRIES Zac Gallen, 2023 CS

SAVES, SERIES 5x (last: Paul Sewald, 2023 CS) GAMES. SERIES

Andrew Saalfrank, 2023 CS GAMES STARTED, SERIES Curt Schilling, 2001 WS

COMPLETE GAMES, SERIES Curt Schilling, 2001 DS

INNINGS PITCHED, GAME 5x (last: Randy Johnson, 2001 WS) INNINGS PITCHED, SERIES Curt Schilling, 2001 WS

STRIKEOUTS, GAME Curt Schilling, 2001 CS GM 3

STRIKEOUTS, SERIES Curt Schilling, 2001 WS **TEAM PITCHING SERIES RECORDS** FEWEST HITS ALLOWED, GAME 6x (last: 2023 CS GM 3 vs. PHI) FEWEST HITS ALLOWED, SERIES (OF 2+ GAMES) 2023 DS vs. LAD MOST HITS ALLOWED, GAME

MOST HITS ALLOWED, SERIES 2023 CS vs. PHI 51 MOST RUNS ALLOWED, INNING

2002 DS GM 1 vs. STL

14

3x (last: 4th inn., 2007 CS GM 4 @ COL) MOST RUNS ALLOWED, 9 INNINGS 2002 DS vs. STL

MOST RUNS ALLOWED, EXTRA INNINGS 2023 WS GM 1 vs. TEX (11 inn.)

MOST RUNS ALLOWED, SERIES 2023 CS vs. PHI

FEWEST RUNS ALLOWED, GAME 3x (last: GM 2 vs. NYY. 2001 WS) FEWEST RUNS ALLOWED, SERIES

2x (last: 2023 DS vs. LAD) MOST HOME RUNS ALLOWED, GAME 7x (last: GM 4 vs. TEX, 2023 WS)

MOST HOME RUNS ALLOWED, SERIES 2023 CS vs. PHI MOST STRIKEOUTS, 9 INNINGS

13 2x (last: 2023 CS GM 3 vs. PHI) MOST STRIKEOUTS, EXTRA INNINGS 2001 WS GM 4 vs. NYY (10 inn.) MOST STRIKEOUTS, SERIES 2001 WS vs. NYY

DIVISION SERIES

INDIVIDUAL BATTING RECORDS MOST GAMES PLAYED, CAREER

3x (Steve Finley, Matt Williams, Tony Womack)

MOST GAMES PLAYED, SERIES 14x (last: 8 players, 2011) MOST AT-BATS, CAREER

Tony Womack MOST AT-BATS. SERIES Willie Bloomquist, 2011

MOST AT-BATS, 9 INNINGS 24x (last: Ketel Marte & Tommy Pham, 2023 GM 2)

MOST AT-BATS, EXTRA INNINGS 3x (last: Paul Goldschmidt & Willie

Bloomquist, 2011 GM 5) MOST RUNS, CAREER Chris Young

MOST RUNS, SERIES Chris Young, 2011 MOST RUNS, GAME

3x (last: Tommy Pham, 2023 GM 1) MOST HITS, CAREER

Steve Finley MOST HITS, SERIES Steve Finley, 2001

MOST HITS, GAME 5x (last: J.D. Martínez, GM 1, 2017) MOST DOUBLES, CAREER

Steve Finley, Miguel Montero & Matt Williams

MOST DOUBLES, SERIES Miguel Montero, 2011 MOST DOUBLES, GAME

many (last: Lourdes Gurriel Jr., Evan Longoria, Ketel Marte, Christian

Walker, 2023 GM 1) MOST TRIPLES, CAREER

Stephen Drew, Eric Byrnes & Tony Womack

MOST TRIPLES, SERIES 3x (last: Stephen Drew &

Eric Byrnes, 2007) MOST TRIPLES, GAME

3x (last: Stephen Drew & Eric Byrnes, 2007 GM 3)
MOST HOME RUNS, CAREER

Chris Young MOST HOME RUNS, SERIES Chris Young, 2011 MOST HOME RUNS, GAME

Chris Young, 2011 GM 4 MOST RBI, CAREER

Paul Goldschmidt, Steve Finley & 8 Chris Young

MOST RBI, SERIES Paul Goldschmidt & Ryan Roberts, 2011

MOST RBI, GAME 2x (last: Paul Goldschmidt,

2011 GM 3)

MOST EXTRA-BASE HITS, CAREER Chris Young

MOST EXTRA-BASE HITS, SERIES 2x (last Chris Young, 2011)

MOST EXTRA-BASE HITS, GAME 4x (last: Chris Young, 2011 GM 4)

MOST STOLEN BASES, CAREER Willie Bloomquist & Chris Young MOST STOLEN BASES, SERIES

Willie Bloomquist, 2011 MOST STOLEN BASES, GAME

17x (last: Corbin Carroll, 2023 GM 3)

TEAM BATTING RECORDS RUNS, GAME

2023 GM 1 @ LAD 11 RUNS, INNING

2023, 1st inning, GM 1 @ LAD **RUNS, SERIES** 25 2011 vs. MIL

HITS, GAME 13 2x (last: 2023 GM 1 @ LAD)

HITS, SERIES 2011 vs. MIL

DOUBLES, GAME 2023 GM 1 @ LAD

DOUBLES, SERIES 1999 vs. NYM TRIPLES, GAME

2007, GM 2 vs. CHC TRIPLES, SERIES 2007 vs. CHC HOME RUNS, GAME

4x (last: 2023, GM 3 vs. LAD) HOME RUNS, SERIES

10 2011 vs. MIL RBI, GAME 2023, GM 1 @ LAD

RBI, SERIES 2011 vs. MIL

STOLEN BASES, GAME 2023 GM 2 @ LAD STOLEN BASES, SERIES

2011 vs. MIL INDIVIDUAL PITCHING RECORDS

MOST GAMES WON, CAREER

Curt Schilling MOST GAMES WON, SERIES

Curt Schilling, 2001 MOST GAMES LOST, CAREER

Randy Johnson MOST GAMES LOST, SERIES

many players MOST SAVES. CAREER Paul Sewald

MOST SAVES, SERIES Paul Sewald, 2023 MOST GAMES, CAREER

Greg Swindell MOST GAMES, SERIES

David Hernandez & Bryan Shaw, 2011 MOST GAMES STARTED, CAREER

Curt Schilling & Randy Johnson MOST GAMES STARTED, SERIES

2x (last: lan Kennedy, 2011) MOST COMPLETE GAMES, CAREER

Curt Schilling MOST COMPLETE GAMES, SERIES

Curt Schilling, vs. STL, 2001 MOST INNINGS PITCHED, CAREER 25.0 Curt Schilling

MOST INNINGS PITCHED, SERIES 18.0 Curt Schilling, vs. STL, 2001 MOST INNINGS PITCHED, GAME

90 2x (last: Curt Schilling, GM 5, 2001) INDIVIDUAL PITCHING RECORDS (CONT.) MOST DOUBLES, CAREER MOST STRIKEOUTS, CAREER Ketel Marte Curt Schilling MOST DOUBLES, SERIES MOST STRIKEOUTS, SERIES Ketel Marte, 2023 18 Curt Schilling, 2001 MOST DOUBLES, GAME MOST STRIKEOUTS, GAME 2x (last: Ketel Marte, 2023 GM 3) Randy Johnson, GM 1, 1999 MOST TRIPLES, CAREER Justin Unton and Ketel Marte **TEAM PITCHING RECORDS** MOST TRIPLES, SERIES FEWEST HITS ALLOWED, GAME Justin Upton, 2007; Ketel Marte, 2023 2x (last: 2011, GM 3, vs. MIL) MOST TRIPLES, GAME FEWEST HITS ALLOWED, SERIES 2x (last: Ketel Marte, 2023 GM 6) 2023 vs. LAD MOST HOME RUNS, CAREER MOST HITS ALLOWED, 9 INNINGS Alek Thomas 2002, GM 1, vs. STL MOST HOME RUNS, SERIES MOST HITS ALLOWED, EXTRA INNINGS Alek Thomas, 2023 MOST HOME RUNS, GAME 1999, GM 4 @ NYM MOST HITS ALLOWED, SERIES 9x (last: Lourdes Gurriel & Tommy Pham, 2023 GM 6) 2011 vs. MIL FEWEST RUNS ALLOWED. GAME MOST RBI. CAREER 2001 GM 1 vs. STL Steve Finley FEWEST RUNS ALLOWED, SERIES MOST RBI, SERIES 2x (last: 2023 vs. LAD) Steve Finley, 2001 MOST RUNS ALLOWED, INNING MOST RBI, GAME 2x (last: 2002, GM 1 vs. STL) Craig Counsell, GM 4, 2001 MOST RUNS ALLOWED, GAME MOST EXTRA-BASE HITS, CAREER 2002, GM 1 vs. STL Ketel Marte MOST RUNS ALLOWED, SERIES MOST EXTRA-BASE HITS, SERIES 2011 vs MII Ketel Marte 2023 MOST HOME RUNS ALLOWED, GAME MOST EXTRA-BASE HITS, GAME 1999, GM 1 vs. NYM 4x (last: Ketel Marte, 2023 GM 3) MOST HOME RUNS ALLOWED, SERIES MOST STOLEN BASES, CAREER Lourdes Gurriel Jr., Christian Walker & 2001 vs. STL 2 MOST STRIKEOUTS, GAME Corbin Carroll 2007, GM 2 vs. CHC MOST STOLEN BASES, SERIES MOST STRIKEOUTS, EXTRA INNINGS Lourdes Gurriel Jr., Christian Walker & 2 2011 @ MIL (10 inn.) Corbin Carroll, 2023 MOST STRIKEOUTS, SERIES MOST STOLEN BASES, GAME 2001 vs. STL Corbin Carroll, 2023 GM 7 MISCELLANEOUS RECORDS TEAM BATTING RECORDS CONSECUTIVE WINS RUNS, GAME 2x (2023 vs. LAD, 2007 vs. CHC) 2001, GM 4 @ ATL CONSECUTIVE LOSSES RUNS. INNING 2001, 2x - 3rd and 9th inn., 2x (last: 2017 vs. LAD) SHUTOUTS GM 4@ ATL 2001, GM 1 vs. STL (1-0) **RUNS. SERIES EXTRA INNINGS** 2001 vs. ATL last: GM 5 @ MIL (2-3 in 10 inn.) HITS, GAME MOST ERRORS, GAME 12 2001, GM 4 @ ATL 1999, GM 3 @ NYM HITS, SERIES MOST ERRORS, SERIES 2023 vs. PHI 1999 vs. NYM DOUBLES, GAME FEWEST ERRORS, SERIES 2023, GM 3 vs. PHI 2x (2023 vs. LAD, 2011 vs. MIL) DOUBLES, SERIES 2023 vs. PHI LEAGUE CHAMPIONSHIP SERIES TRIPLES, GAME INDIVIDUAL BATTING RECORDS 2007, GM 4 @ COL & 2023, GM 6 @ PHI MOST GAMES PLAYED, CAREER TRIPLES, SERIES Lourdes Gurriel Jr., Evan 2007 vs. COL & 2023 vs. PHI Longoria, Ketel Marte, Christian HOME RUNS, GAME Walker, Gabriel Moreno, Geraldo 2023 GM 6 @ PHI Perdomo, Alek Thomas, Corbin HOME RUNS, SERIES Carroll 2023 vs. PHI MOST GAMES PLAYED, SERIES RBI. GAME 2001, GM 4 @ ATL Same as above 10 MOST AT-BATS, CAREER RBI, SERIES Ketel Marte 21 2001 vs. ATL & 2023 vs. PHI MOST AT-BATS, SERIES STOLEN BASES, GAME 2023, GM 6 & 7 @ PHI Ketel Marte, 2023 MOST AT-BATS, 9 INNINGS STOLEN BASES, SERIES Tony Womack, Craig Counsell, 2023 vs. PHI GM 4, 2001 MOST AT-BATS. EXTRA INNINGS INDIVIDUAL PITCHING RECORDS MOST GAMES WON, CAREER Eric Byrnes, Mark Reynolds, Augie Ojeda, GM 2, 2007 Randy Johnson MOST RUNS, CAREER MOST GAMES WON, SERIES Craig Counsell Randy Johnson, 2001 MOST GAMES LOST, CAREER

MOST GAMES STARTED, SERIES Randy Johnson, 2001; Merrill Kelly, Zac Gallen, Brandon Pfaadt, 2023 MOST COMPLETE GAMES, CAREER Randy Johnson & Curt Schilling MOST COMPLETE GAMES, SERIES 2x (Randy Johnson & Curt Schilling, 2001) MOST INNINGS PITCHED, CAREER 160 Randy Johnson MOST INNINGS PITCHED, SERIES 16.0 Randy Johnson, 2001 MOST INNINGS PITCHED, GAME 9 0 Randy Johnson, GM 1, 2001 MOST STRIKEOUTS, CAREER 19 Randy Johnson MOST STRIKEOUTS, SERIES 19 Randy Johnson, 2001 MOST STRIKEOUTS, GAME 12 Curt Schilling, GM 3, 2001 TEAM PITCHING RECORDS FEWEST HITS ALLOWED, GAME 2x (last: 2023, GM 3 vs. PHI) **FEWEST HITS, SERIES** 2007 vs. COL 30 MOST HITS ALLOWED, 9 INNINGS 2001, GM 4 @ ATL MOST HITS ALLOWED, EXTRA INNINGS 2007, GM 2 vs. COL MOST HITS ALLOWED, SERIES 2023 vs. PH FEWEST RUNS ALLOWED, GAME 2001, GM 1 vs. ATL n FEWEST RUNS ALLOWED, SERIES 2001 vs. ATL MOST RUNS ALLOWED, INNING 2007, GM 4, @ COL, 4th inn. MOST RUNS ALLOWED, GAME 10 2023, GM 2 @ PHI MOST RUNS ALLOWED, SERIES 30 2023 vs. PHI MOST HOME RUNS ALLOWED, GAME 4x (last: GM 5 vs. PHI) MOST HOME RUNS ALLOWED, SERIES 2023 vs. PHI 11 MOST STRIKEOUTS, GAME 13 2023, GM 3 vs. PHI MOST STRIKEOUTS, EXTRA INNINGS 2007, GM 2 vs. COL MOST STRIKEOUTS, SERIES 60 2023 vs. PHI MISCELLANEOUS RECORDS CONSECUTIVE WINS 2001 CONSECUTIVE LOSSES 2007 SHUTOUTS 2001, GM 1 vs. ATL **EXTRA INNINGS** 2007, GM 2 vs. COL MOST ERRORS GAME **ERRORS, SERIES** 2023 vs. PHI INDIVIDUAL BATTING RECORDS Tony Womack MOST GAMES PLAYED, SERIES Same as above

MOST GAMES, CAREER

MOST GAMES, SERIES

Andrew Saalfrank

MOST GAMES STARTED, CAREER

Andrew Saalfrank, 2023

Randy Johnson, Merrill Kelly,

Zac Gallen, Brandon Pfaadt

2023, GM 5 @ PHI)

WORLD SERIES

MOST GAMES PLAYED, CAREER

Luis Gonzalez, Matt Williams &

MOST AT-BATS, CAREER 32 Tony Womack

MOST AT-BATS, SERIES Tony Womack, 2001 MOST AT-BATS, 9 INNINGS

Tony Womack, GM 6 2001

5

MOST RUNS, SERIES

31

31

25

14

23

10

Craig Counsell, 2001

MOST RUNS, GAME

Tony Womack, GM 4, 2001 MOST HITS, CAREER

Ketel Marte MOST HITS, SERIES 12

Ketel Marte, 2023 MOST HITS, GAME

4x (last: Corbin Carroll, 2023 GM 7)

Paul Sewald, 2023

Zac Gallen

Zac Gallen, 2023

Byung-Hyun Kim & Paul Sewald

Byung-Hyun Kim, 2001;

MOST GAMES LOST, SERIES

MOST SAVES, CAREER

MOST SAVÉS, SERIES

143

INDIVIDUAL BATTING RECORDS (CONT.) TEAM BATTING RECORDS MOST INNINGS PITCHED, GAME MOST AT-BATS, EXTRA INNINGS RUNS, GAME Randy Johnson, GM 2 vs. NYY, 2001 2x (Craig Counsell & 2001, GM 6 vs. NYY MOST STRIKEOUTS, CAREER 15 Tony Womack, GM 5, 2001) RUNS, INNING 26 Curt Schilling MOST STRIKEOUTS, SERIES MOST RUNS, CAREER 8 2001, GM 6 vs. NYY (3rd inn.) Reggie Sanders RUNS, SERIES Curt Schilling, vs. NYY, 2001 MOST RUNS, SERIES MOST STRIKEOUTS, GAME 37 2001 vs. NYY Reggie Sanders, 2001 HITS. GAME Randy Johnson, GM 2 vs. NYY, 2001 MOST RUNS, GAME 22 2001, GM 6 vs. NYY **TEAM PITCHING RECORDS** Damian Miller, GM 6, 2001 HITS, SERIES MOST HITS, CAREER 2001 vs. NYY FEWEST HITS ALLOWED, GAME 65 DOUBLES, GAME Tony Womack and Tommy Pham 2x (last: 2001, GM 2 vs. NYY) 2001, GM 6 vs. NYY MOST HITS, SERIES FEWEST HITS ALLOWED, SERIES Tony Womack, 2001; DOUBLES, SERIES 2023 vs. TEX Tommy Pham, 2023 2001 vs. NYY MOST HITS ALLOWED, 9 INNINGS MOST HITS, GAME TRIPLES, GAME 2023, GM 4 vs. TEX 2x (last: Tommy Pham, 2023 GM 2) MOST HITS ALLOWED, EXTRA INNINGS 2023, GM 1 vs. TEX MOST DOUBLES, CAREER TRIPLES, SERIES 2x (last: 2023, GM 1 @ TEX) Tony Womack and Tommy Pham 2023 vs. TEX MOST HITS ALLOWED, SERIES MOST DOUBLES. SERIES HOME RUNS, GAME 42 2001 vs. NYY FEWEST RUNS ALLOWED, GAME Tony Womack, 2001; 2x (last: 2001, GM 5 @ NYY) HOME RUNS, SERIES Tommy Pham, 2023 2001, GM 2 vs. NYY MOST DOUBLES, GAME 2001 vs. NYY FEWEST RUNS ALLOWED, SERIES 2x (last: Tommy Pham, 2023 GM 2) RBI, GAME 2001 vs. NYY MOST TRIPLES, CAREER 2001, GM 6 vs. NYY MOST RUNS ALLOWED, INNING 15 Corbin Carroll **RBI. SERIES** 2x (last: 2023, 2nd & 3rd inn., MOST TRIPLES, SERIES 36 2001 vs. NYY GM 4 vs. TEX Corbin Carroll, 2023 STOLEN BASES, GAME MOST RUNS ALLOWED, GAME MOST TRIPLES, GAME 2023, GM 1 @ TEX 2023 GM 4 vs TFX 4 MOST RUNS ALLOWED, SERIES Corbin Carroll, 2023 STOLEN BASES, SERIES MOST HOME RUNS, CAREER 2023 vs. TEX 2023 vs. TEX 26 MOST HOME RUNS ALLOWED, GAME Tommy Pham, Lourdes Gurriel Jr., Gabriel Moreno, Rod Barajas, INDIVIDUAL PITCHING RECORDS 2x (last: 2023, GM 4 vs. TEX) Craig Counsell, Steve Finley, MOST GAMES WON, CAREER MOST HOME RUNS ALLOWED, SERIES Luis Gonzalez, Mark Grace & Randy Johnson 2023 vs. TEX Matt Williams MOST GAMES WON, SERIES MOST STRIKEOUTS, GAME MOST HOME RUNS, SERIES Randy Johnson, vs. NYY, 2001 2001, GM 2 vs. NYY MOST GAMES LOST, CAREER MOST STRIKEOUTS, EXTRA INNINGS 9x - Same as above MOST RBI, CAREER 2001, GM 4 @ NYY (10 inn.) many MOST GAMES LOST, SERIES MOST STRIKEOUTS, SERIES Matt Williams & Danny Bautista MOST RBI. SERIES 63 2001 vs. NYY many MOST SAVES, CAREER 2x (Matt Williams & Danny Bautista, MISCELLANEOUS RECORDS 2001) None MOST RBI, GAME MOST SAVES, SERIES CONSECUTIVE WINS 2x (last: 2001-present) Danny Bautista, GM 6 2001 None MOST EXTRA-BÁSE HITS, CAREER MOST GAMES, CAREER CONSECUTIVE LOSSES Tommy Pham 8 players (4 in 2001, 4 in 2023) 3 2x (2023 GM 3-5 vs. TEX; MOST EXTRA-BASE HITS, SERIES GAMES, SERIES 8 players (4 in 2001, 4 in 2023)

Tommy Pham

MOST EXTRA-BASE HITS, GAME

3x (last: Tommy Pham, 2023 GM 2) MOST STOLEN BASES, CAREER

Christian Walker & Geraldo Perdomo MOST STOLEN BASES, SERIES

Christian Walker & Geraldo Perdomo

MOST STOLEN BASES, GAME 6x (last: Christian Walker, 2023 WS GM 5)

Randy Johnson MOST COMPLETE GAMES, SERIES Randy Johnson, vs. NYY, 2001 MOST INNINGS PITCHED, CAREER Curt Schilling MOST INNINGS PITCHED, SERIES Curt Schilling, vs. NYY, 2001

MOST GAMES STARTED, CAREER

Curt Schilling

MOST COMPLETE GAMES, CAREER

Curt Schilling, vs. NYY, 2001

MOST GAMES STARTED, SERIES

2001 GM 3-5 vs. NYY) SHUTOUTS

GM 2 vs. NYY, 2001 (3-0) EXTRA-INNING GAMES

3x (last: GM 1 @ TEX, 2023 (L 5-6, 11 inn.) ERRORS, GAME 2001, GM 3 @ NYY

ERRORS, SERIES 3 2001 vs. NYY



POSTSEASON CAREER RECORDS

TOTTOLACON GARLEN RECORDS							
ALL-TIME POSTSEASON HITTING LEA	ADERS (# OF POSTSEASON APPEARANCES WIT	TH D-BACKS)					
AVERAGE (MIN. 20 AB)	HITS	HOME RUNS	SLUGGING PCT. (MIN. 20 AB)				
Stephen Drew (1)	Ketel Marte (2)	Chris Young (2) 5					
Danny Bautista (1)	Steve Finley (3)	Gabriel Moreno (1) 4	Ryan Roberts (1)				
Steve Finley (3)	Tony Womack (3)	Alek Thomas (1) 4	Paul Goldschmidt (2)				
Ryan Roberts (1)	Matt Williams (3) 20	Paul Goldschmidt (2) 4	Stephen Drew (1)				
Ketel Marte (2)	3 players tied at	Luis Gonzalez (2) 4	Ketel Marte (2)				
		3 players tied at	L				
GAMES	TOTAL BASES		ON-BASE PCT. (MIN. 20 AB)				
Matt Williams (3) 24		RUNS BATTED IN	Greg Colbrunn (3)				
Steve Finley (3)	Luis Gonzalez (2)		Chris Young (2)				
Tony Womack (3)	Steve Finley (3)	Ketel Marte (2)	Steve Finley (3)				
Ketel Marte (2) 21	Chris Young (2)	Gabriel Moreno (1)	Danny Bautista (1)				
Luis Gonzalez (2) 21	Lourdes Gurriel Jr. (1) 30		Stephen Drew (1)				
47 0470	DOUBLES	2 players tied at	000 (4411) 00 40)				
AT-BATS	DOUBLES	WALKS	OPS (MIN. 20 AB)				
Tony Womack (3)	Ketel Marte (2)	Christian Walker (2)	Chris Young (2)				
Matt Williams (3)	Matt Williams (3) 5	Steve Finley (3)	Paul Goldschmidt (1) 1.076				
Luis Gonzalez (2)	Tony Womack (3)	Luis Gonzalez (2)	Ryan Roberts (1)				
Steve Finley (3)	7 players tied at	4 players tied at9					
Steve Fillley (3)	7 players tied at	4 players tied at	Reter Marte (2)				
RUNS	TRIPLES	STOLEN BASES	MULTI-HIT GAMES				
Luis Gonzalez (2) 12	Ketel Marte (2)	Christian Walker (2) 6	Ketel Marte (2) 9				
Tony Womack (3)11	7 players tied at	Corbin Carroll (1) 5	Steve Finley (3) 7				
Corbin Carroll (1)			Luis Gonzalez (2) 6				
4 players tied at 10		4 players tied at 2	4 players tied at 5				
	l						
ALL TIME DOCTOF AGON DITOLING I							
	EADERS (# OF POSTSEASON APPEARANCES W		000 010 (MIN 40 0 ID)				
STARTER WINS	COMPLETE GAMES	INNINGS PITCHED	OPP. SLG. (MIN. 10.0 IP)				
Randy Johnson (3)		Randy Johnson (3)	Kevin Ginkel (1)				
Curt Schilling (2)	Randy Johnson (3)	Zac Gallen (1)					
Zac Gallen (1)	GAMES RELIEVED	Miguel Batista (2)	Curt Schilling (2)				
Zac Gallell (1)	Greg Swindell (3)	Merrill Kelly (1)	Merrill Kelly (1)				
RELIEF WINS	Andrew Saalfrank (1)	Brandon Pfaadt (1)	Ryan Thompson (1)				
Joe Mantiply (1)		5.aa	Randy Johnson (3)				
7 players tied at		STRIKEOUTS	,				

ERA (MIN. 10.0 IP)Kevin Ginkel (1)........................ 0.00

Curt Schilling (2)..... 1.14

Merrill Kelly (1) 2.25 Ryan Thompson (1) 2.31

 Greg Swindell (3)
 12

 Andrew Saalfrank (1)
 11

 Paul Sewald (1)
 10

 Kevin Ginkel (1)
 10

 2 players tied at
 9

GAMES STARTED

Randy Johnson (3)..... 7

Zac Gallen (1) 6 Brandon Pfaadt (1) 5

COMPLETE GAMES	INNINGS PITCHED	OPP. SLG. (MIN. 10.0 IP)
Curt Schilling (2) 3	Randy Johnson (3) 55.2	Kevin Ginkel (1)
Randy Johnson (3)	Curt Schilling (2) 55.1	Brandon Webb (1)
	Zac Gallen (1)	Curt Schilling (2)
GAMES RELIEVED	Miguel Batista (2) 25.1	Miguel Batista (2)
Greg Swindell (3) 12	Merrill Kelly (1) 24.0	Merrill Kelly (1)
Andrew Saalfrank (1) 11	Brandon Pfaadt (1) 22.0	Ryan Thompson (1)
Paul Sewald (1) 10		Randy Johnson (3)
Kevin Ginkel (1) 10	STRIKEOUTS	
2 players tied at 9	Curt Schilling (2) 63	QUALITY STARTS
	Randy Johnson (3) 62	Curt Schilling (2) 7
GAMES FINISHED	Merrill Kelly (1) 28	Randy Johnson (3) 5
Paul Sewald (1)	Brandon Pfaadt (1) 26	Miguel Batista (2) 3
Byung-Hyun Kim (2) 6	Zac Gallen (1) 24	Merrill Kelly (1)
Greg Swindell (3) 4		Zac Gallen (1)
_uis Frias (1) 3	OPP. AVG. (MIN. 10.0 IP)	
Andrew Saalfrank (1) 3	Merrill Kelly (1)	
I.J. Putz (1)	Curt Schilling (2)	
losé Valverde (1)	Kevin Ginkel (1)	
	Miguel Batista (2)	
SHUTOUTS	Randy Johnson (3)	
Randy Johnson (3)		
Curt Schilling (2)	OPP. OBP. (MIN. 10.0 IP)	
	Curt Schilling (2) 201	



SAVES

*ALL CAPS denotes complete game.

ALL-STAR GAME



The Arizona Diamondbacks and Chase Field hosted the 82nd Major League Baseball All-Star Game on July 12. The National League defeated the American League, 5-1, in front of a sellout crowd of 47,994 fans. Brewers first baseman Prince Fielder was crowned 2011 Ted Williams All-Star Game MVP after going 1-for-2 with a home run and 3 RBI.

D-BACKS REPRESENTATION

- 2-time All-Star Justin Upton served as 2011 MLB All-Star Fan-Fest spokesperson.
- · First-time All-Star Miguel Montero replaced injured Phillies All-Star selection Placido Polanco for the NL.
- · D-backs Manager Kirk Gibson served as a coach.
- Head Athletic Trainer Ken Crenshaw served as trainer.

D-BACKS IN THE GAME

- · Upton took over in right field in the fourth inning and went 0-for-2.
- · Montero was on-deck to pinch-hit in the eighth inning but did not bat then took over at catcher in the ninth.

NOTABLE HIGHLIGHTS

- D-backs were the 28th MLB franchise to host the Game.
- · All-Star Week generated nearly \$70 million in local economic impact.
- Over 240,000 fans attended the week's events, eclipsing the combined total in Anaheim in 2010.
- · Referred to as the "Greenest All-Star Game Ever" by NRDC Senior Scientist Allen Hershkowitz.
- MLB and the D-backs donated more than \$5 million from a portion of the proceeds from Gatorade All-Star Workout Day toward a variety of local charities, including the Arizona State Veteran Home, Foundation for Blind Children and the Boys & Girls Club of Metropolitan Phoenix.
- · Upton served as a special guest at the first-ever MLB All-Star FanFest wedding.
- Broadcast in 219 countries/territories in 20 languages.
- Showcased Phoenix & D-backs to 100-million homes.
- · Hosted more than 2,000 credentialed media, including 100 international media members.

STATE FARM HOME RUN DERBY

- · Yankees' Robinson Canó won the derby, defeating Red Sox's Adrian González with 32 total home runs. Cano set a final-round record with 12 home runs.
- · Participants: Yankees' Robinson Canó, Red Sox's Adrian González & David Ortíz, Brewers' Prince Fielder & Rickie Weeks, Cardinals' Matt Holliday, Blue Jays' José Bautista and Dodgers' Matt Kemp.
- AL: 76 home runs, NL: 19 home runs.
- 11 State Farm Gold Ball homers generated a donation of \$18,000 per ball from State Farm and MLB to charities including Boys & Girls Clubs of America...in addition, State Farm donated \$3,000 for each non-Gold Ball home run.
- Event generated a \$450,000 donation on behalf of State Farm and MLB.

XM ALL-STAR FUTURES GAME

- U.S. Team defeated World Team, 6-4.
- · D-backs prospects and U.S. teammates Tyler Skaggs and Paul Goldschmidt helped defeat the World Team.
- · Skaggs started for the U.S. and threw 1.0 scoreless inning... Goldschmidt was 0-for-4 at first base.
- Oakland Athletics' Grant Green received the Larry Doby Award as the XM Futures Game MVP.

TACO BELL ALL-STAR LEGENDS & CELEBRITY SOFTBALL GAME

- Participants included D-backs legends Mark Grace & Luis Gonzalez, MLB Hall of Famers Rickey Henderson, Ernie Banks, Ozzie Smith & Rollie Fingers, Cardinals wide receiver Larry Fitzgerald, singers Jordin Sparks & Nick Jonas, sportscaster Erin Andrews and model Kate Upton.
- Rickey Henderson homered to lead off the game.

NATIONAL LEAGUE 5, A	WILKIOA	N LL	AUUL							
AL ALL-STARS NL ALL-STARS	1 2 3 0 0 0 0 0 0		6 0 0 1 0	78 00 10	0	R H 1 6 5 9	0			
AL ALL-STARS	AVG	AB	R	н	2B	3B	HR	RBI	ВВ	SO
Granderson, CF	.000	2	0	0	0	0	0	0	0	0
Ellsbury, CF	.000	2	0	0	0	0	0	0	0	2
Cabrera, A, SS Peralta, Jh, SS	.000	2	0	0	0	0	0	0	0	0
Gonzalez, Ad, 1B	.500	2	1	1	0	0	1	1	0	0
Cabrera, Mi, 1B	.000	1	Ö	ò	0	0	ò	ò	0	0
Young, M, 3B	.000	i	Ö	Ö	0	Ö	Ö	0	Ö	1
Bautista, RF	.500	2	0	1	0	0	0	0	0	0
Quentin, RF	.000	2	0	0	0	0	0	0	0	0
Hamilton, LF	.500	2	0	1	0	0	0	0	0	0
Joyce, LF	.500 .500	2	0	1	0	0	0	0	0	0
Beltre, A, 3B Youkilis, 3B	1.000	1	0	1	0	0	0	0	0	0
Cuddyer, 1B	.000	i	0	ò	0	0	0	0	0	0
Ortiz, DH	.000	2	Ö	Ö	0	Ö	Ö	0	Ö	1
a-Konerko, PH-DH	.000	1	0	0	0	0	0	0	1	0
Cano, 2B	.000	2	0	0	0	0	0	0	0	0
Kendrick, H, 2B	.000	1	0	0	0	0	0	0	0	0
Avila, C	.000	2	0	0	0	0	0	0	0	0
Wieters, C TOTALS	.000 .1 82	33	0 1	0 6	0 0	0 0	0 1	0 1	0 1	0 5
NL ALL-STARS	AVG	AB	R	н	2B	3B	HR	RBI	ВВ	SO
Weeks, 2B	.000	3	1	0	0	0	0	0	0	1
Phillips, B, 2B	.000	1	0	0	0	0	0	0	0	0
Beltran, DH	.500	2	1	1	0	0	0	0	0	1
a-Ethier, PH-DH	1.000	1	0	1	0	0	0	1	0	0
b-Sanchez, G, PH-DH Kemp, CF	.500	2	1	1	0	0	0	0	1	0
McCutchen, A, CF	.000	1	ò	Ó	0	0	0	0	ò	0
Fielder, 1B	.500	2	1	1	0	0	1	3	0	0
Votto, 1B	.000	2	0	0	0	0	0	0	0	1
McCann, C	.000	2	0	0	0	0	0	0	0	0
Molina, Y, C	1.000	1	0	1	1	0	0	0	0	0
c-Bruce, PH-RF	.000	1	0	0	0	0	0	0	0	1
Berkman, RF Upton, J, RF	1.000	1	0	0	0	0	0	0	0	0
Montero, C	.000	0	0	0	0	0	0	0	0	0
Holliday, LF	.000	1	Ö	Ö	0	Ö	Ö	0	Ö	1
Pence, LF	.500	2	1	1	0	0	0	0	0	1
Tulowitzki, SS	.500	2	0	1	0	0	0	0	0	0
1-Castro, S, PR-SS	.000	1	0	0	0	0	0	0	0	1
Rolen, 3B Sandoval, P, 3B	.000	2 1	0	0	0	0	0	0	0	2
TOTALS	.290	31	5	9	2	0	1	5	1	9
AL ALL-STARS	ER		IP	Н	R	ER	ВВ	SO	HR	BF
Weaver	0.0		1.0	0	0	0	1	1	0	4
Robertson	0.0		1.0	1	0	0	0	1	0	3
Pineda Wilson, C (BS, 1)(L, 0-1)	0.0 27.0		1.0 1.0	0	0	0	0	2 1	0 1	6
Walden	9.0		1.0	2	1	1	0	1	0	4
Perez, C	0.0		1.0	1	ò	ò	0	i	0	4
League	9.0	0	1.0	2	1	1	0	1	0	5
Ogando	0.0		0.2	0	0	0	0	0	0	2
Gonzalez, G TOTALS	0.0 5.6	0 3	0.1 8.0	0 9	0 5	0 5	0	1 9	0 1	1 32
NL ALL-STARS	ER		IP	Н	R	ER	ВВ	SO	HR	BF
Halladay	0.0		2.0	0	Ö	0	0	1	0	6
Lee, Cl	5.4	0	1.2	3	1	1	0	0	1	8
Clippard (W, 1-0)	0.0	0	0.1	1	0	0	0	0	0	1
Kershaw	0.0		1.0	0	0	0	0	1	0	3
Jurrjens Kimbrel	0.0		1.2 0.1	1	0	0	0 1	1	0	6 2
Venters	0.0		0.1	0	0	0	0	1	0	2
Bell, H	0.0		0.2	0	0	0	0	0	0	1
Hanrahan	0.0	0	0.1	1	Ö	Ö	0	1	Ö	3
Wilson, Br (S, 1)	0.0	0	0.2	0	0	0	0	0	0	2
TOTALS	1.0	0	9.0	6	1	1	1	5	1	34

Umpires: HP: Dale Scott. 1B: Jerry Layne. 2B: Hunter Wendelstedt. 3B: Dan lasa. LF: Ed Hickox. RF: Chris Guccion

Official Scorers: Gary Rausch, Bob Nightengale, Ken Davidoff.

Weather: 72 degrees, roof closed. Wind: 0 mph, None.

Time of Game: 2:50. Attendance: 47,994.

June 28: A bill submitted by Rep. Chris Herstam, R-Phoenix, allowing Maricopa County to assess a quarter-cent sales tax for a baseball-only stadium. passes the Arizona Legislature. The tax can be levied only after a franchise is granted.

1993

July 25: MLB discusses expansion. Phoenix Suns owner Jerry Colangelo, with assurance Phoenix is a top prospect, begins a drive for investors and a stadium.

Nov. 10: At a news conference at America West Arena, Colangelo announces he will put together an ownership group to apply for an expansion franchise

1994

Feb. 17: Maricopa County Supervisors vote 3-1 for the stadium tax, with 1 abstention. Baseball owners have until April 1, 1995, to award Phoenix a new franchise, or the stadium financing deal is off. June 17: Ellerbe Becket beats out two other finalists working on the design of the new stadium. A site just south of Jefferson Street and west of 7th Street is selected for the retractable-roof, naturalgrass showplace.

Nov. 2: In Chicago, the expansion committee hears presentations from Colangelo and other would-be ownership groups from Orlando and Tampa-St. Petersburg and 2 from No. Virginia.

March 9: In Palm Beach, Fla., MLB's owners name the Arizona Diamondbacks and the Tampa Bay Devil Rays the 13th and 14th expansion teams in Major League Baseball history at a record \$130 million apiece. Richard H. Dozer is named President and Joe Garagiola Jr. becomes Vice President and General Manager.

March 11: Season ticket deposits are first taken at a celebration party on the plaza in front of America West Arena. Despite rain, 2,000-plus people show up to take part in the team's first official fan celebration

April 5: A deal is finalized with Bank One to name the stadium Bank One Ballpark.

Aug. 17: The team unveils its first farm team, the Lethbridge Mounties, soon to be renamed the Black Diamonds, of Lethbridge, Alberta, Canada in the Pioneer League.

Nov. 15: Name Buck Showalter manager with a 7-year contract. Showalter was AL Manager of the Year in 1994 with the New York Yankees and led them to a Wild Card playoff spot in 1995.

Nov. 16: Groundbreaking ceremony takes place, including a game between 2 Little League teams, for Bank One Ballpark.

May 17: America West Airlines rolls out a Boeing 757 painted in a D-backs' theme, with a huge baseball logo on the tail. Fans, staff, sponsors and investors climb on board and head to Denver, where the Rockies defeat the Cardinals, 12-11.

May 31: Jointly announce with the White Sox a shared spring-training facility in Tucson, beginning in 1998.

June 4: LHP Nick Bierbrodt is team's first-ever choice in First-Year Player Draft.

June 24: 6,000-plus fans watch the D-backs' Arizona League team make its debut at Scottsdale Stadium...OF Juan García homers to lead off the first inning and then adds another in a 15-7 loss vs. A's.

Oct. 11: Sign 1B Travis Lee, the second overall choice in the draft...He and 3 other players were declared free agents by Major League Baseball.

Jan. 16: In Scottsdale, baseball's owners vote to place Arizona in NL West.

March 3: Pitchers and catchers report to Yuma, Ariz., for first Minor League spring training camp...players will be assigned to High Desert in the California League or South Bend in the Midwest League.

Sept. 12: Tucson named Triple-A affiliate in the Pacific Coast League.

Nov. 17: Jay Bell is D-backs' first Major Leaguer, agreeing to 5-year contract.

Nov. 18: MLB Expansion Draft at Phoenix Civic Plaza...D-backs and Devil Rays each select 35 players...D-backs' first choice is LHP Brian Anderson of the Indians:

FIRST ROUND

- Brian Anderson LHP (Cleveland)
- Jeff Suppan, RHP (Boston) 2.
- Gabe Alvarez, INF (San Diego) 3 Jorge Fábregas, C (Chicago-AL) 4
- Karim García, OF (Los Angeles)
- Edwin Díaz, INF (Texas)
- Cory Lidle, RHP (New York-NL)
- Joel Adamson, LHP (Milwaukee)
- Ben Ford, RHP (New York-AL)
- Yamil Benítez, OF (Kansas City)
- Neil Weber, LHP (Montreal) 11. Jason Boyd, RHP (Philadelphia) 12
- Brent Brede, OF (Minnesota)
- Tony Batista, INF (Oakland)

SECOND ROUND

- Tom Martín, LHP (Houston)
- Omar Daal, LHP (Toronto) 3. Scott Winchester, RHP (Cincinnati)
- 4. Clint Sodowsky, RHP (Pittsburgh)
- Danny Klassen, INF (Milwaukee)
- Matt Drews, RHP (Detroit)
- Todd Erdos, RHP (San Diego) 7. Chris Clemons, RHP (Chicago-AL)
- 9 David Dellucci, OF (Baltimore)
- Damian Miller, C (Minnesota)
- Hector Carrasco, RHP (Kansas City)
- Hanley Frias, INF (Texas) 12
- Bob Wolcott, RHP (Seattle) 13. Mike Bell, INF (Anaheim)

THIRD ROUND

- Joe Randa, INF (Pittsburgh)
- 2. Jesus Martínez, LHP (Los Angeles)
- 3. Russ Springer, RHP (Houston) 4. Bryan Corey, RHP (Detroit)
- Kelly Stinnett, C (Milwaukee) 5.
- Chuck McElroy, LHP (Chicago-AL) 6.
- Marty Janzen, RHP (Toronto)

Dec. 1: 3B Matt Williams acquired from Indians for 3B Travis Fryman and LHP Tom Martín...agrees to 5-year contract extension through 2003.

Jan. 10: Single-game tickets for Opening Day go on sale and sell out before lunch.

Feb. 13: First Spring Training at Kino Veterans Memorial Sportspark in Tucson begins as pitchers/catchers take the field.

Feb. 27: First Cactus League game...6-5 win vs. White Sox at Tucson Electric Park.

March 20: Official dedication ceremony at Bank One Ballpark as Jerry Colangelo and county officials break bottles of sparkling water over the rotunda railings.

March 31: Inaugural game draws 47,484 fans at Bank One Ballpark as D-backs lose, 9-2, to Rockies...Travis Lee collects first hit (a first-inning single), homer, run and RBI.

April 5: First win, 3-2 vs. Giants...Andy Benes gets the victory.

NOTE: The full D-backs' chronology (1998-2023) can be found at:

University of Arizona

mlb.com/dbacks/history/timeline

ALL-TIME D-BACKS PLAYERS BORN AND/OR ATTENDED SCHOOL IN ARIZONA

PLAYER	D-BACKS SEASON/S	BORN	HIGH SCHOOL	COLLEGE
Jake Barrett	2016-18	-	Desert Ridge H.S.	Arizona State University
Willie Bloomquist	2011-13	-	-	Arizona State University
☐ Charles Brewer	2013 Pa	aradise Valley	-	-
Kole Calhoun	2020-21	Tempe	Buckeye Union H.S.	Arizona State University
D.J. Carrasco	2010	Safford	-	Pima C.C.
Jake Elmore	2012	-	-	Arizona State University
Nick Evans	2014	Glendale	Saint Mary's H.S.	-
Kevin Ginkel	2019-	-	-	University of Arizona
Tuffy Gosewisch	2013-16	-	Horizon H.S.	Arizona State University
Shea Hillenbrand	2003-04	Mesa	-	Mesa C.C.
Bob Howry	2010	Phoenix	-	-
Merrill Kelly	2019-	-	Desert Mountain H.S.	Yavapai, Arizona State Uni.
☐ Mike Leake	2019	-	-	Arizona State University
Albie López	2001	Mesa	-	Mesa C.C.
Deven Marrero	2018	-	-	Arizona State University
Mark Melancon	2022-23	-	-	University of Arizona
Cody Ransom	2011-12	Mesa	Chandler H.S.	South Mountain C.C./GCU
Josh Rojas	2019-23 L	itchfield Park	Millenium H.S.	Paradise Valley C.C.
Daniel Schlereth	2009	-	-	University of Arizona
Konrad Schmidt	2010-12	-	-	University of Arizona
Ed Vosberg	1999	Tucson	Salpointe H.S.	University of Arizona
Tom Wilhelmsen	2017	Tuscon	Tucson Magnet H.S.	-

2004

Alan Zinter

PLAYERS

BASEBALL OPERATIONS



SHAUN LARKIN Director, Player Development



MAX GLICK
Director,
Baseball Research &
Development



JOHN KRAZIT

Director,
Baseball Systems



JASON PARKS
Director,
Professional Scouting



KRISTYN PIERCE
Director,
Baseball Administration



Director,
Amateur Scouting



PETER WARDELL
Director,
International Scouting



ZACH BRANDON

Head of Mental Performance

& Coach Development

Chris Slivka Shawn Marette

Cory Hahn
Kerry Jenkins
Max Phillips
Connor Shannon
Cory Swope
Cody Callahan
Taylor Choe
Micah Daley-Harris
Thomas Johnson
Creagor Elsom

Asst. Director, Player Development
Asst. Director, Minor League
Administration
Asst. Director, Professional Scouting
Asst. Director, Amateur Scouting
Asst. Director, Baseball Operations
Asst. Director, Player Personnel
Coordinator, Baseball Developmental Technology
Asst. Director, Research & Development
Senior Analyst, Research & Development
Senior Analyst, Research & Development
Senior Baseball Systems Developer

SPECIAL ASSIGNMENT & MAJOR LEAGUE SCOUTS

Francisco Damas Mark Snipp Special Assignment Scout Special Assignment Scout

DEVELOPMENT SCOUT

Christian Chavez Jake Sheley Development Scout
Development Scout

Matt Wales
Carlos Gonzalez
Christopher Classie
Patrick Sellas
Chloe Medina
Arianna Medina
Jordan Levine
Jake Greenberg
Miles Williams
Elizabeth Lopez

Baseball Systems Developer
Analyst, Research & Development
Analyst, Research & Development
Senior Analyst, Sports Medicine & Performance
Coordinator, Amateur Scouting
Asst., Baseball Operations
Asst., Baseball Operations
Analyst, Player Personnel
Assistant, Player Development
Computer Vision Developer

PROFESSIONAL SCOUTS

Chris Carminucci

Bill "Chief" Gayton Mack Hayashi Kyle Lee Tucker Blair Diego Bordas Jacob Frisaro Todd Greene Matthew Hahn Rob Leary Alex Lorenzo Mike Piatnik

Aaron Thorn

Brett West

Professional Scout & Independent League Scouting Coordinator Professional Scout Professional/International Scout Professional/International Scout-Korea Professional Scout Professional Scout

Professional Scout Professional Scout Professional Scout Professional Scout Professional Scout Professional Scout Professional Scout Professional Scout

AMATEUR SCOUTING SUPERVISORS

Steve Connelly **Greg Lonigro** Rick Matsko

Steve McAllister James Merriweather III National Scouting Supervisor

Jeff Mousser James Orr Doyle Wilson Amateur Scouting Supervisor National Scouting Supervisor Amateur Scouting Supervisor Amateur Scouting Supervisor

National Pitching Supervisor/Special Asst. to PD Amateur Scouting Supervisor

Amateur Scouting Supervisor

EUR SCOUTING

Andrew Allen Area Scout Sacramento, CA Stephen Baker Area Scout White House, TN Nate Birtwell Area Scout St. Louis, MO Eric Cruz Area Scout Pembroke Pines, FL Jason Gallagher Area Scout Malvern, PA Pedro Hernandez Vega Baja, PR Area Scout Jeremy Kehrt Area Scout Avon, IN Jeremiah Luster Area Scout Long Beach, CA Rick Matsko Area Scout Davidsville, PA Matt Mercurio Area Scout Indian Harbour Beach, FL **Daniel Ramsay** Area Scout Spokane, WA Mark Ross Area Scout Tucson, AZ J.R. Salinas Area Scout Roanoke, TX **Justin Seely** Area Scout Houston, TX Jaren Shelby Area Scout Charlotte, NC George Swain Area Scout Wilmington, NC **Garry Templeton II** Area Scout Menifee, CA Derrick Tucker Area Scout Atlanta, GA Jake Williams Area Scout Kansas City, MO

INTERNATIONAL SCOUTING

Jon Lukens Francisco Cartava Dídimo Bracho, Jr. **Omar Rogers Ronald Rivas Gregory Blanco** Luis González Arteaga Randolph Oduber David Felida Pedro Meyer Jose Ortíz Wilfredo Tejada Ray Padilla Luis Peña Julio Sánchez Jose Luis Santos Tzu-Yao Wei Limberth Marin Alejandro Nuñez

Ronald Salazar

International Crosschecker International Crosschecker Crosschecker, Venezuela Crosschecker, Dominican Republic Supervisor, Dominican Republic Coordinator, Venezuela International Scout Colombia Aruba International Scout Dominican Republic International Scout International Scout Dominican Republic Dominican Republic International Scout International Scout Dominican Republic International Scout Mexico International Scout Mexico International Scout Nicaragua International Scout Panama International Scout Taiwan International Scout Venezuela International Scout Venezuela International Scout Venezuela

PLAYER DEVELOPMENT

COORDINATORS

Dan Carlson Kvle Driscoll Rick Short Drew Hedman Hugh Quattlebaum **Nick Evans** Gil Velazquez **Peter Bourjos** Robbie Robinson Jeff Gardner **Matt Herges Brad Arnsberg** Miguel Montero Jeff Mousser Orlando Hudson

Manny Garcia

Juan Francia

Josue Perez

Gift Ngoene

Joev Dziedzic

Rolando Arnedo

Asst. Pitching Coach/MiLB Pitching Coordinator Pitching Coordinator Asst. Hitting Coach/MiLB Hitting Coordinator

Asst. Hitting Coach/Dir. of Minor League Hitting

Assistant Director of Hitting Field Coordinator

Infield Coordinator Outfield/Baserunning Coordinator

Catching Coordinator

Ouality Control Coordinator Rehab/Complex Pitching Coordinator

Rehab Pitching Coordinator

Special Assistant, Player Development Special Assistant, Player Development Player Development Assistant

Short-Season Pitching Coordinator Short-Season Infield Coordinator

Short-Season Hitting Coordinator **Education Coordinator**

Arizona Complex Coordinator / ACL Manager

DR Complex Coordinator

MENTAL PERFORMANCE

Zach Brandon **Charley Jauss** Sydney Masters Derin McMains

Head of Mental Performance & Coach Development Mental Performance Coach Mental Performance Coach Mental Performance Consultant

Vaughn Robinson

Mike Powell David Kau **Brvan Adames** Jon Herzner Derek Somerville Nate Friedman Spencer Ryan Joe Scire Adam Brewer Carlos Perez

MEDICAL Director, Skill Development Minor League Medical Coordinator Minor League Rehab Assistant Minor League Physical Therapist Major & Minor League Medical Administrator S&C Coordinator S&C Rehab Coordinator

Latin American Medical Coordinator Coordinator, Performance Nutrition & Team Dietician Assistant Latin American Medical Coordinator

D.R. Medical Administrator

SUPPORT STAFF

James Cameron Mike Young Josh Blake Jose Diaz Yenastry Sprauve Marlin Espinoza

Coordinator, Salt River Fields Complex Minor League Clubhouse Assistant Minor League Clubhouse Assistant DSL Baseball Operations Administrator DSL Academy Operations Administrator DSL Education & Life Skills Coordinator

PLAYERS

COACHES & STAFF

MINOR LEAGUE AFFILIATES



Reno Aces

Pacific Coast League | West Division Affiliate since 2009 RenoAces.com Twitter: @Aces Instagram: @renoaces

Facebook: @RenoAces
Greater Nevada Field

250 Evans Ave., Reno, Nev. 89501

Managing Partner: Herb Simon
President: Eric Edelstein
Media Contact: Adam Nichols
Manager: Blake Lalli
Pitching Coach: Doug Drabek

Pitching Coach: Jeff Bajenaru Hitting Coach: Travis Denker Bench Coach: Shawn Roof

Trainer:.....Paul Porter Strength/Conditioning:....Mitchell Ho



Amarillo Sod Poodles

Texas League | South Division Affiliate since 2021 SodPoodles.com

Twitter: @sodpoodles Instagram: @sodpoodles Facebook: @sodpoodles

HODGETOWN

715 S. Buchanan Street, Amarillo, Texas 79101

Trainer:.....Connor Oates
Strength/Conditioning:....Ryan Harrel



Hillsboro Hops

Northwest League Affiliate since 2013 (since 2001 incl. Yakima) HillsboroHops.com Twitter: @HillsboroHops

Instagram: @hillsborohops
Facebook: @HillsboroHops
Ron Tonkin Field

4460 NE Century Blvd., Hillsboro, Ore. 97124
Chairman & CEO:.......Mike McMurray
President & GM:.....K.L. Wombacher
Media Contact:......Casey Sawyer
Manager:......Javier Colina
Pitching Coach:......Gabriel Hernandez
Hitting Coach:.....Ty Wright
Bench Coach:.....Mark Reed
Trainer:....Haruki Mukohchi
Strength/Conditioning:..Nate Kolb



Visalia Rawhide

California League | North Division Affiliate since 2007 RawhideBaseball.com Twitter: @VisaliaRawhide Instagram: @visaliarawhide Facebook: @TheRawhide

Recreation Ballpark

300 N. Giddings Street, Visalia, Calif. 93291

,	
Operator:	First Pitch Entertainment, LLC
Owner & VP:	Sam Sigal
Co-GM:	Mike Candela
	Julian Rifkind
Media Contact:	Joey Gonzalez
Manager:	Dee Garner
Pitching Coach:	Tyler Mark
Hitting Coach:	Brad Marcelino
Bench Coach:	Jaime Del Valle
Trainer:	Cat Widay

Strength/Conditioning:.....Wacy Crenshaw



Boca Chica D-backs

International Rookie Affiliate since 1996

Instagram: @dbacks_bocachica

Boca Chica Baseball City Autopista Las Americas, KM 26, Santo Domingo, Dominican Republic

Managers:.....Luis Alen
Izzy Alcantara
Pitching Coaches:.....Manuel Soliman
Josue Matos

Hitting Coaches:..... Jean Carlos Rodriguez
Luis Sumoza

Asst. Pitching Coach:.......Alexis Candelario Asst. Bullpen Pitching Coach:.Fermin Ward Asst. Infield Coach:........ Vladimir Frias Asst. Catching Coach:.......Samuel Rivas

Trainers: Adam Brewer Mario Del Rosario

Strength/Conditioning:....Joel Perez Ricardo De Pablos

Santos Henriquez



Arizona Complex Teams

Rookie

Affiliate since 2011

Salt River Fields at Talking Stick 7555 N. Pima Road, Scottsdale, Ariz. 85256 Media Contact:................................. D-backs Comm.

Strength/Conditioning:.....Harmen Bakker Joe Leo

BASEBALL OPERATIONS

D-BACKS ORGANIZATIONAL AWARDS

JOE GARAGIOLA, JR. AWARD

Presented annually to the individual in player development who exemplifies the qualities of strong character, dedication to the D-backs' organization, and commitment to excellence in the area of instruction.

Garagiola, Jr. was heavily involved in the efforts to bring Major League Baseball to Phoenix and served as the D-backs' original General Manager from 1995-2005. Garagiola assembled the club that won the 2001 World Series over the New York Yankees, the first major sports championship ever won by an Arizona team.

	one rannees, and moting	۵,0. ۵۲	ores errampionismip eve		o) a,zoa cca		
YEAR	NAME	YEAR	NAME	YEAR	NAME	YEAR	NAME
2010	Mark Haley	2014	Mike Parrott	2018	Dan Carlson	2023	Dee Garner
2011	Turner Ward	2015	Tony Perezchica	2019	Gil Velazquez		
2012	Brett Butler	2016	Mike Bell	2021	Shane Loux		
2013	Bill Plummer	2017	Greg Gross	2022	Nick Evans		

ROLAND HEMOND AWARD

Presented annually to the individual in scouting who exemplifies the qualities of strong character, dedication to the D-backs' organization and an unfailing work ethic in the search for championship-level talent.

Hemond, whose association with the D-backs dates back to 1996, has positively impacted many lives throughout his well-respected baseball career and is a 3-time winner of MLB's Executive of the Year award, architect of the Arizona Fall League and the 2011 recipient of the Buck O'Neil Lifetime Achievement Award, among many other accolades.

YEAR	NAME	YEAR	NAME	YEAR	NAME	YEAR	NAME
2010	Howard McCullough	2013	Bill Bryk	2016	Greg Lonigro	2019	J.R. Salinas
2011	Mike Sgobba	2014	Bob Gebhard	2017	Rick Matsko	2021	Jeremy Kehrt
2012	Steve McAllister	2015	Joe Robinson	2018	Kerry Jenkins	2022	Matt Mercurio

AURELIO RODRÍGUEZ AWARD

Presented annually to the D-backs' Minor Leaguer who exhibits the spirit of Aurelio Rodríguez throughout Spring Training.

Rodríguez, who was a D-backs Minor League coach in 2000, was dedicated to teaching young players how to give their best effort every day. Rodríguez enjoyed a 17-year Major League career from 1967-1983 and was a 1996 inductee into the Mexican Baseball Hall of Fame.

YEAR	NAME	YEAR	NAME	YEAR	NAME	YEAR	NAME
2001	Casey Daigle	2007	Brooks Brown	2013	Mike Freeman	2019	Pavin Smith
2002	Beltran Perez	2008	Reynaldo Navarro	2014	Brandon Drury	2021	Jake McCarthy
2003	Josh Kroeger	2009	Taylor Harbin	2015	Sócrates Brito	2022	Eduardo Diaz
2004	Sergio Lizarraga	2010	Josh Ford	2016	Stryker Trahan		
2005	Alex Frazier	2011	Adam Eaton	2017	Jazz Chisholm		
2006	Leyson Séptimo	2012	Chris Owings	2018	Geraldo Perdomo		

KEVIN TOWERS AWARD

Presented annually to the D-backs' Professional Scout who exemplifies the characteristics displayed by "KT."

Towers served as the D-backs' Executive Vice President & General Manager from September 2010-May 2014, helping guide the franchise to the 2011 NL West Division Championship. He also helped raise the global presence of the franchise, signing the organization's first players from Japan, Brazil and Germany, while taking goodwill trips on behalf of the team to Japan, Mexico and the Dominican Republic.

Considered one of baseball's most-respected General Managers during his tenure, he served in that capacity for 18 seasons overall between the D-backs (2010-14) and San Diego Padres (1996-2009).

Towers passed away on January 30, 2018.

YEAR	NAME	2021	Tucker Blair
2018	Chris Carminucci	2022	Todd Greene
2019	Matthew Hahn	2023	Jacob Frisaro
2020	Chris Slivka		

PLAYERS

D-BACKS ORGANIZATIONAL AWARDS

D-BACKS ORGANIZATIONAL PLAYER & PITCHER OF THE YEAR							
PLAYER	CLUB	PITCHER	CLUB				
Kevin Sweeney	Lethbridge	Vladimir Núñez	Lethbridge				
Travis Lee	High Desert	Brad Penny	South Bend				
Mike Stoner	High Desert						
Jason Conti	Tulsa	Brad Penny	High Desert				
Jack Cust	High Desert	Andrew Good	South Bend				
Alex Cabrera	El Paso/Tucson	Bret Prinz	South Bend/El Paso				
Lyle Overbay	El Paso	Beltrán Pérez	South Bend				
Scott Hairston	South Bend/Lancaster	Mike Gosling	El Paso				
Chad Tracy	Tucson	Brian Bruney	El Paso/Tucson				
Carlos Quentin	Lancaster/El Paso	Enrique González	Lancaster				
Andy Green	Tucson	Dustin Nippert	Tennessee				
Alberto Callaspo	Tucson	Micah Owings	Tennessee/Tucson				
Justin Upton	Visalia/Mobile	Esmerling Vásquez	Mobile				
Josh Whitesell	Tucson	César Valdez	Visalia/Mobile				
Ryan Wheeler	Yakima/South Bend	Billy Buckner	Reno				
Paul Goldschmidt	Visalia	Wade Miley	Mobile				
Paul Goldschmidt	Mobile	Tyler Skaggs	Visalia/Mobile				
Adam Eaton	Mobile/Reno	Trevor Bauer	Mobile/Reno				
Chris Owings	Reno	Archie Bradley	Visalia/Mobile				
Jake Lamb	Mobile/Reno	Aaron Blair	South Bend/Visalia/Mobile				
Sócrates Brito	Mobile	Aaron Blair	Mobile/Reno				
Mitch Haniger	Mobile/Reno	Anthony Banda	Mobile/Reno				
Kevin Cron	Jackson	Jon Duplantier	Kane County/Visalia				
Jazz Chisholm	Kane County/Visalia	Taylor Widener	Jackson				
Daulton Varsho	Jackson	Josh Green	Visalia/Jackson				
Alek Thomas	Amarillo/Reno	Ryne Nelson	Hillsboro/Amarillo				
Corbin Carroll	Amarillo/Reno	Brandon Pfaadt	Amarillo/Reno				
Ivan Melendez	Hillsboro/Amarillo	Yu-Min Lin	Hillsboro/Amarillo				
	Kevin Sweeney Travis Lee Mike Stoner Jason Conti Jack Cust Alex Cabrera Lyle Overbay Scott Hairston Chad Tracy Carlos Quentin Andy Green Alberto Callaspo Justin Upton Josh Whitesell Ryan Wheeler Paul Goldschmidt Paul Goldschmidt Adam Eaton Chris Owings Jake Lamb Sócrates Brito Mitch Haniger Kevin Cron Jazz Chisholm Daulton Varsho Alek Thomas Corbin Carroll	PLAYERCLUBKevin SweeneyLethbridgeTravis LeeHigh DesertMike StonerHigh DesertJason ContiTulsaJack CustHigh DesertAlex CabreraEl Paso/TucsonLyle OverbayEl PasoSouth Bend/LancasterTucsonChad TracyTucsonCarlos QuentinLancaster/El PasoAndy GreenTucsonAlberto CallaspoTucsonJustin UptonVisalia/MobileJosh WhitesellTucsonRyan WheelerYakima/South BendPaul GoldschmidtVisaliaPaul GoldschmidtMobileAdam EatonMobile/RenoChris OwingsRenoJake LambMobile/RenoMotheroMobileMitch HanigerMobile/RenoKevin CronJacksonJazz ChisholmKane County/VisaliaDaulton VarshoAmarillo/RenoAlek ThomasAmarillo/RenoCorbin CarrollAmarillo/Reno	PLAYERCLUBPITCHERKevin SweeneyLethbridgeVladimir NúñezTravis LeeHigh DesertBrad PennyMike StonerHigh DesertBrad PennyJason ContiTulsaBrad PennyJack CustHigh DesertAndrew GoodAlex CabreraEl Paso/TucsonBret PrinzLyle OverbayEl PasoBeltrán PérezScott HairstonSouth Bend/LancasterMike GoslingChad TracyTucsonBrian BruneyCarlos QuentinLancaster/El PasoEnrique GonzálezAndy GreenTucsonDustin NippertAlberto CallaspoTucsonMicah OwingsJustin UptonVisalia/MobileEsmerling VásquezJosh WhitesellTucsonCésar ValdezRyan WheelerYakima/South BendBilly BucknerPaul GoldschmidtVisaliaWade MileyPaul GoldschmidtMobileTyler SkaggsAdam EatonMobile/RenoTrevor BauerChris OwingsRenoArchie BradleyJake LambMobile/RenoAaron BlairMotileAaron BlairMitch HanigerMobile/RenoAnthony BandaKevin CronJacksonJon DuplantierJazz ChisholmKane County/VisaliaTaylor WidenerDaulton VarshoJacksonJosh GreenAlek ThomasAmarillo/RenoBrandon Pfaadt				



ORGANIZATION

2009-Present

2021-Present

2013-Present

Triple-A **Double-A** High-A Single-A International Rookie Rookie

Reno Aces **Amarillo Sod Poodles** Hillsboro Hops Visalia Rawhide DSL D-backs (Boca Chica)

2007-Present 1996-Present **Arizona Complex Team** 2011-Present **Texas League Northwest League** California League **Dominican Summer League Arizona Complex League**

Pacific Coast League

AFFILIATES	HISTORY	FROM	1996-2022

TRIPLE-A

Reno Aces^		2009-Present	Pacific Coast League
	Tucson Sidewinders	1998-2008	Pacific Coast League
	Monterrey Sultans	Mexican League	
	A D = -: 6 - C =+		

^Pacific Coast League changed to Triple-A West in 2021 only

DOUBLE-A

_	Amarillo Sod Poodles^	2021-Present	Texas League
	Jackson Generals	2017-20	Southern League
	Mobile BayBears	2007-16	Southern League
	Tennessee Smokies	2005-06	Southern League
	El Paso Diablos	1999-2004	Texas League
	Tulsa Drillers*	1998	Texas League

[^]Texas League changed to Double-A Central in 2021 only *1998: The D-backs loaned players to Double-A Tulsa (Rangers)

SINGLE-A ADVANCED

Hillsboro Hops#	2021-Present	Northwest League
Visalia Rawhide/Oaks^	2007-20	California League
Lancaster JetHawks	2001-06	California League
High Desert Mavericks	1997-2000	California League
Visalia Oaks*	*1996	California League

#Hillsboro served as the Short-Season A affiliate from 2013-20; Northwest League changed to High-A West in 2021 only ^Visalia affiliate named Oaks from 2007-08, Rawhide from 2009-20

SINGLE-A

Kane County Cougars	2021-Present	California League
Kane County Cougars	2015-20	Midwest League
South Bend Silver Hawks	1997-2014	Midwest League

^Visalia served as the Single-A Advanced affiliate from 2007-20; California League changed to Low-A West in 2021 only

*SHORT-SEASON A

Hillsboro Hops	2013-20	Northwest League
Yakima Bears	2001-12	Northwest League

*ROOKIE ADVANCED

Missoula Osprey/PaddleHeads*	1999-2020	Pioneer League
Lethbridge Black Diamonds	1996-98	Pioneer League
*Miccoula affiliate named Ochrov f	rom 1000-2010 Pade	dlaHaads in 2020

ROOKIE - DOMINICAN SUMMER LEAGUE

DSL D-backs (Boca Chica) 1996-Present Dominican Summer League

ROOKIE

ACL D-backs (Scottsdale)*	2011-Present	Arizona Complex League
AZL Diamondbacks (Tucson)	1996-2000	Arizona Summer League
*Arizona Pookia taam changed from	Arizona Laggua (A71	to Arizona Complex League (ACL) in 2021

^{*1996} was co-op with D-backs & Tigers

Hillsboro Amarillo

MINOR LEAGUE AFFILIATE CHAMPIONSHIPS & HONORS

	LEAGUE CHAMPIONSHIPS									
YEAR	CLUB	LEAGUE	YEAR	CLUB	LEAGUE	YEAR	CLUB	LEAGUE		
1997	High Desert	California	2012	Reno	Triple-A	2018	Jackson	Southern		
1999	Missoula	Pioneer	2012	Reno	Pacific Coast	2019	Jackson	Southern		
2005	South Bend	Midwest	2012	Mobile	Southern	2019	Visalia	California		
2006	Tucson	Triple-A	2012	Missoula	Pioneer	2019	Hillsboro	Northwest		
2006	Tucson	Pacific Coast	2014	Hillsboro	Northwest	2022	Reno	Pacific Coast		
2006	Missoula	Pioneer	2015	Hillsboro	Northwest	2023	Amarillo	Texas League		
2011	Mobile	Southern	2015	Missoula	Pioneer					

BASEBALL AMERICA MINOR LEAGUE TEAM OF THE YEAR

YEAR CLUB LEAGUE

2004LancasterCalifornia2006TucsonPacific Coast2011MobileSouthern

TOPPS ORGANIZATION OF THE YEAR

YEAR CLUB

2005 Arizona Diamondbacks

MINOR LEAGUE PLAYER HONORS

MINOR LEAGUE RAWLINGS® GOLD GLOVE AWARDS				Baseball America Minor League All-Star Team					
YEAR PLAYER		POS	CLUB	YEAR	PLAYER	TEAM	POS	CLUB(S)	
2011 Cole Gill	espie	RF	Reno	1997	Mike Stoner	First	OF	High Desert	
2013 Nick Ahr	ned	SS	Mobile	2007	Justin Upton	First	OF	Visalia, Mobile	
2014 Breland	Almadova	RF	South Bend/Visalia	2011	Paul Goldschmidt	First	INF	Mobile	
2016 Carlos Ri	vero	3B	Reno	2017	Jon Duplantier	First	SP	Kane County	
2021 Drey Jan	neson	Р	Hillsboro/Amarillo					Visalia	
		CHE DI V	YER OF THE YEAR	2018	Taylor Widener	Second	SP	Jackson	
YEAR PLAYER	47 MINOR LEA	POS	CLUB(S)	2019	Daulton Varsho	First	C	Jackson	
2007 Justin U	aton	OF	Visalia & Mobile	2019	Seth Beer	First	1B	Fayetteville	
	dschmidt							Corpus Christi	
		INF	Mobile					Jackson	
2022 Corbin C	arroll	OF	Amarillo/Reno	2019	Kevin Cron	First	DH	Reno	
ORGANIZATIONAL '	TRIPLE-CROWN \	WINNERS		2019	Josh Rojas	Second	2B	Corpus Christi	
YEAR PLAYER	CLUB	STAT	rs					Round Rock	
1997 Mike Stoner	High Desert		AVG, 33 HR, 142 RBI					Reno	
2012 Trevor Bauer 2013 Archie Bradle	Mobile/Ren v Visalia/Mob		/ins, 2.42 ERA, 157 SO /ins, 1.84 ERA, 162 SO	2022	Corbin Carroll	First	OF	Amarillo	
2019 Kevin Cron	Reno		AVG, 39 HR, 107 RBI					Reno	
2022 Brandon Pfaa	dt Amarillo/Re		/ins, 3.83 ERA, 218 SO	2022	Brandon Pfaadt	First	RHP	Amarillo	
								Reno	
				2022	Jordan Lawlar	Second	SS	ACL D-backs (R)	
								Visalia	

MINOR LEAGUE MANAGER HONORS

	LEAGUE MANAGER OF THE YEAR AWARDS										
YEAR	NAME	LEAGUE	CLUB	YEAR	NAME	LEAGUE	CLUB				
1997	Chris Speier	California	High Desert	2011	Héctor De La Cruz	Pioneer	Missoula				
1998	Don Wakamatsu	California	High Desert	2013	Andy Green	Southern	Mobile				
2001	Chip Hale	Pioneer	Missoula	2013	Mark Haley	Midwest	South Bend				
2002	Bill Plummer	California	Lancaster	2014	Andy Green	Southern	Mobile				
2004	Wally Backman	California	Lancaster	2014	J.R. House	Northwest	Hillsboro				
2005	Mark Haley	Midwest	South Bend	2015	J.R. House	California	Visalia				
2006	Chip Hale	Pacific Coast	Tucson	2018	Shawn Roof	Northwest	Hillsboro				
2008	Mark Haley	Midwest	South Bend	2019	Shawn Roof	California	Visalia				
2011	Turner Ward	Southern	Mobile	2022	Gil Velazquez	Pacific Coast	Reno				

HOMEGROWN TALENT

Players originally drafted or signed by the D-backs, developed in the farm system and promoted to make their Major League debut with the D-backs.

This list does not include players acauired in a trade, initially played in another team's system, etc.

	This list does not incl	ner team's system	, etc.				
DEBUT	PLAYER POS	DEBUT	PLAYER	POS	DEBUT	PLAYER	POS
3/31/1998	Travis Lee INF	4/26/2009	Esmerling Vásquez	RHP	7/30/2021	Miguel Aguilar	LHP
9/11/1998	Vladimir Núñez RHP	5/13/2009	Bryan Augenstein	RHP	7/30/2021	Drew Ellis	INF
5/29/1999	Byung-Hyun Kim RHP	5/13/2009	Gerardo Parra	OF	8/27/2021	Jake McCarthy	OF
6/29/1999	Vicente Padilla RHP	5/21/2009	Clay Zavada	LHP	9/19/2021	Luis Frias	RHP
7/9/1999	Erik Sabel RHP	5/29/2009	Daniel Schlereth	LHP	4/9/2022	Jose Herrera	C
7/26/1999	Erubiel Durazo INF	8/10/2009	Rusty Ryal IN	NF/OF	4/28/2022	Tyler Holton	LHP
8/20/1999	Rob Ryan OF	8/28/2009	John Hester	C	5/8/2022	Alek Thomas	OF
9/25/1999	Rod Barajas C	4/6/2010	Jordan Norberto	LHP	6/17/2022	Buddy Kennedy	INF
6/29/2000	Jason Conti OF	4/29/2010	Daniel Stange	RHP	8/3/2022	Tommy Henry	LHP
4/22/2001	Bret Prinz RHP	5/3/2010	César Valdez	RHP	8/29/2022	Corbin Carroll	OF
6/2/2001	Junior Spivey INF	6/30/2010	Barry Enright	RHP	9/5/2022	Ryne Nelson	RHP
6/7/2001	Nick Bierbrodt LHP	9/13/2010	Konrad Schmidt	C	9/15/2022	Drey Jameson	RHP
7/24/2001	Alex Cintrón INF	4/17/2011	Josh Collmenter	RHP	4/30/2023	Dominic Fletcher	OF
9/1/2001	Eric Knott LHP	6/10/2011	Bryan Shaw	RHP	5/3/2023	Brandon Pfaadt	RHP
9/6/2001	Mike Koplove RHP	7/20/2011	Ryan Cook	RHP	7/7/2023	Justin Martinez	RHP
9/19/2001	Lyle Overbay INF	7/26/2011	Collin Cowgill	OF	7/8/2023	Dominic Canzone	OF
9/26/2001	Jack Cust OF	8/1/2011	Paul Goldschmidt	1B	8/2/2023	Slade Cecconi	RHP
6/14/2002	Duaner Sánchez RHP	8/20/2011	Wade Miley	LHP	8/15/2023	Bryce Jarvis	RHP
7/20/2002	John Patterson RHP	9/27/2011	Jarrod Parker	RHP	9/5/2023	Andrew Saalfrank	LHP
3/31/2003	Óscar Villarreal RHP	4/18/2012	A.J. Pollock	OF	9/7/2023	Jordan Lawlar	INF
4/11/2003	Robby Hammock C	6/28/2012	Trevor Bauer	RHP			
4/18/2003	Andrew Good RHP	7/20/2012	Ryan Wheeler	INF			
4/22/2003	Brandon Webb RHP	8/11/2012	Jake Elmore	INF			
5/4/2003	Chris Capuano LHP	9/4/2012	Adam Eaton	OF			
6/1/2003	Edgar González RHP	4/2/2013	Alfredo Marte	OF			
6/1/2003	José Valverde RHP	6/10/2013	Charles Brewer	RHP			
6/15/2003	Matt Kata INF	7/14/2013	Eury De la Rosa	LHP			
7/10/2003	Luis Terrero OF	8/11/2013	Matt Davidson	INF			
4/9/2004	Casey Daigle RHP	9/3/2013	Chris Owings	INF			
4/21/2004	Chad Tracy INF	4/14/2014	Mike Bolsinger	RHP			
5/6/2004	Doug Devore OF	5/2/2014	Ender Inciarte	OF			
5/7/2004	Scott Hairston INF/OF	5/6/2014	Evan Marshall	RHP			
5/8/2004	Brian Bruney RHP	5/11/2014	Chase Anderson	RHP			
5/30/2004	Tim Olson INF	8/7/2014	Jake Lamb	INF			
6/12/2004	Andy Green INF	8/13/2014	Andrew Chafin	LHP			
6/19/2004	Lance Cormier RHP	8/14/2014	Bradin Hagens	RHP			
7/2/2004	Greg Aquino RHP	4/11/2015	Archie Bradley	RHP			
8/21/2004	Chris Snyder C	4/15/2015	Yasmany Tomás	OF			
8/22/2004	Jerry Gil INF Josh Kroeger OF	4/29/2015	Enrique Burgos	RHP			
9/2/2004		8/8/2015	Keith Hessler	LHP			
9/9/2004 6/20/2005	Mike Gosling LHP Brandon Medders RHP	8/30/2015 9/8/2015	Silvino Bracho Sócrates Brito	RHP OF			
7/28/2005	Conor Jackson INF/OF	4/4/2016	Jake Barrett	RHP			
8/26/2005	Jason Bulger RHP	4/4/2016	Zac Curtis	LHP			
9/8/2005	Dustin Nippert RHP	7/17/2016	Mike Freeman	OF			
5/28/2006	Enrique González RHP	7/25/2016	Braden Shipley	RHP			
7/15/2006	Stephen Drew INF		Steve Hathaway	LHP			
7/18/2006	Tony Pena RHP	8/20/2017	Jimmie Sherfy	RHP			
7/10/2006	Carlos Quentin OF		Yoan López	RHP			
9/4/2006	Doug Slaten LHP		Jon Duplantier	RHP			
9/6/2006	Miguel Montero C		Taylor Clarke	RHP			
4/3/2007	Brian Barden INF	5/24/2019	Kevin Cron	INF			
4/6/2007	Micah Owings RHP	6/27/2019	Alex Young	LHP			
4/20/2007	Mike Schultz RHP		Kevin Ginkel	RHP			
5/16/2007	Mark Reynolds INF			C/OF			
8/2/2007	Justin Upton OF	8/26/2020	Riley Smith	RHP			
9/2/2007	Emilio Bonifacio INF/OF	9/12/2020	,	NF/OF			
4/29/2008	Max Scherzer RHP	4/3/2021	Geraldo Perdomo	INF			
7/22/2008	Jamie D'Antona INF	4/6/2021	Matt Peacock	RHP			

IRST-YEAR PLAYER DRAFT

			ALL-TI	ME FIRST	-ROUND AND/OR FIRST DRAFT PICKS
YEAR	RD.	NO.	PLAYER	POS.	SCH00L
1996	1	30	Nick Bierbrodt	LHP	Millikan HS, Long Beach, Calif.
1997	1	30	Jack Cust	1B	Immaculata HS, Somerville, N.J.
1998	3	103	Darryl Conyer	OF	Mission Bay HS, San Diego, Calif.
1999	1	4	Corey Myers	INF	Scottsdale HS, Scottsdale, Ariz.
2000	2	69	Michael Schultz	RHP	Loyola Marymount University
2001	1	22	Jason Bulger	RHP	Valdosta State University
2002	1	27	Sergio Santos	SS	Mater Dei HS, Santa Ana, Calif.
2003	1	19	Conor Jackson	1B	University of California-Berkeley
	1	29	Carlos Quentin	OF	Stanford University
2004	1	15	Stephen Drew	SS	Florida State University
2005	1	1	Justin Upton	SS	Great Bridge HS, Chesapeake, Va.
2006	1	11	Max Scherzer	RHP	University of Missouri-Columbia
2007	1	9	Jarrod Parker	RHP	Norwell HS, Bluffton, Ind.
2008	1	26	Daniel Schlereth	LHP	University of Arizona
2009	1	16	Bobby Borchering	INF	Bishop Verot HS, Fort Myers, Fla.
	1	17	A.J. Pollock	OF	University of Notre Dame
2010*	1	6	Barret Loux	RHP	Texas A&M University
2011^		3	Trevor Bauer	RHP	UCLA
	1	7	Archie Bradley	RHP	Broken Arrow HS, Muskogee, Okla.
2012	1	26	Stryker Trahan	C	Acadiana HS, Lafayette, La.
2013	1	15	Braden Shipley	RHP	University of Nevada - Reno
2014	1	16	Touki Toussaint	RHP	Coral Springs (Fla.) Christian Acad.
2015	1	1	Dansby Swanson	SS	Vanderbilt University
2016	CBA	39	Anfernee Grier	OF	Auburn University
2017	1	7	Pavin Smith	INF	University of Virginia
2018~		25	Matt McLain	INF	Beckman (Calif.) High School
2019	1	16	Corbin Carroll	OF	Lakeside (Wash.) School
2020	1	26	Blake Walston	LHP	New Hanover (N.C.) High School
2020	1	18	Bryce Jarvis	RHP	Duke University
2021	1	6	Jordan Lawlar	INF	Dallas (Tex.) Jesuit High School
2022	1	2	Druw Jones	OF	Wesleyan School, Peachtree Corners, Ga.
2023	1	12	Tommy Troy	SS	Stanford University,

* In 2010, Barret Loux did not sign.

[~] In 2018, Matt McLain did not sign.

FUTURES GAME									
1999			2007			2014			
Erubiel Durazo	INF	World	Carlos Gonzalez	OF	World	Braden Shipley	RHP	USA	
Brad Penny	RHP	USA	Justin Upton	OF	USA	2015			
2000			2008			Sócrates Brito	OF	World	
Jack Cust	OF	USA	Emilio Bonifacio	INF	World	Wei-Chieh Huang	RHP	World	
Geraldo Guzman	RHP	World	Jamie D'Antona	INF	USA	Tony Perezchica	Coach	World	
2001			Gerardo Parra	OF	World	2016			
José Valverde	RHP	World	2009			Anthony Banda	LHP	USA	
2002			Jarrod Parker	RHP	USA	2017			
Lyle Overbay	INF	USA	Leyson Septimo	LHP	World	Jon Duplantier	RHP	USA	
Chad Tracy	INF	USA	2010			Luis Urueta	Coach	World	
2003			Pedro Ciriaco	INF	World	2018			
Edgar González	RHP	World	2011			Yoan López	RHP	World	
Chad Tracy	INF	USA	Paul Goldschmidt	INF	USA	2019			
Al Pedrique	Coach	World	Tyler Skaggs	LHP	USA	Alek Thomas	OF	NL	
2004			Brett Butler	Coach	USA	Daulton Varsho	C	NL	
Jesús Cota	INF	World	Luis Gonzalez	Coach	World	2021			
Conor Jackson	OF	USA	2012			Alek Thomas	OF	NL	
2005			Trevor Bauer	RHP	USA	2022			
Conor Jackson	INF	USA	Alfredo Marte	OF	World	Corbin Carroll	OF	NL	
Miguel Montero	C	World	Tyler Skaggs	LHP	USA	Jordan Lawlar	INF	NL	
2006			Turner Ward	Coach	World	2023			
Stephen Drew	INF	USA	2013			Jordan Lawlar	INF	NL	
Carlos González	OF	World	Archie Bradley	RHP	USA	Ryan Bliss	INF	NL	
Chip Hale	Coach	World	Matt Davidson*	INF	USA				
			Chris Owings	INF	USA	*Futures Game MVP			
			Andy Green	Coach	USA				

In 2011, the D-backs became the first team in Major League history with 2 of the first 7 picks in the First-Year Player Draft and selected RHP Trevor Bauer with the third overall pick and RHP Archie Bradley with the seventh overall pick.

ARIZONA FALL LEAGUE

D-BACKS TEAM ASSIGNMENTS Salt River Rafters

2011-present 1996-04, '06-07, '09-10 AFL CHAMPIONS 1996, 2005, 2008, 2010,

*ALTERNATIVE-TEAM ASSIGNMENTS Lee, Osborne (Grand Canyon) Closser (Mesa) 2002

Scottsdale Scorpions Phoenix Desert Dogs 2005, 2008 2011, 2014, 2003 Bruney (USA) 2019 2005 Abercrombie (Grand Canyon), Uggla (Peoria) 1996 2010 2016 (CONT.) RHP **Dustin Nippert** RHP Sergio Santos RHP

C

RHP

RHP

INF

OF

RHP

LHP

OF

OF

OF

INF

OF

INF

RHP

RHP

OF

RHP

RHP

INF

INF

RHP

INF

OF

LHP

LHP

RHP

C

C

Vladimir Núñez Erik Sabel 1997

Travis Lee *

Don Peters

Jason Conti

Russell Jacob

Julius Matos

Rob Ryan

Junior Spivey

Jeff Andrews

Jack Cust

Eric Knott

Ben Norris

John Patterson

Chris Capuano

Chris Cervantes

Jason Martínes

Mike Koplove

Lyle Overbay

Jason Bulger

J.D. Closser *

Brad Cresse

Doug Devore

Mike Gosling

Jeremy Ward

Brian Bruney

Scott Hairston

Robby Hammock

J.D. Closser

Matt Kata

Tim Olson

Chad Tracv

Jerry Gil

Scott Hairston

Josh Kroeger

Brandon Medders

Tim Olson

Bill White

Chris Capuano

Bret Prinz

Jeremy Ward

Danny Klassen

Vladimir Núñez

Stephen Randolph

Larry Rodríguez

Mark Osborne *

1998

1999

2000

2001

2002

RHP Pete Sikaras Chris Snyder INF 2004 C Jason Bulger RHP

Casey Daigle Conor Jackson Corey Myers

RHP OF Carlos Ouentin

Mike Schultz

RHP INF Justin Wechsler INF Marland Williams RHP 2005

LHP Reggie Abercrombie * OF Phil Avlas INF Jarred Ball Stephen Drew RHP Jason Frazier

OF Miguel Montero LHP Bill Murphy LHP Doug Slaten

RHP Dan Uggla * RHP 2006

Jamie D'Antona I HP Matt Elliott LHP Steven Jackson RHP Chris Kinsey

RHP Mark Reynolds INF Danny Richar RHP Max Scherzer Mike Schultz RHP 2007 I HP Wilkin Castillo Aaron Cunningham

C Josh Ford OF Mark Rosen LHP Max Scherzer INF Greg Smith RHP Esmerling Vásquez 2008 I HP

Hector Ambriz RHP **Tony Barnette** C **Brooks Brown** OF **Evan Frey** \mathcal{C} John Hester INF Reid Mahon

INF Rusty Ryal INF 2009 **Brandon Webb** RHP **Brandon Allen** 2003 Bryan Augenstein RHP Brian Bruney * Pedro Ciriaco INF Cole Gillespie

Tom Layne

Scott Maine

RHP César Valdez

OF

INF Josh Collmenter RHP

Marc Krauss A.J. Pollock Konrad Schmidt

OF

OF

RHP

RHP

RHP

OF

INF

RHP

RHP

RHP

RHP

RHP

RHP

INF

INF

INF

INF

RHP

LHP

LHP

LHP Blake Walston

Bryan Shaw Bryan Woodall Charles Brewer

INF Adam Eaton David Nick Eric Smith Rvan Wheeler **Brvan Woodall** 2012

Chase Anderson **Evan Marshall** Kevin Munson Eric Smith Tvler Bortnick Matt Davidson

LHP LHP Chris Owinas INF 2013 Nick Ahmed INF Jake Barrett RHP Andrew Chafin RHP Michael Freeman Henry García RHP INF

Jake Lamb Bo Schultz Matt Stites 2014 Archie Bradley **Enrique Burgos**

C Kaleb Fleck LHP Evan Marzilli RHP Peter O'Brien LHP Jimmie Sherfy RHP 2015 Daniel Gibson

Gabriel Guerrero

Óscar Hernández

Brandon Drury

RHP Yoan López Adam Miller OF Daniel Palka RHP Jack Reinheimer Myles Smith

Dawel Lugo

Jared Miller

Gabe Speier

Josh Taylor

2016 Kevin Cron Jorge Despaigne Joey Krehbiel

C RHP I HP OF RHP RHP OF INF RHP

Jordan Lawlar SS 2023 Austin Pope Jake Rice

INF

2017

Jamie Westbrook RHP

Ryan Atkinson Kirby Bellow

I HP Yoan López RHP

Michael Perez C Colin Poche I HP Jack Reinheimer Víctor Reves

INF OF 2018 Jazz Chisholm INF

Jon Duplantier RHP Drew Ellis INF Kevin Ginkel RHP Tyler Mark RHP Dominic Miroglio C

Pavin Smith INF Bo Takahashi RHP Daulton Varsho C 2019 Miguel Aguilar LHP Seth Beer INF Matt Brill RHP

RHP Jake McCarthy OF I HP Matt Peacock RHP INF Geraldo Perdomo INF LHP Cody Reed LHP INF RHP Emilio Vargas RHP 2021 OF

RHP Dominic Canzone Slade Cecconi RHP Keegan Curtis RHP RHP Cooper Hummel C **Buddy Kennedy** INF

RHP

IHP

Mitchell Stumpo

OF Shumpei Yoshikawa RHP 2022 Kyle Backhus LHP J.B. Bukauskus RHP Deyvison De Los Santos 3B

Camden Duzenack INF Jackson Goddard RHP Cooper Hummel C/OF

Justin Martinez RHP Chad Patrick RHP INF Ivan Melendez INF Carlos Meza I HP RHP Christian Montes de Oca RHP

RHP RHP LHP Caleb Roberts C A.J. Vukovich OF

158

BASEBALL OPERATIONS

					ORG	ANIZATION	AL PLAYERS		
NAME	POS	HT	WT	B/T	BORN	BIRTHPLACE	SCHOOL	ACQUIRED	SIGNED BY
Abner, Philip	LHP	6-1	225	L/L	5/5/02	Charlotte, N.C.	University of Florida	2023 Draft, 6th Rd.	Matt Mercurio
Aguirre, Jose	RHP	6-1	170	R/R	10/11/03	Zulia, Ven.	-	NDFA (2/5/21)	César Gerónimo & Dídimo Bracho
Alcala, Moises	C	5-9	155	S/R	2/10/03	El Tigre, Ven.	-	NDFA (7/2/19)	César Gerónimo & Kristians Pereira
Alejos, Eliesbert	INF	6-0	175	R/R	6/9/2006	Guacara, Ven.	-	NDFA (1/15/23)	César Gerónimo & Gregory Blanco
Almonte, Lisandro	RHP	6-1	170	R/R	6/11/02	San Pedro de Macorís, D.R		NDFA (1/15/21)	César Gerónimo & Pedro Meyer
Alpuria, Jose	OF	6-2	160	S/R	2/12/05	Caja Seca, Ven.	-	NDFA (1/16/22) Francisco Carta	César Gerónimo, ya & Ronald Salazar
Alvarez, Jhosmer	RHP	6-1	231	R/R	6/29/01	Puerto Cabello, Ven.	-	NDFA (7/2/17)	César Gerónimo
Amendt, Kyle Amparo, Jeffrey	RHP	6-5 6-3	240 175	R/R R/R	4/5/00 9/24/04	Pleasantville, Iowa Santo Domingo Norte, D.R.	-	2023 Draft, 9th Rd.	JR Salinas César Gerónimo &
		6-4	190	R/R	8/31/00			NDFA (1/15/22)	Ronald Rivas Mark Ross
Anderson, Casey Angelo, Roman	RHP	6-5	220	R/R	5/17/00	Salt Lake City, Utah Omaha, Ne.	Utah Valley University California State University, Fresno	2023 Draft, 11th Rd. NDFA (7/17/23)	Andrew Allen
Aparicio, Juan	INF	6-0	165	R/R	9/25/02	Tinaquillo, Ven.	-	NDFA (7/2/19)	César Gerónimo & David Chicarelli
Araujo, Gabriel	OF	6-0	175	R/R	9/7/04	Valencia, Ven.	-	NDFA (1/15/22)	César Gerónimo & is Gonzalez Arteaga
Baez, Franyel	OF	6-3	185	S/R	3/1/03	San Cristobal, D.R.	-	NDFA (7/2/19)	César Gerónimo
Baker, Alec	RHP	6-3	210	R/R	12/4/99	Springfield, Mass.	Dallas Baptist University	2023 Draft, 18th Rd.	JR Salinas
Barnes, Zach	RHP	6-0	180	R/R	4/10/99	Scottsdale, Ariz.	Grand Canyon	NDFA (7/17/21)	Mark Ross
Barriga, Alberto	C	5-9	155	R/R	11/15/04	Tierra Blanca, Mex.	-	NDFA (1/20/22)	César Gerónimo & Pedro Meyer
Basora, Victor	RHP	6-3	170	R/R	2/4/02	San Jose de Ocoa, D.R.	-	NDFA (7/3/19)	César Gerónimo & Omar Rogers
Benitez, Johan	INF	6-3	180	S/R	8/7/19	Santo Domingo Centro, D.R.	-	NDFA (8/7/19)	César Gerónimo
Benua, Alexander	INF	6-2	185	R/R	10/19/03	San Pedro de Macorís, D.R.		NDFA (1/15/21)	César Gerónimo, ogers & Pedro Meyer
Bonalde, Cesar	OF	6-2	160	R/R	3/18/05	Puerto Cabello, Ven.	-	NDFA (1/16/22)	César Gerónimo, ya & Ronald Salazar
Boyd, Jeremiah	C	5-10	239	R/R	7/1/00	Harrisburg, N.C.	Presbyterian College	MiLB FA (7/17/23)	Stephen Baker
Brea, Victor	LHP	6-4	170	L/L	10/8/02	Santo Domingo, D.R.	-	NDFA (1/18/21)	César Gerónimo & Ronald Rivas
Brigman, Bryson	INF	5-11	180	R/R	6/19/95	San Jose, Calif.	University of San Diego	MiLB FA (3/16/24)	-
Britton, Rio	LHP	6-2	205	S/L	12/23/02	Sacramento, Calif.	University of Oregon North Carolina State University	2023 Draft, 15th Rd.	George Swain
Bruno, Ryan	LHP	6-3	190	L/L	1/4/02	Lake Worth, Fla.	Stanford	2023 Draft, 7th Rd.	Andrew Allen
Cabeza, Diosfran	INF	5-10	155	S/R	5/13/03	Maracay, Ven.	-	NDFA (7/2/19)	César Gerónimo & Francisco Cartaya
Cabral, Riquelmin	INF	5-10	165	S/R	5/12/03	Yamasa, D.R.	-	NDFA (7/2/19)	César Gerónimo & Omar Rogers
Calvo, Jeison	RHP	6-2	200	R/R	10/31/05	La Chorrera, Panama	-	NDFA (1/15/23)	César Gerónimo & Jose Luis Santos
Camejo, Jesus	RHP	6-0	180	R/R	2/20/01	Valla de la Pascua, Ven.	-	NDFA (6/22/22)	César Gerónimo & Limberth Marin
Cárdenas, Anderson	RHP	6-2	160	R/R	6/21/06	Guanare, Ven.	-	NDFA (1/15/23)	César Gerónimo & Alejandro Nunez
Carpio, Albert	INF	5-9	150	R/R	8/12/05	Anaco, Ven.	-	NDFA (1/15/22)	César Gerónimo & Francisco Cartaya
Carrasco, Maicol	RHP	5-8	180	R/R	12/26/04	Santo Domingo Este, D.R.	-	NDFA (1/15/23)	César Gerónimo & Ronald Rivas
									César Gerónimo &
Castillo, Kenny	C	6-2	170	R/R	5/13/04	Carabobo, Ven.	-	NDFA (2/5/21)	
Castillo, Kenny Castillo, Neyfy	INF	6-2	170 209	R/R	5/13/04 3/2/01	Carabobo, Ven. Higuey, D.R.	-	NDFA (2/5/21)	Kristians Pereira César Gerónimo &
							-		Kristians Pereira César Gerónimo & Luis Baez César Gerónimo &
Castillo, Neyfy Catuy, Pedro	INF OF	6-3	209 150	R/R R/R	3/2/01 2/3/06	Higuey, D.R. Colón, Panama	-	NDFA (7/2/17) NDFA (1/15/23)	Kristians Pereira César Gerónimo & Luis Baez César Gerónimo & Jose Luis Santos
Castillo, Neyfy Catuy, Pedro Cerda, Christian	INF OF	6-3 6-1 6-1	209 150 210	R/R R/R	3/2/01 2/3/06 12/27/02	Higuey, D.R. Colón, Panama Bronx, N.Y.	-	NDFA (7/2/17) NDFA (1/15/23) Trade-TB (7/30/22)	Kristians Pereira César Gerónimo & Luis Baez César Gerónimo &
Castillo, Neyfy Catuy, Pedro	INF OF	6-3	209 150	R/R R/R	3/2/01 2/3/06	Higuey, D.R. Colón, Panama	-	NDFA (7/2/17) NDFA (1/15/23)	Kristians Pereira César Gerónimo & Luis Baez César Gerónimo & Jose Luis Santos Daniel Santana César Gerónimo &
Castillo, Neyfy Catuy, Pedro Cerda, Christian	INF OF	6-3 6-1 6-1 5-11	209 150 210	R/R R/R	3/2/01 2/3/06 12/27/02	Higuey, D.R. Colón, Panama Bronx, N.Y.	-	NDFA (7/2/17) NDFA (1/15/23) Trade-TB (7/30/22)	Kristians Pereira César Gerónimo & Luis Baez César Gerónimo & Jose Luis Santos Daniel Santana César Gerónimo & Jose Ortíz César Gerónimo &
Castillo, Neyfy Catuy, Pedro Cerda, Christian Cerda, Junior	OF C RHP	6-3 6-1 6-1 5-11	209 150 210 170	R/R R/R R/R R/R	3/2/01 2/3/06 12/27/02 6/15/00	Higuey, D.R. Colón, Panama Bronx, N.Y. Tenares, D.R.	-	NDFA (7/2/17) NDFA (1/15/23) Trade-TB (7/30/22) NDFA (1/13/20)	Kristians Pereira César Gerónimo & Luis Baue César Gerónimo & Jose Luis Santos Daniel Santana César Gerónimo & Jose Ortíz César Gerónimo & Pedro Meyer Mack Hayashi &
Castillo, Neyfy Catuy, Pedro Cerda, Christian Cerda, Junior Chalas, Yordin	OF C RHP	6-3 6-1 6-1 5-11	209 150 210 170	R/R R/R R/R R/R	3/2/01 2/3/06 12/27/02 6/15/00 2/22/04	Higuey, D.R. Colón, Panama Bronx, N.Y. Tenares, D.R. La Romana, D.R.		NDFA (7/2/17) NDFA (1/15/23) Trade-TB (7/30/22) NDFA (1/13/20) NDFA (1/15/23) NDFA (7/2/19)	Kristians Pereira César Gerónimo & Luis Baez César Gerónimo & Jose Luis Santos Daniel Santana César Gerónimo & Jose Ottíz César Gerónimo & Pedro Meyer
Castillo, Neyfy Catuy, Pedro Cerda, Christian Cerda, Junior Chalas, Yordin Chen, Sheng-Ping	OF CRHP RHP	6-3 6-1 5-11 6-3 5-9	209 150 210 170 175 169	R/R R/R R/R R/R L/R	3/2/01 2/3/06 12/27/02 6/15/00 2/22/04 10/27/00	Higuey, D.R. Colón, Panama Bronx, N.Y. Tenares, D.R. La Romana, D.R. New Taipei, Taiwan	-	NDFA (7/2/17) NDFA (1/15/23) Trade-TB (7/30/22) NDFA (1/13/20) NDFA (1/15/23) NDFA (7/2/19)	Kristians Pereira César Gerónimo & Luis Baez César Gerónimo & Jose Luis Santos Daniel Santana César Gerónimo & Jose Ortíz César Gerónimo & Pedro Meyer Mack Hayashi & Craig Shipley
Castillo, Neyfy Catuy, Pedro Cerda, Christian Cerda, Junior Chalas, Yordin Chen, Sheng-Ping Cintron, Jancarlos Ciprian, Alberto Clayton, Logan	INF OF C RHP INF INF INF	6-3 6-1 5-11 6-3 5-9 5-8	209 150 210 170 175 169 170 160 188	R/R R/R R/R R/R R/R L/R R/R R/R	3/2/01 2/3/06 12/27/02 6/15/00 2/22/04 10/27/00 12/1/94	Higuey, D.R. Colón, Panama Bronx, N.Y. Tenares, D.R. La Romana, D.R. New Taipei, Taiwan Bayamon, P.R.	-	NDFA (7/2/17) NDFA (1/15/23) Trade-TB (7/30/22) NDFA (1/13/20) NDFA (1/15/23) NDFA (7/2/19) 2017 Draft, 24th Rd.	Kristians Pereira César Gerónimo & Luis Baez César Gerónimo & Jose Luis Santos Daniel Santana César Gerónimo & Jose Ortíz César Gerónimo & Pedro Meyer Mack Hayashi & Craig Shipley
Castillo, Neyfy Catuy, Pedro Cerda, Christian Cerda, Junior Chalas, Yordin Chen, Sheng-Ping Cintron, Jancarlos Ciprian, Alberto	INF OF C RHP INF INF INF	6-3 6-1 5-11 6-3 5-9 5-8 5-11 6-5 5-8	209 150 210 170 175 169 170 160 188 145	R/R	3/2/01 2/3/06 12/27/02 6/15/00 2/22/04 10/27/00 12/1/94 11/5/02	Higuey, D.R. Colón, Panama Bronx, N.Y. Tenares, D.R. La Romana, D.R. New Taipei, Taiwan Bayamon, P.R. Hato Mayor, D.R.	- - Nova Southeastern University -	NDFA (7/2/17) NDFA (1/15/23) Trade-TB (7/30/22) NDFA (1/13/20) NDFA (1/15/23) NDFA (7/2/19) 2017 Draft, 24th Rd. Trade-MIL (7/28/21)	Kristians Pereira César Gerónimo & Luis Baez César Gerónimo & Jose Luis Santos Daniel Santana César Gerónimo & Jose Ortíz César Gerónimo & Pedro Meyer Mack Hayashi & Craig Shipley Eric Cruz
Castillo, Neyfy Catuy, Pedro Cerda, Christian Cerda, Junior Chalas, Yordin Chen, Sheng-Ping Cintron, Jancarlos Ciprian, Alberto Clayton, Logan	INF OF C RHP INF INF INF	6-3 6-1 5-11 6-3 5-9 5-8 5-11 6-5 5-8	209 150 210 170 175 169 170 160 188	R/R R/R R/R R/R R/R L/R R/R R/R	3/2/01 2/3/06 12/27/02 6/15/00 2/22/04 10/27/00 12/1/94 11/5/02 5/2/00	Higuey, D.R. Colón, Panama Bronx, N.Y. Tenares, D.R. La Romana, D.R. New Taipei, Taiwan Bayamon, P.R. Hato Mayor, D.R. Daytona Beach, Fla.	- - Nova Southeastern University -	NDFA (7/2/17) NDFA (1/15/23) Trade-TB (7/30/22) NDFA (1/13/20) NDFA (1/15/23) NDFA (7/2/19) 2017 Draft, 24th Rd. Trade-MIL (7/28/21) 2022 Draft, 17th Rd.	Kristians Pereira César Gerónimo & Luis Baue César Gerónimo & Jose Luis Santos Daniel Santana César Gerónimo & Jose Ortiz César Gerónimo & Pedro Meyer Mack Hayashi & Craig Shipley Eric Cruz Mike Meyers César Gerónimo &

	NAME	POS	нт	WT	B/T	BORN	BIRTHPLACE	SCHOOL	ACQUIRED	SIGNED BY
	Conticello, Gavin	INF	6-4	195	L/R	6/11/03	Coconut Creek, Fla.	Stoneman Douglas HS (FL)	2021 Draft, 8th Rd.	Eric Cruz
IVES	Corcoran, Billy Corniel, Juan	RHP	6-7 6-1	212 165	R/R S/R	8/21/99 10/2/02	Chester, Pa. Santiago de los Caballeros, D.F	Pittsburgh R	2018 Draft, 36th Rd. NDFA (7/2/19)	Rick Matsko César Gerónimo &
EXECUTIVES	Crenshaw, Wyatt	INF	6-0	180	L/R	4/21/00	St. Petersburg, Fla.	Colorado Christian University Arizona State	2023 Draft, 19th Rd.	Omar Rogers Mark Ross
	Crisantes, Demetrio	INF	6-0	178	R/R	9/5/04	Tucson, Ariz.	Nogales (AZ) HS	2022 Draft, 7th Rd.	Mark Ross
	Dalesandro, Nick	C	6-2	185	R/R	10/3/96	Joliet, III.	Purdue University	2018 Draft, 10th Rd.	Jeremy Kehrt
	Day, Joshua	INF	6-3	200	R/R	3/25/00	Natchez, Miss.	Missouri	2022 Draft, 15th Rd.	Nate Birtwell
	De Aza, Luis	RHP	6-4	190	R/R		San Pedro de Macoris, D.R.	-	NDFA (4/22/23)	Pedro Meyer
	De Jesus, Eskoly	0F	6-2	185	L/L	9/7/03	Santo Domingo, D.R.	-	NDFA (1/29/21)	César Gerónimo &
										Ronald Rivas
S	De La Cruz, Abdias	INF	6-3	175	R/R	11/3/04	La Romana, D.R.	-	NDFA (1/15/22)	César Gerónimo,
ORGANIZATION	De La Cruz, Lewin	INF	6-0	180	S/R	8/7/03	Santo Domingo Este, D.R.	-	NDFA (8/7/19)	ogers & Pedro Meyer César Gerónimo &
ORGA	De Leon, Adrian	C	5-7	180	R/R	2/9/04	Azua, D.R.	-	NDFA (1/29/21)	Omar Rogers César Gerónimo &
	De Los Santos, Greud	lic RHP	6-4	175	R/R	11/22/05	Villa Mella, D.R.		NDFA (1/15/23)	Pedro Meyer César Gerónimo &
										Ronald Rivas
	Diaz, Francis	RHP	6-2	180	K/K	12/26/04	Bonao, D.R.	•	NDFA (9/29/22)	César Gerónimo & Ronald Rivas
	Diaz, Yilber	RHP	6-0	190	R/R	8/19/00	Palenque, D.R. Miranda, Ven.	-	NDFA (2/5/21)	César Gerónimo &
齿	Diaz, Hilbei	ппг	0-0	170	n/ n	0/15/00	miraliua, veli.		NDFA (2/3/21)	Ronald Salazar
COACHES & STAFF	Digon, Jairon	RHP	6-0	165	R/R	11/7/05	Havana, Cuba	-	NDFA (3/13/23)	César Gerónimo &
ES						- / /				Omar Rogers
ACHI	Dominguez, Eric	LHP	6-3	180	L/L	1/12/03	Santo Domingo, D.R. Palenque, D.R.	•	NDFA (3/29/22)	César Gerónimo & Ronald Rivas
8	Durke, Hayden	RHP	6-2	205	R/R	5/1/02	Abbeville, La.	Rice	2023 Draft, 13th Rd.	Mike Meyers
	Elbis, Joe	RHP	6-1	155	R/R	9/24/02	Caracas, Ven.	•	NDFA (7/12/19)	César Gerónimo,
									Francisco Carta	ya & Tony Caballero
	Elias, Berny	RHP	6-3	185	R/R	4/3/05	Santo Domingo, D.R.	-	NDFA (3/20/23)	César Gerónimo & Peter Wardell
	Encarnacion, Andy	OF	6-1	160	R/R	1/18/05	San Pedro de Macorís, D.R.	-	NDFA (1/15/22)	César Gerónimo &
RS	Encarnacion, Lorenzo	o RHP	5-11	175	R/R	11/9/01	Barahona, D.R.	-	NDFA (1/15/21)	Ronald Rivas César Gerónimo &
PLAYERS	Escobar, Jesus	RHP	6-0	150	R/R	2/28/06	Guarenas, Ven.	-	NDFA (1/15/23)	Ronald Rivas César Gerónimo &
	Fell, Mervin	RHP	6-1	215	R/R	2/22/03	La Romana, D.R.	-	NDFA (12/14/22)	Gregory Blanco César Gerónimo &
										Pedro Meyer
	Feltner, Jackson	INF	6-3	225	R/R	9/19/01	Ashland, Ky.	Morehead State	2023 Draft, 8th Rd.	Jeremy Kehrt
	Fernandez, Jose	INF	6-3	165	R/R	9/22/03	Sucre, Ven.	•	NDFA (2/5/21)	César Gerónimo,
S	File, Dylan	RHP	6-0	202	D/D	6/4/1996	Lake Havasu, Ariz.	Utah Tech	MiLB FA (2/8/24)	ya & Gregory Blanco Jeff Scholzen
8	Fisher, Hugh	LHP	6-5	210	R/L	2/11/99	Cordova, Tenn.	Vanderbilt	2021 Draft, 10th Rd.	Kerry Jenkins
문	Fitzgibbons, Jake	LHP		175	L/L	3/21/02	Glen Ridge, N.J.	Tennessee	2023 Draft, 14th Rd.	Stephen Baker
× ×	Franco, Junior	OF	5-9	180	L/L	9/13/02	Peravia, D.R.	-	NDFA (7/2/19)	César Gerónimo &
2		•				,,,,,,,				Rafael Mateo
TEAM HISTORY & RECORDS	Frias, Frederic	RHP	6-3	180	R/R	6/24/04	Santo Domingo, D.R.		NDFA (8/19/22)	César Gerónimo &
Σ										Pablo Arias
TE/	Fuerte, Abel	RHP	6-2	175	R/R	1/1/04	Cotui, D.R.	-	NDFA (11/16/22)	César Gerónimo & Ronald Rivas
	Gallardo, Leo	C	6-0	185	L/R	11/2/05	Cabimas, Ven.	-	NDFA (1/15/23)	César Gerónimo &
							Palenque, D.R.			is Gonzalez Arteaga
ONS	Garcia, Jan Pierre	RHP	6-1	165	R/R	4/22/03	Las Terrenas, D.R. Palenque, D.R.	-	NDFA (11/24/22)	César Gerónimo & Ronald Rivas
BASEBALL OPERATIONS	Garcia, Juan	INF	5-10	165	S/R	5/28/03	Isla de Margarita, Ven.	-	NDFA (7/2/19)	César Gerónimo &
₽.	Cinatina Canana	LIID		200	1.//	7/2/01	FainGald Obia	Chaulatta	2022 Deeft 1145 Dd	Gregory Blanco
ALI	Giesting, Spencer	LHP	6-4	200	L/L R/R	7/2/01	Fairfield, Ohio	Charlotte -	2022 Draft, 11th Rd.	George Swain
ASEB	Gil, Miguel	RHP	6-1	160		5/12/01	Guarico, Ven.	-	NDFA (9/8/18)	César Gerónimo & Tony Caballero
	Gonzalez, Dauwin	OF	6-1	170	R/R	2/19/06	Puerto Plata, D.R.	-	NDFA (2/25/23)	César Gerónimo & David Felida
	Gonzalez, Joangel	RHP	6-4	210	R/R	7/1/04	Barcelona, Ven.	-	NDFA (6/9/23)	César Gerónimo & Ronald Salazar
	Graham, Kevin	OF	6-1	195	L/R	8/12/99	O'Fallon, Mo.	Mississippi	2022 Draft, 14th Rd.	Stephen Baker
	Grammes, Conor	RHP	6-1	200	R/R	7/13/97		Xavier University	2019 Draft, 5th Rd.	Jeremy Kehrt
	Grice, Caden	LHP	6-6	255	L/L	6/15/02	Greer, S.C.	Clemson	2023 Draft, Comp. B	George Swain
MEDIA	Groen, Gunnar	RHP	6-6	220	R/R	7/1/97	London, U.K.	Pepperdine	NDFA (6/15/22)	-
ME	Groover, Gino	INF	6-3	215	R/R	4/16/02	East Point, Ga.	North Carolina State	2023 Draft, 2nd Rd.	George Swain
	Guanchez, Alfredo	INF	6-0	150		10/17/05	Guatire, Ven.	-	NDFA (4/18/23)	César Gerónimo &
	Guzman, Alvin	OF	6-1	166	R/R	10/20/01	San Pedro de Macorís, D.R		NDFA (7/2/18)	Gregory Blanco César Gerónimo &
	Hamanda- A1	DITE		150	D/P	F/4 4 /0F	Dawi D.D		NDFA (7/6/22) 61 6	Luis Baez
160	Hernandez, Axel	RHP	6-2	150	R/R	5/14/05	Bani, D.R.	-	NDFA (7/6/22) César Ge	eronimo & Jose Ortíz

BASEBALL OPERATIONS

NAME POS ΗT WT **BORN BIRTHPLACE SCHOOL ACQUIRED** SIGNED BY B/T RHP Hill, Jamison 6-2 185 R/R 3/28/99 San Diego, Calif. Fresno (CA) State NDFA (7/22/21) Andrew Allen LHP 210 Memphis, Tenn. 2023 Draft, 4th Rd. Hitt, Grayson 6-3 R/L 12/11/01 Alabama Stephen Baker Hurley, Jack 0F 6-1 185 L/R 3/13/02 State College, Pa. Virginia Tech 2023 Draft, 3rd Rd. Rick Matsko RHP 6-3 185 R/R 8/20/02 El Tigre, Ven. NDFA (9/10/18) César Gerónimo & Isea, Edgar **Gregory Blanco** Jimenez, Cesar RHP 6-1 170 R/R 7/18/05 Maracay, Ven. NDFA (1/15/22) César Gerónimo & Luis Gonzalez Arteaga Jimenez, Onias NDFA (5/18/22) RHP 6-1 170 R/R 5/23/04 Santo Domingo, DR. César Gerónimo & **Ronald Rivas** Johnson, Brett 0F 5-11 190 L/R 1/6/00 Joliet, III. Southern Illinois-Edwardsville 2022 Draft, 10th Rd. **Nate Birtwell** Jones, Druw OF 6-4 180 R/R 11/28/03 Atlanta, Ga. Wesleyan, Peachtree Corners 2022 Draft, 1st Rd. **Hudson Belinsky** INF 6-2 L/R 5/15/04 Willemstad, Curacao Josepha, Jakey 135 NDFA (1/15/21) **Craig Shipley & Bradley Stuart** Knowlton, Sam RHP 6-8 255 R/R 6/15/00 Birmingham, Ala. South Alabama 2023 Draft, 12th Rd. Stephen Baker INF 140 10/24/05 Bani, DR. NDFA (4/11/23) Lara, Jorge 5-7 S/R Larrondo, Denny RHP 6-0 173 R/R 5/31/02 Villa Clara, Cuba Rule 5 Draft (12/7/22) Larsen, Dillon LHP 6-5 230 7/9/98 Ellensburg, Wash. Central Washington NDFA (5/7/22) R/L Liebano, Alexis RHP 175 R/R 3/8/03 César Gerónimo & 6-1 Caracas, Ven. NDFA (7/27/22) **Gregory Blanco** Linares, Jose R/R 12/12/01 Bonao, D.R. NDFA (6/22/22) RHP 6-0 170 César Gerónimo & Jose Ortíz Humble, Texas Linskey, Matthew RHP 6-7 235 R/R 4/19/02 Rice University 2023 Draft, 16th Rd. Lin, Lyle C 6-1 206 R/R 6/26/97 Taipei, Taiwan Arizona State University 2019 Draft, 14th Rd. Mark Ross Lira, Moises RHP 6-1 160 R/R 10/18/04 San Carlos, Ven. NDFA (1/15/22) César Gerónimo & Francisco Cartaya Logan, Gavin c 5-10 190 L/R 1/14/00 Medicine Hat, AB, Canada Oregon State 2022 Draft, 9th Rd. 0F 175 3/12/02 NDFA (3/30/23) Lopez, Cristian 6-2 R/R Havana, Cuba César Gerónimo, Lozoya, Cristhofer RHP 6-1 175 R/R 2/9/05 Torreon, Mex. NDFA (9/21/22) Rav Padilla & Luis Pena Luis, Jansel INF 6-0 170 S/R 3/6/05 San Pedro de Macorís, D.R. NDFA (1/15/22) César Gerónimo & Pedro Meyer Stephen Baker Mabrey, Will LHP 180 9/23/00 Cookeville, Tenn. Tennessee 2022 Draft, 6th Rd. 6-0 I/IMago, Yan 6-0 160 R/R 11/17/03 Puerto Plata, D.R. NDFA (2/1/21) César Gerónimo & Pedro Meyer Marte, Modeifi 6-1 NDFA (3/11/22) INF 200 R/R 7/31/02 Santo Domingo, D.R. César Gerónimo & Omar Rogers Martin, David C 6-1 200 L/R 10/28/00 Chino Hills, Calif. California Baptist 2022 Draft, 16th Rd. **Garry Templeton** 9/19/05 Martínez, Luis C 6-1 190 L/R Barcelona, Ven. NDFA (1/16/23) César Gerónimo & Ronald Salazar Matthews, John RHP 6-1 190 R/R 1/21/98 Punxsutawney, Pa. Kent State Rule 5 Draft (12/6/23) Mendez, Teofilo INF 5-11 170 R/R 10/8/01 Bani, D.R. NDFA (7/2/18) César Gerónimo & Rafael Mateo Meza, Carlos LHP 6-1 155 L/L 2/10/01 Charallave, Ven. NDFA (3/23/18) César Gerónimo & Kristians Pereira R/R 1/4/03 Bani, D.R. NDFA (12/10/22) César Gerónimo & Minyety, Jorge INF 6-1 170 Pablo Arias Monegro, Cristian RHP 170 R/R 4/11/05 Villa Tapia, D.R. NDFA (5/2/22) César Gerónimo & 6-3 **David Felida** Montilla, Emailin IHP 6-3 250 L/L 10/2/95 Neiba, D.R. NDFA (3/20/23) Morel, Osvaldo RHP 6-3 195 R/R 6/17/01 Mao, D.R. NDFA (6/5/18) César Gerónimo & Jose Ortíz Morillo, Alfred RHP 6-3 190 R/R 11/14/01 Santo Domingo, D.R. NDFA (12/14/21) César Gerónimo & **Ronald Rivas** Mova, Omar 5-10 165 S/R 3/6/05 San Pedro de Macorís, D.R. NDFA (1/16/22) César Gerónimo & C Francisco Cartaya Nin, Yerald INF 6-0 170 L/R 8/18/05 Santo Domingo Centro, D.R. -NDFA (1/15/22) César Gerónimo & **Ronald Rivas** Norris, Liam LHP 6-4 248 8/13/01 Chapel Hill, N.C. Green Hope (NC) HS 2020 Draft, 3rd Rd. George Swain Ortiz, Angel 0F 6-0 180 L/L 10/3/02 Constanza, D.R. NDFA (7/2/19) César Gerónimo & Diego Bordas Otano, Peniel RHP 6-4 190 R/R 10/7/00 Peravia, D.R. NDFA (7/16/21) César Gerónimo & Pedro Meyer 175 Otero, Amauri LHP 6-1 I/I2/19/05 Puebla, Mex. NDFA (4/1/22) César Gerónimo & Luis Pena Paredes, Wilkin LHP 6-2 180 L/L 9/19/03 San Gregorio de Nigua, D.R. NDFA (1/15/23) César Gerónimo & Pedro Meyer Parra, Nixon RHP 6-2 170 R/R 1/7/04 Zulia, Ven. NDFA (2/5/21) César Gerónimo & Dídimo Bracho Patino, Wilderd OF 6-1 175 R/R 7/18/01 Puerto Ordaz, Ven. NDFA (10/2/17) César Gerónimo & Kristians Pereira Pena, Jefferson INF 5-9 150 R/R 1/13/04 Distrito Capital, Ven. NDFA (2/5/21) César Gerónimo, Francisco Cartaya & Gregory Blanco Pena, Manuel INF 12/5/03 NDFA (1/22/21) 6-1 170 L/R Santo Domingo, D.R. César Gerónimo **Omar Rogers & Ronald Rivas** Peralta, Hamlet RHP 6-7 210 R/R 7/26/02 Santo Domingo, D.R. NDFA (7/21/22) César Gerónimo & **David Felida** RHP Percival, Cole 6-5 220 R/R 2/26/99 Riverside, Calif. **UC Riverside** MiLB FA (3/11/24)

	NAME	POS	HT	WT	B/T	BORN	BIRTHPLACE	SCH00L	ACQUIRED	SIGNED BY
	Perez, Adonys	LHP	6-3	185		10/10/03	La Romana, D.R.		NDFA (7/30/22)	César Gerónimo &
	i cicz, nuoliys	L	0.5	105	L/ L	10/10/03	La nomana, p.n.		NDIA (7/30/22)	Pedro Meyer
/ES	Pérez, Enyervert	INF	5-11	180	R/R	10/20/05	Maturín, Venezuela		NDFA (1/16/23)	César Gerónimo &
EXECUTIVES	,,				,	. 0, 20, 05	matani, renezati		(.,,,	Ronald Salazar
ᇳ	Pérez, Miguel	OF	6-0	155	R/R	6/1/06	Barquisimeto, Venezuela		NDFA (1/15/23)	César Gerónimo &
ă	. c. c.,gc.	•.	• •		,	0, 1, 00	241 4 11311111107 7 1 1 1 1 2 1 1 1 1			Alejandro Nunez
	Pimentel, Yoscar	RHP	6-2	160	R/R	11/3/01	Santo Domingo Este, D.R.		NDFA (8/7/18)	César Gerónimo &
			-		,	, ., .	Junio Jonningo 2010, Juni		(6,7,7.0)	Omar Rogers
	Pinales, Darlin	RHP	6-4	240	R/R	8/28/02	Santo Domingo, D.R.		Rule 5 Draft (12/6/23)	-
	Pintar, Andrew	INF	6-2	195	R/R	3/23/01	Provo, Utah	BYU	2022 Draft, 5th, Rd.	Mark Ross
	Polanco, Ronny		5-11	180	R/R	8/23/03	Santo Domingo Norte, D.R.		NDFA (8/23/19)	César Gerónimo &
	,					-,,	,			Omar Rogers
_	Polanco, Sarlin	RHP	6-1	190	R/R	2/23/02	Luperon, D.R.	-	NDFA (5/29/19)	César Gerónimo &
ORGANIZATION						-,,				Jose Ortíz
IZA.	Ramirez, Gregori	RHP	6-3	170	R/R	9/12/04	San Pedro de Macoris, D.R.	.=	NDFA (6/6/22)	César Gerónimo &
A	, ,					-,,	,		(4, 4, 4, 4, 4, 4, 4, 4, 4, 4, 4, 4, 4, 4	Pedro Meyer
286	Ramirez, Santiago	RHP	6-2	190	R/R	8/30/04	Williamson, Tex.		NDFA (12/15/21)	César Gerónimo &
	,, .					-,,	,			Omar Rogers
	Rashi, Taylor	RHP	6-4	22	R/R	1/15/96	Torrance, Calif.	UC Irvine	Rule 5 Draft (12/7/22)	Brad Cameron
	Ray, Dylan	RHP	6-3	205	R/R	5/9/01	Huntsville, Ala.	Alabama	2022 Draft, 4th Rd.	Stephen Baker
	Rey, Carlos	LHP	6-3	200	L/L	5/19/02	Hialeah, Fla.	Nova Southeastern	2023 Draft, 17th Rd.	Eric Cruz
	Reyes, Eleomar	RHP	6-2	170	R/R	11/3/05	Puerto La Cruz, Venezuela		NDFA (1/16/23)	César Gerónimo &
	neyes, Eleoniai		0 2	170	11/11	11/3/03	r uerto Lu cruz, venezueia		NDIA (1/10/23)	Ronald Salazar
齿	Reynoso, Erick	RHP	6-4	185	R/R	11/21/02	Santo Domingo, D.R.		NDFA (10/22/22)	César Gerónimo &
STA	ncylloso, Erick		0 7	103	11/11	11/21/02	Junto Dominigo, D.it.		HDIA (10/22/22)	Ronald Rivas
~ŏ	Rice, Jake	LHP	6-1	220	L/L	7/19/97	Birmingham, Ala.	Kennesaw State	2021 Draft, 9th Rd.	Hudson Belinsky
ES	Rincon, Hansel	RHP	6-1	160	R/R	8/23/02	San Pedro de Macorís, D.R.		NDFA (9/25/19)	César Gerónimo &
COACHES & STAFF	Miliculi, Halisei	NIII	0-1	100	n/ n	0/23/02	Jan reuro de Macoris, D.n.	•	NDFA (3/23/13)	Omar Rogers
20	Rios, Alejandro	(5-11	150	R/R	3/30/05	Valencia, Ven.		NDFA (1/15/22)	César Gerónimo &
	nios, Alejaliulo		2-11	130	n/ n	3/30/03	valelicia, vell.	•	NDFA (1/13/22)	Francisco Cartaya
	Roberts, Cole	INF	5-10	170	R/R	10/9/00	Encinitas, Calif.	Loyola Marymount	MiLB FA (7/17/23)	Jeremiah Luster
	Rodriguez, Brayan	RHP	6-3	175	R/R	3/6/05	Santiago, D.R.	Loyola Maryilloulit	NDFA (5/28/22)	César Gerónimo &
	noullyuez, blayali	КПГ	0-3	1/3	n/ n	3/0/03	Januayu, D.n.	-	NDFA (3/20/22)	Jose Ortíz
	Dadriana limana Adri	INIE	6.0	170	D/D	10/21/02	Cuavama DD		NDEA (7/22/22)	Pedro Hernandez
	Rodriguez Jimenez, Adria		6-0 5-10	170 150	L/R	10/21/03	Guayama, P.R.	-	NDFA (7/23/22)	César Gerónimo &
	Rojas, Anderdson	INF	5-10	150	L/K	3/8/04	Dajabon, D.R.	•	NDFA (1/5/21)	Jose Ortíz
SS.	D W. L	1110		140	1.0	0/20/06	C D.D.		NDFA (4 (4 F /22)	
PLAYERS	Rosario, Kelvin	LHP	6-2	140	L/L	8/28/06	Sosua, D.R.	•	NDFA (1/15/23)	César Gerónimo &
చ	Dollar Alicate	DIID		100	D/D	0/0/03	C		NDFA (4 (4 F /22)	Pedro Meyer
	Rubio, Alexis	RHP	5-9	190	R/R	8/9/02	San Fernando de Apure, Ven.		NDFA (1/15/23)	César Gerónimo &
	D	DIID		200	D/D	c /s 2 /00	W	D. II D d'.d	2022 D (r. 4011 D.I.	Alejandro Nunez
	Russell, Zane	RHP	6-3 6-1	200 155	R/R L/L	6/12/00 3/7/02	Kingwood, Texas	Dallas Baptist	2023 Draft, 10th Rd.	JR Salinas César Gerónimo &
	Sanabria, Danyer	UF	0-1	133	L/L	3/1/02	Maracay, Ven.	•	NDFA (7/21/18)	Kristians Pereira
	Sánchez, Junior	RHP	5-10	175	R/R	9/16/05	Santo Domingo, D.R.	-	NDFA (1/15/23)	César Gerónimo &
TEAM HISTORY & RECORDS	Januiez, Junioi	NIII	3-10	1/3	n/ n	3/10/03	Santo Donningo, D.N.	•	NDFA (1/13/23)	Ronald Rivas
8	Sanchez, Vince	RHP	6-1	160	R/R	8/25/04	San Pedro de Macorís, D.R.		NDFA (10/4/21)	César Gerónimo &
2	Janchez, vince	ппг	0-1	100	n/ n	0/23/04	Jan reuro de Macoris, D.n.	-	NDFA (10/4/21)	Pedro Meyer
ૐ	Santa, Gemil	-	5-11	160	D/D	11/26/02	Azua D.P.		NDFA (11/26/21)	César Gerónimo &
8	Janta, denni	•	J-11	100	II/ II	11/20/02	Azua, v.n.		NDIA (11/20/21)	Ronald Rivas
IST	Santana, Ruben	INF	6-0	190	R/R	2/16/05	El Seibo, D.R.		NDFA (1/15/22)	César Gerónimo,
Ξ	Jantana, Ruben	IIVI	0-0	150	II/ II	2/10/03	Li Jeibo, D.N.			gers & Pedro Meyer
Α	Santana, Sandro	LHP	5-10	150	L/L	3/7/05	Barahona, D.R.		NDFA (1/25/23)	César Gerónimo &
_	Juntana, Junaro	L	3 10	150	L/ L	3/1/03	Daranona, D.M.		NDIA (1/25/25)	Ronald Rivas
	Santos, Rael	RHP	6-3	165	R/R	3/29/01	San Francisco de Macorís, D.R	-	NDFA (1/4/18)	César Gerónimo &
	Suntos, naci		0.5	.05	.,	3/23/01	Sull Hullesto ac macons, sin	•	110111 (17-17-10)	Jose Ortíz
"	Saul, Eli	RHP	6-5	220	L/R	8/16/01	Vancouver, Canada	Sacramento (CA) State	2022 Draft - 13th Rd.	Andrew Allen
ä	Savino, Nate	LHP	6-3	210	L/L	1/24/02	Sterling, Va.	Virginia	2022 Draft - 3rd Rd.	Rick Matsko
BASEBALL OPERATIONS	Serda, Dawel	RHP	6-3	165		10/13/04	Mao, D.R.	-	NDFA (9/1/22)	César Gerónimo &
띘	Jeiua, Dawei	NIII	0-3	103	n/ n	10/13/04	Mau, D.n.	•	NDFA (3/ 1/22)	Jose Ortíz
8	Short, Avery	LHP	6-1	205	R/L	3/14/01	Indianapolis, Ind.	Southport (Ind.) HS	2019 Draft, 12th Rd.	Jeremy Kehrt
ALI	Sierra, Diomede	LHP	6-2	170	L/L	9/11/01		Southport (ma.) 115		
毁	Sierra, Dioilleue	LIT	0-2	1/0	L/L	9/11/01	Santo Domingo, D.R.	-	NDFA (7/2/18)	César Gerónimo & Rafael Mateo
BAS	Sim, Kevin	INF	6-2	205	R/R	2/7/02	Daegu, Republic of Korea	Can Diogo	2023 Draft, 5th Rd.	Garry Templeton
	Sims, Landon	RHP	6-1	223	R/R	1/3/01	Lawrenceville, Ga.	Mississippi State	2022 Draft - Comp A	Stephen Baker
	Smith, Caswell	RHP	6-3	210	R/R	1/26/01	Canton, Ga.	College of Charleston	NDFA (8/13/22)	George Swain
	Soler, Yassel	INF	5-11	185	R/R	1/26/06	Santo Domingo Oeste, D.R.	-	NDFA (1/15/23)	César Gerónimo,
	Cora Listher	Dno	<i>c</i> 4	200	D/D	0/6/01	La Voga, D.D.			rdell & David Felida
	Sosa, Listher	RHP	6-4	208	R/R	9/6/01	La Vega, D.R.	Flow 0 Acadamy: (F1)	Trade-PIT (3/31/22)	Victor Santana
< −	Steinmetz, Jacob	RHP	6-5	220	R/R	7/19/03	Queens, N.Y.	Elev8 Academy (FL)	2021 Draft, 3rd Rd.	Jason Gallagher
MEDIA	Stumpo, Mitchell	RHP	6-2	210	R/R	6/17/96	Raleigh, N.C.	Guilford College	NDFA (7/2/19)	Kash Beauchamp
Σ	Surun, Ezequiel	INF	6-0	150	R/R	7/7/04	Puerto Plata, D.R.	-	NDFA (1/22/21)	César Gerónimo &
	Control to 1	Dire		46-	D /P	40/20/25	Controller & DC	C.H CCd H :	2024 P 6 424 P.	Johan Maya
	Swales, Josh	RHP	6-2	195		10/28/01	Santa Clarita, Calif.	College of Southern Nevada	2021 Draft, 13th Rd.	Mark Ross
1	Tawa, Tim	INF	6-0	196	R/R	4/7/99	West Linn, Ore.	Stanford	2021 Draft, 11th Rd.	Andrew Allen
	Telfer, Shane	LHP	6-1	205	R/L	7/17/01	San Diego, Calif.	Pepperdine	NDFA (7/17/23)	-
	rener, snane	Liii	٠.	_05	-	.,,				

PLAYERS

Kristians Pereira 23) César Gerónimo, Peter Wardell & Ronald Rivas

NDFA (1/15/23)

NAME	POS	HT	WT	B/T	BORN	BIRTHPLACE	SCH00L	ACQUIRED	SIGNED BY
Torin, Cristofer	INF	5-10	155	R/R	5/26/05	Acarigua, Ven.	-	NDFA (1/15/22)	César Gerónimo &
									Francisco Cartaya
Troy, Tommy	INF	5-11	180	R/R	1/17/02	San Jose, Calif.	Stanford	2023 Draft, 1st Rd.	Andrew Allen
Urbina, Jose	C	5-11	195	R/R	5/14/06	Maracay, Ven.	-	NDFA (1/15/23)	César Gerónimo &
									Gregory Blanco
Valdez, Jesus	INF	6-0	175	R/R	12/29/97	Bani, D.R.	-	MiLB FA (10/21/22)	-
Valdez, Vitico	RHP	6-4	175	R/R	11/6/03	Las Matas de Farfan, D.R.	•	NDFA (7/10/21)	César Gerónimo &
									Ronald Rivas
Vasquez, Armando	LHP	5-11	160	L/L	5/4/01	Hato Mayor del Rey, D.R.	-	NDFA (1/27/22)	César Gerónimo &
									Pedro Meyer
Vásquez, Daury	RHP	6-2	170	R/R	4/17/06	San Cristobal, D.R.	-	NDFA (1/15/23)	César Gerónimo &
									Pablo Arias
Vecerka, Boris	RHP	6-3	205	R/R	8/22/03	Brno, Czech Republic	-	NDFA (12/13/22)	Peter Wardell &
									Jon Lukens
Veloz, Juan	RHP	6-0	155	R/R	10/21/04	Azua, D.R.	-	NDFA (3/2/22)	César Gerónimo &
									David Felida
Virahonda, Carlos	C	5-11	180	R/R	12/13/05	Caucagua, Ven.	-	NDFA (1/15/23)	César Gerónimo &
									Ronald Salazar
Walters, Jean	INF	5-11	155	S/R	8/13/01	Matanzas, Cuba	-	NDFA (2/29/20)	César Gerónimo &
									Johan Maya
Weber, Andy	INF	6-1	190	L/R	7/25/97	Aurora, Ohio	University of Virginia	Rule 5 Draft (12/6/23)	-
Wendell, Wyatt	RHP	6-5	220	R/R	2/11/00	Denver, Colo.	Purdue	NDFA (7/23/22)	Jeremy Kehrt
Yan, Ricardo	RHP	6-4	180	R/R	11/14/02	Santo Domingo, D.R.	-	NDFA (1/22/21)	César Gerónimo &
									Ronald Rivas
Zabala, Bernardo	C	5-11	190	R/R	8/24/03	Santo Domingo, D.R.	•	NDFA (7/27/22)	César Gerónimo &
									Pedro Meyer
Zapata, Deyer	LHP	6-0	150	L/L	12/4/03	Aragua, Ven.	•	NDFA (2/5/21)	César Gerónimo &

L/L

6-4 195

Zapata, Gian

9/13/05

Boca Chica, D.R.







GREG SCHULTE RADIO BOOTH DEDICATION | SEPTEMBER 29, 2023

Greg Schulte, who retired following the 2023 season, joined the Arizona Diamondbacks organization in the 1998 inaugural season and served as the D-backs' Radio Play-by-Play Announcer for 26 seasons. On September 29, 2023, Schulte was surprised by a seemingly impromptu gathering of media and front office staff upon his arrival. D-backs President, CEO & General Partner Derrick Hall greeted Schulte, his wife Nancy, son Scott and daughter Stephanie, and other family members who'd gathered to honor a D-backs legend. As Schulte walked down the familiar Chase Field hallway, he walked past photos lining the walls celebrating his career, and that the radio broadcast booth he'd spent so much time in over the last 26 seasons, now bears his name. The Arizona Diamondbacks dedicated and renamed the booth the "Greg Schulte Radio Booth."

"We could not think of a better way to celebrate a career like Greg's and the impact he has had on the Arizona Diamondbacks organization," said Hall. "Greg's voice is synonymous with D-backs baseball and generations of D-backs fans have experienced the game through listening to his calls on the radio. Now, his legacy will live on right here at Chase Field as the next generation of broadcasters make calls from the Greg Schulte Radio Booth."

Some of Schulte's career calls and highlights include:

- Nearly 4,000 regular-season and postseason games on radio and TV during his 26 seasons.
- Luis Gonzalez's walk-off, ninth-inning single to win Game 7 of 2001 World Series over the New York Yankees.
- Randy Johnson's historic achievements, including his perfect game on May 18, 2004 @ Braves, his 20-strikeout game, his 3,000th and 4,000th strikeout games and more.
- Four no-hitters, two for his team and two by opposing pitchers: D-backs' Edwin Jackson on June 25, 2010 @ Rays and Tyler Gilbert on August 14, 2021 vs. Padres; Cardinals' Jose Jimenez on June 25, 1999 @ D-backs; and Marlins' Anibal Sanchez on Sept. 6, 2006 vs. D-backs.
- His 3,000th D-backs game on April 19, 2017.
- In recognition of his 2,000th D-backs' broadcast, the organization honored Schulte by distributing a bobblehead in his likeness (first 15,000 fans) on July 10, 2010 vs. Marlins.
- His unique homerun call of "deep drive...warning track...wall...you can touch 'em all" is synonymous with D-backs radio broadcasts.
- From 1998-99, Schulte and Bob Brenly partnered for 3 innings nightly on television and his nickname "the Gub'nuh" was bestowed upon him by Brenly and Thom Brennaman.
- Part of the Phoenix broadcast scene since 1979.





GARAGIOLA

JOE GARAGIOLA SR. (1926-2016) 2014 BUCK O'NEIL LIFETIME ACHIEVEMENT AWARD





HALL OF FAME

2014 BUCK O'NEIL AWARD

- ♦ Joe Garagiola Sr. was recognized with the 2014 Buck O'Neil Lifetime Achievement Award by the National Baseball Hall of Fame at the annual awards presentation on July 26 in Cooperstown, N.Y.
- Is the third recipient: O'Neil in 2008 and Roland Hemond, D-backs Special Assistant to the President & CEO, in 2011.
- The award, established in 2007, is given to "honor an individual whose character, integrity and dignity is comparable to the late O'Neil."
- Among Garagiola's contributions to baseball, founded The Baseball Assistance Team (B.A.T.) and the National Spit Tobacco Education Program.

PLAYING CAREER

from 1974-76.

 Played 9 Major League seasons with the St. Louis Cardinals (1946-51), Pittsburgh Pirates (1951-53), Chicago Cubs (1953-54) and New York Giants (1954).

Carson" and hosted numerous game shows in the late 1960s and 1970s, including "He Said, She Said," "Joe Garagiola's

Memory Game," "Sale of the Century," "To Tell the Truth"

and "Strike It Rich"...also hosted the "Baseball World of Joe

Garagiola" and the Westminster Kennel Club Dog Show.

Called New York Yankees games with Red

Barber from 1965-67 and alternated play-

by-play duties with Curt Gowdy on NBC

Also was a panelist on NBC's "Today" from

1967-73 and 1990-92, occasionally guesthosted the "Tonight Show Starring Johnny

- The left-handed hitting catcher hit .257 with 42 home runs and 255 RBI in 676 games...signed with his hometown Cardinals at age 16 and made his Major League debut at age 20 in 1946.
- ♦ Was 6-for-19 in 5 games in the 1946 World Series, including a 4-for-5, 3-RBI performance in Game 4 vs. Red Sox.

HALL OF FAME BROADCAST CAREER

- ♦ Enshrined in Cooperstown as the Ford C. Frick Award recipient in 1991...was also inducted into the Arizona Broadcasters Association's Hall of Fame in October 2010 and received the Bud Selig Award for lifetime achievement in the game of baseball from the Professional Baseball Scouts Foundation in January 2011.
- Announced his retirement in 2013 after a 58-year career in broadcasting, including the last 15 seasons with the D-backs.
- In recognition for his countless achievements and enduring influence on baseball, broadcasting and community service, the D-backs renamed the broadcast wing of the press box at Chase Field in Garagiola's honor on Sept. 20, 2009...the broadcasting section of the press box now includes a 50-foot photo timeline of Garagiola's career and the home broadcast booth is called the "Joe Garagiola Broadcast Booth."
- ♦ Called Cardinals radio broadcasts on KMOX with Harry Caray and Jack Buck from 1955-62.
- ♦ In 1961, started his nearly 30-year association with NBC and teamed with Bob Wolff, By Saam and George Kell on national baseball broadcast for the network during the 1960s...teamed with analyst Tony Kubek on NBC from 1976-82 before shifting to color commentary when Vin Scully joined the network in 1983...Garagiola and Scully were NBC's No. 1 baseball broadcast team from 1983-88, calling each Saturday's "Game of the Week," three All-Star Games, three National League Championship Series and three World Series.

PERSONAL

- ♦ Passed away on March 23, 2016 in Scottsdale, Ariz.
- Survived by his wife Audrey.
- Son, Joe Jr., was the D-backs' General Manager from 1995-2005 and is currently a Special Assitant to the President & CEO for the club...his other son, Steve, is a reporter and anchor for WDIV-TV in Detroit...daughter, Gina, has worked as a reporter for KTVK-TV in Phoenix.
- Authored several baseball books, including "Just Play Ball," with the forward written by friend Yogi Berra.
- ♦ As part of the "Diamonds Back" Field Building Program, Joe Garagiola Field was dedicated on May 11, 2012, in Flagstaff at Joel Montalvo Park.
- ♦ Honored as the Jim Eisenreich Foundation 1998 Children's MVP Award recipient...honored in 2001 by the Arizona Chamber of Commerce for his work in the community, including his efforts on behalf of the St. Peter's Indian Mission in the Gila River Indian Community.





TOP: The D-backs paid tribute to the late Joe Garagiola Sr. during a pre-game ceremony on May 16, 2016 that included the his family and friends, including Joe Torre and Lindsay Berra, daughter of Yogi.

BOTTOM: Garagiola at the "Joe Garagiola Broadcast Wing & Booth" dedication at Chase Field in 2009.



TEAM HISTORY & RECORDS

MEDIA

COMMUNICATIONS DEPARTMENT



JACI BROWN
Senior Vice President,
Content &
Communications
602.462.6746
jbrown@dbacks.com



CASEY WILCOX Vice President, Communications 602.741.4810 cwilcox@dbacks.com



SHANE PHILIPPS Manager, Player & Media Relations 951.265.9034 sphilipps@dbacks.com



ALEX ARPIZA
Team Interpreter/
Coordinator, Player &
Media Relations
310.804.3972
aarpiza@dbacks.com



KATHLEEN RITTER
Coordinator, Player &
Media Relations
928.451.4433
kritter@dbacks.com



KYLE PAYNE Senior Manager, Social Media & Content kpayne@dbacks.com



STEPHEN ONTIVEROS Coordinator, Social Media sontiveros@dbacks.com



STEPHANIE SPEZIALETTI Manager, Social Media - Corporate & Community sspezialetti@dbacks.com



KELSEY GRANT Team Photographer kgrant@dbacks.com

COMMUNICATIONS RESOURCES

CREDENTIALS: credentials.mlb.com

DAILY SCHEDULE:

@DbacksComm and via Email

DEPARTMENT EMAIL:

communications@dbacks.com

GAMEDAY MATERIALS:

dbackspressbox.com

COMMUNICATIONS BRANDING & STANDARDS

OFFICIAL NAME: Arizona Diamondbacks

ALTERNATIVE NAME: D-backs (capital "D", lower case "backs" with a hyphen)

OTHER TEAM TITLES: Chase Field, Arizona Diamondbacks Events & Entertainment, Arizona Diamondbacks Foundation, "Diamonds Back" Field Building Program, Salt River Fields at Talking Stick

TEAM COLORS:

Sedona Red, Teal, Black, Off-White









PLAYERS

BROADCAST RIGHTSHOLDERS







TELEVISION BROADCAST



STEVE BERTHIAUME Television Play-By-Play



BOB BRENLY Television Analyst



LUIS GONZALEZ Television Analyst



JODY JACKSON Pre- & Postgame Host, In-Game Reporter



TODD WALSH Pre- & Postgame Host, In-Game Reporter



MARK GRACE Pre- & Postgame Analyst



BRANDON WEBB Pre- & Postgame Analyst



CHRIS GARAGIOLA Radio Play-By-Play



Radio Analyst



TOM CANDIOTTI STEVE ZINSMEISTER Radio Pre- & Postgame, Play-By-Play



LEO GILMARTIN Radio Producer & Engineer



JOSH COLLMENTER TUFFY GOSEWISCH Radio Color Commentator



Radio Color Commentator



OSCAR SORIA Spanish Radio Play-By-Play



RODRIGO LÓPEZ **Spanish Radio Analyst**



Spanish Radio Analyst

1	60	

	BROADCASTING RADIO AFFILIATES										
	ARIZONA			NEW MEXICO							
CITY	STATION	ON DIAL	CITY	STATION	ON DIAL						
Phoenix (Flagship)	KMVP/KTAR	98.7 FM / 620 AM	Alamogordo	KRSY	1230 AM						
Flagstaff	KNVA	600 AM / 104.7 FM									
Globe	KIKO	1340 AM		SPANISH RADIO							
Holbrook	KZUA	92.1 FM	CITY	STATION	ON DIAL						
Kingman	KZKE	95.1 FM	Phoenix (Flagship)	KQMR	100.3 FM						
Lake Havasu City	KNTR	980 AM	Guaymas, Mexico	XHPMAS	100.5 FM						
Prescott Valley	KQNA	1130 AM / 99.9 FM	Hermosillo, Mexico	XHCSCH	104.7 FM						
	KDDL	94.3 FM	Nogales, Mexico	XHXW	90.3 FM						
Safford	KATO	1230 AM	Obregon, Mexico	XHCCCJ	91.7 FM						
Sedona	KAZM	780 AM	Navojoa, Mexico	XHCCCJ	91.7 FM						
Seligman	KZKE	103.3 FM									
Show Low / Pinetop	KNKI	106.7 FM									
Springerville	KRVZ	1400 AM									
Tucson	KFFN	1490 AM / 104.9 FM									
Winslow	KINO	1230 AM									

BBWAA ARIZONA CHAPTER

CHAPTER OFFICERS - CHAIRMAN: Bob Nightengale, USA Today SECRETARY/TREASURER: Jack Magruder, At-Large

LIFETIME MEMBERS: Ed Petruska, Ed Almada

ACTIVE MEMBERS - ARIZONA REPUBLIC: Mark Faller, Nick Piecoro, Theo Mackie ASSOCIATED PRESS: John Marshall, MLB.COM: Steve Gilbert, Jesse Sanchez, David Venn **USA TODAY:** Bob Nightengale

AT-LARGE: Jack Magruder, Zach Buchanan, Mark Gonzales FANGRAPHS: Meg Rowley

GoPHNX.com: Jesse Friedman Sportico: Barry Bloom KOA: Sang Lee



	CHASE FIE	ELD PREGAN	NE SCHEDU	LE	
	12:40 PM	1:10 PM	5:10 PM	6:40 PM	7:10 PM
VISITORS EARLY	BP –	_	12:00-12:45	1:30-2:15	2:00-2:45
D-BACKS EARLY	BP –	_	12:45-1:30	2:15-3:00	2:45-3:30
TEAM DEFENSE	_	_	1:30-2:00	3:00-3:30	3:30-4:00
D-BACKS BP	9:45-10:45	10:15-11:15	2:20-3:20	3:50-4:50	4:20-5:20
VISITORS BP	10:45-11:35	11:15-12:05	3:20-4:10	4:50-5:40	5:20-6:10
ANTHEM	12:27	12:57	4:57	6:27	6:57

MEDIA COVERAGE AND CREDENTIAL GUIDELINES

Pursuant to Major League Baseball policy and Arizona Diamondbacks media coverage and credential quidelines:

Credentials for the Arizona Diamondbacks Spring Training and Regular Season (does not apply to the Postseason) are issued at the discretion of the Arizona Diamondbacks Communications Department. Approved media outlets will be issued either Season Credentials or Single Game/Daily credentials based on the below guidelines.

Credentialed media members must adhere to Major League Baseball (MLB) terms and conditions (<u>MLB</u>. com/tac) and any violations are grounds for the revoking of a credential.

All requests for credentials must be submitted on MLB's online credential site: http://credentials.mlb.com. Priority is given to working media using the following factors, among others, to issue credentials accordingly:

- Credentials/coverage will be considered for working members of the media representing major media outlets, including Daily Major Metropolitan Newspapers, Local Affiliates of National TV Networks, FM/AM Local Radio Stations and Websites of National Outlets, in the business of news gathering.
- The dissemination of editorial content must be the primary purpose of the news outlet and the news outlet must demonstrate a record of sustained, original coverage of local sports and/or news.
- Credible media outlets are growing businesses with a strong following/readership/viewership and focused on news gathering and dissemination with credential holders on assignment providing original, active, and consistent coverage specific to the event.
- Past coverage and attendance at Spring Training and Regular Season games, media sessions, workouts, events, etc. for the past five (5) seasons will be taken into consideration for the granting of credentials.
- Media outlets should have gone "live" to the public prior to January 1, 2021, and the staff (writers, reporters, content creators) should have a strong professional history in the business of news gathering and dissemination.
- Media outlets should employ at least three (3) full-time salaried individuals who provide editorial oversight before an article can be posted. Full-time employees intending to provide event coverage may be considered for a credential.
- Independent bloggers or fan sites where anyone can submit articles for publication do not qualify for full season credentials.
- Media outlets should have at least one (1) designated beat writer or reporter with content attributed to the beat writer(s) or reporter(s).
- A requesting media agency should represent a collective, organizational editorial voice, not simply the offerings of a single individual.
- Media outlets should have a strong following/readership/viewership and exhibit consistent and substantial growth in legitimate, unique visitors per month over a rolling 12-month period.
- Credentials will not be issued to representatives whose outlet exists solely as a platform for distributing unoriginal content (press releases, aggregate news sites, etc.).
- Credentialed media outlets should have an active website and at least two (2) consistently active social media channels, preferably bearing the name of the outlet (and not the individual).
- Media who exclusively use social media platforms (Instagram, Twitter/X, Facebook, YouTube, TikTok, etc.) and do not have a website will not be credentialed without a media purpose.
- Freelance writers and photographers should have a specific assignment from an affiliated, established, major news-gathering outlet and the editor or director must make their request from an official outlet email address.
- Photographer credentials with full access will be given to individuals associated with a legitimate wire service or accompanied by an approved writer from the same media outlet. Any photos taken should be used for editorial purposes only. Commercial use of photos should be sourced through Getty Images or MLB directly.
- Interns will be allowed for Daily Major Metropolitan Newspapers, Local Affiliates of National TV Networks, FM/AM Local Stations and Websites of National Outlets on a case-by-case basis.
- Student credential requests must be submitted by a faculty advisor of an accredited college program and the advisor must host the student for the assignment. Student access is limited to press box access with case-by-case consideration given for the interview room and/or clubhouse access. Requests from collegiate media outlets will be considered on a case-by-case basis.

MEDIA CREDENTIAL PICK-UP & ENTRY

- ♦ Daily credential requests must be submitted at least 24 hours in advance by the affiliation editor/producer/director at credentials.mlb.com. E-mail requests will not be accepted.
- ◆ The only credentials permitted are those issued for the current season by Major League Baseball, D-backs Communications and BBWAA cards (including gold cards).
- ♦ Approved media will pick up their daily credential at the Chase Field Team Shop Gate adjacent to the D-backs'Ticket Office Window 1. Individuals must pick up their own credential with valid photo identification. Off-hour credential pick-up is available if previously arranged with D-backs Communications.
- Media may enter at the Chase Field Team Shop Gate, adjacent to the D-backs'Ticket Office Window 1, at least 3 hours before first pitch for day games and 4.5 hours before first pitch for night games.
- Media will not be allowed access to Chase Field without proper credentials and photo identification. Each media member must scan and display their credential upon entry to the ballpark at the media gate. Media will be subject to security screening upon entry.
- ♦ Under no circumstances are media credentials to be transferred from person to person. Violation of this policy may result in notification of the Major League office, dismissal of the media member from Chase Field and termination of the violator's media credential.
- Photographing and posting pictures of credentials on any social platform is strictly prohibited and may result in credential termination.

PHOTO CREDENTIALS

- ♦ Photographer credential requests must be submitted at least 24 hours in advance by the affiliation editor/producer/director at **credentials.mlb.com**.
- ♦ Credentials will not be issued to freelance photographers without assignment.
- Priority in photo areas will be granted to outlets on assignment/deadline.
- Field-level photo-well positions are at a premium and priority is given to daily publications and wire services.
- ♦ Still photography is prohibited in the clubhouse.
- ♦ All photographs are to be used for news-gathering purposes or officially licensed products only. Any other use of photographs taken will be considered a violation of existing trademark and copyright restrictions.

MEDIA PARKING

- Approved daily media will receive parking information and a pass for the Chase Field garage garage parking privileges must only be used when working D-backs games.
- Media may park in the Chase Field garage (only on the fourth floor and above), located on Fourth Street just south of the stadium. Individuals who do not park on the fourth floor or above will have their parking privileges revoked.
- ♦ Media are under an expectation to arrive early for garage parking...due to limited space, the parking garage may sell out and available parking is not guaranteed on a nightly basis.
- ♦ For special circumstances, please reach out to D-backs Player & Media Relations.

D-BACKS COMMUNICATIONS OFFICE

◆ The D-backs' Communications office at Chase Field is located directly across from the home club-house entrance.

AUTOGRAPH & MEMORABILIA POLICY

- ♦ Credentialed media are prohibited from requesting autographs/memorabilia and from touching or removing equipment/personal items from the clubhouse.
- Any violation of this may result in immediate revocation of the credential.

FIELD ACCESS

- ♦ Access to the field is available down the hallways outside of each clubhouse...please ask a D-backs Communications representative or clubhouse security attendant for directions.
- ♦ Media with field access will be allowed to conduct interviews during specified times prior to the game.
- The field must be cleared 50 minutes prior to the game.
- Media is not permitted in fair territory or outside the first and third base bases, for precautionary and safety reasons.

CLUBHOUSE ACCESS

- ◆ Located in the service level on the third base side and accessed via elevators across from section 117 (Service level)...walk out of elevator lobby, turn left and walk down to entrance...for visiting clubhouse, turn right out of elevator lobby.
- ♦ Credentials will list locations where access is permitted.
- ♦ Access is granted on a needs basis and media may not congregate inside.
- ♦ Home clubhouse will be closed following batting practice.
- ♦ No more than a 10-min. "cooling off" period is applied after games.
- ♦ Visiting clubs will determine respective clubhouse access and policies.

MEDIA DRESS

- Major League Baseball requests members of the media covering our games to dress in an appropriate and professional manner that reflects their respect for their colleagues, the teams and the players they are covering. Clubhouses, dugouts, press boxes, interview rooms and the playing field are working areas, and MLB expects members of the media to adhere to a business casual dress code (i.e. no flip flops, ripped jeans, t-shirts bearing offensive or disrespectful messages, clothing with MLB club logos, etc.).
- Major League Baseball will consider appropriate actions in those cases in which these guidelines are violated.

ROVING CAMERAS

- Television stations are prohibited from using a camera light in the seating area of the ballpark.
 Should a light come on, the credential will be revoked.
- Interviews are to be conducted on the concourse and not in the stands while the game is in progress.

LIVE TRANSMISSIONS

- ♦ Non-rightsholders are permitted to transmit live reports prior to and after every game.
- All television live shots must be done in designated areas outside the clubhouse due to space limitations or on the warning track area outside either dugout.
- ♦ Live television reports by non-rightsholders are prohibited while the rightsholder is on the air or the game is in progress.
- ♦ Due to limited space, TV cameras are not guaranteed locations on field level.
- ♦ Radio stations and assigned correspondents for out-of-town reports are allowed to give inning or half-inning score updates. At no time can they file reports once play is under way. Any violation of these policies may result in immediate revocation of credentials.
- ♦ Media outlets do not need D-backs' credentials to broadcast live from outside the ballpark gates but should have or display their own station identification.

PRESS BOX

- ♦ Located directly behind home plate and accessed via elevators across from section 117 (Press level)...print, radio, TV and other media is on the first base side...broadcast booths are behind the plate and toward the third base side.
- ♦ Seat assignments have been issued to specific media entities at each workstation in addition to being posted on a seating chart...if you are not listed, "Open" seats are also labeled. Press box seating is limited.
- Game materials (notes, press releases, lineups, statistics, etc.) will be made available on the back counter and the D-backs Online Press Box (<u>dbackspressbox.com</u>).
- ♦ Additional media workspace is offered in the back.
- Cheering and loud conversation are not permitted.
- Guests are not permitted in the press box.
- ♦ Club prohibits any person under the age of 18 from entering the press box level on game days.

MEDIA DINING

- ♦ Press dining room is located behind the press box.
- Credentialed media may purchase a meal for a nominal fee starting 2 hours prior to game time through the end of the second inning (no a la carte offerings).

PRESS BOX WIFI

◆ Media may use the "MLB-Press" network with password "Hom3Run!".

CELLULAR PHONES & MOBILE DEVICES

- ♦ Cell phone usage in the clubhouse is only permitted for recording video and audio during interviews. No still photography is allowed.
- Radio correspondents may only use a cellular phone for an interview in the dugout or designated location with advance permission from club. Any other interviews must be arranged by the D-backs Communications Department.
- Phone calls are not permitted inside the clubhouse at any time and may be taken outside in the hallway.

DRONE USAGE

- ♦ Any drone use in conjunction with the Arizona Diamondbacks, at Arizona Diamondbacks-affiliated events or at facilities, Chase Field and Salt River Fields at Talking Stick (on game days and otherwise), is subject to Major League Baseball rules and applicable laws.
- ♦ All drone use requests must be coordinated through D-backs Communications and must be made at least 15 days in advance, in accordance with MLB's policy.
- ♦ Drone operators must adhere to FAA rules, including providing a FAA Remote Pilot Certificate, FAA Registration and Certificate of Insurance.
- For detailed FAA information, please visit **faa.gov/uas**.

These guidelines are subject to change based on guidance from Major League Baseball. Media that fail to comply with the guidelines outlined above as well as MLB's media regulations risk having their credentials revoked.





ARIZONA DIAMONDBACKS 2024 SCHEDULE

MARC	н	A	PRI	L		
SUN	MON	TUE	WED	THU	FRI	SAT
				COL	COL	30 5:10 COL
COL	1 6:40 NYY	2 6:40 NYY	3 12:40 NYY	4	5 4:20 ATL	ATL
1 10:35 ATL	8 5.40 COL	5:40 COL	10 12:10 COL	11	STL 6:40	STL
STL	15 6:40 CHC	16 6:40 CHC	17 12:40 CHC	18 6:45 SF	19 7:15 SF	SF 1:05
SF 1:05	STL	STL	STL	25	SEA 6:40	SEA
28 1:10 SEA	LAD 6:40	30 6:40 LAD				

	JULY										
SUN	MON	TUE	WED	THU	FRI	SAT					
		2 7:10 LAD	3 7:10 LAD	LAD	5 6:40 SD	6 6:40 SD					
SD 1:10	8 6:40 ATL	9 6:40 ATL	10 6:40 ATL	11 6:40 ATL	12 6:40 TOR	13 7:10 TOR					
TOR	15	ALL-STAR GAME	17	18	19 11:20 CHC	20 4:15 CHC					
21 11:20 CHC	KC 5:10	KC 5:10	24 5:10 KC	25	PIT 6:40	PIT 5:10					
PIT	29 6:40 WSH	30 6:40 WSH	31 12:40 WSH								

			MAY			
SUN	MON	TUE	WED	THU	FRI	SAT
			6:40	2	6:40	5:10
			LAD		SU	SD
5 1:10	6	3:40	8 3:40	9 10:10	10 4:04	11 1:05
SD		CIN	CIN	CIN	BAL	BAL
<u>12</u> 10:35	13 6:40	14 6:40	15 12:40	16	17 6:40	18 5:10
BAL	CIN	CIN	CIN		DET	DET
19 1:10	20 7:10	<u>21</u> 7:10	<u>22</u> 7:10	23	24 6:40	25 7:10
DET	LAD	LAD	LAD		MIA	MIA
26 1:10	27	28 5:05	29 11:35	30 4:10	31 4:10	
MIA		TEX	TEX	NYM	NYM	

AUGUST										
SUN	MON	TUE	WED	THU	FRI	SAT				
				1	2 3:40 PIT	3 3.40 PIT				
4 10:35	5 3:40	6 3:40	7 10:10	8 6:40	9 6:40	10 5:10				
PIT	CLE	CLE	CLE	PHI	PHI	PHI				
11 1:10 PHI	COL	COL	14 12:40 COL	15	16 3:50 TB	17 1:10 TB				
18 10:40	19 3:40	20 3:40	21 3:40	22	23 4:10 D O C	24 1:10 D C C				
IR	MILA	MILA	MIA		R ₀ 7	R ₀ 2				
25 10:35	26	27 6:40	28 6:40	29 12:40	30 6:40	31 5:10				
BOS		NYM	NYM	NYM	LAD	LAD				

JUNE									
SUN	MON	TUE	WED	THU	FRI	SAT			
						1 1:10 NYM			
2 10:40	3 6:40		5 12:40	6 6:40	7 6:40	8 5:40			
NYM	SF	SF	SF	SD	SD	SD			
9 1:10	10	11 6:40	12 6:40	13 6:40	14 6:40	15 7:10			
SD		LAA	LAA	LAA	CWS	CWS			
16 1:10	17	18 6:45	19 1:05	20 10:05	21 3:40	22 1:05			
CWS		WSH	WSH	WSH	PHI	PHI			
23 10:35	24	25 6:40	26 6:40	27 12:40	28 6:40	29 1:10			
PHI		MIN	MIN	MIN	OAK	OAK			
30 1:10									
OAK									

SEPTEMBER					
SUN MON	TUE	WED	THU	FRI	SAT
1 1:10 2 1:10	3 6:45	4 6:45	5 12:45	6 5:10	7 6:10
LAD LAD	SF	SF	SF	HOU	HOU
8 11:10 9	10 6:40	11 12:40	12	13 6:40	14 5:10
HOU	TEX	TEX		MIL	MIL
15 1:10 16 5:40	17 5:40	18 12:10	19 4:40	20 5:10	21 4:10
MIL COL	COL	COL	MIL	MIL	MIL
22 11:10 23 6:40	24 6:40	25 6:40	26	27 6:40	28 5:10
MIL SF	SF	SF		SD	SD
29 12:10 30					
SD					